



Group 1 (highest statistic)




Group 2 (lowest statistic)

Group 1 (highest statistic)




Group 2 (lowest statistic)

Group 1 (highest statistic)



Group 2 (lowest statistic)

Group 1 (highest statistic)



Group 2 (lowest statistic)