

Installing Angular CLI using below command

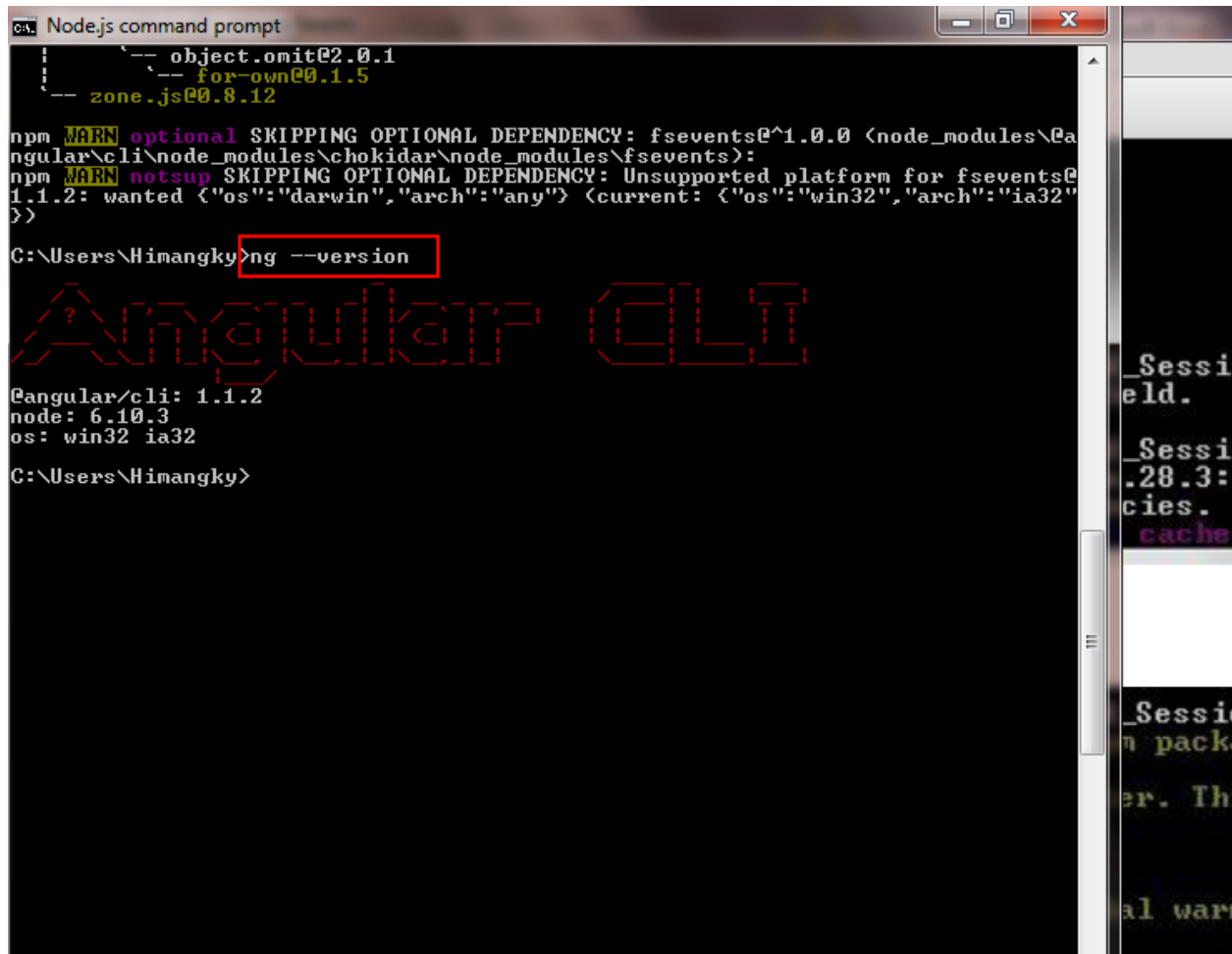
```
Node.js command prompt
Your environment has been set up for using Node.js 6.10.3 <ia32> and npm.

C:\Users\Himangky>node --version
v6.10.3

C:\Users\Himangky>npm --version
3.10.10

C:\Users\Himangky>npm install -g @angular/cli
C:\Users\Himangky\AppData\Roaming\npm> C:\Users\Himangky\AppData\Roaming\np
m\node_modules\@angular\cli\bin\ng
- lodash@4.16.6 node_modules\@angular\cli\node_modules\globule\node_modules\loda
sh
- jodid25519@1.0.2 node_modules\@angular\cli\node_modules\jodid25519
- rx@4.1.0 node_modules\@angular\cli\node_modules\rx
- lazy-cache@0.2.7 node_modules\@angular\cli\node_modules\shallow-clone\node_mod
ules\lazy-cache
C:\Users\Himangky\AppData\Roaming\npm
+-- @angular/cli@1.1.2
+-- @ngtools/webpack@1.4.1
+-- autoprefixer@6.7.7
+-- browserslist@1.7.7
+-- electron-to-chromium@1.3.14
+-- caniuse-db@1.0.30000686
+-- css-loader@0.28.4
+-- icss-utils@2.1.0
+-- postcss@6.0.2
+-- postcss-modules-extract-imports@1.1.0
+-- postcss@6.0.2
+-- postcss-modules-local-by-default@1.2.0
+-- postcss@6.0.2
+-- postcss-modules-scope@1.1.0
+-- postcss@6.0.2
+-- postcss-modules-values@1.3.0
+-- postcss@6.0.2
+-- cssnano@3.10.0
+-- postcss-svgo@2.1.6
+-- svgo@0.7.2
+-- coa@1.0.3
+-- csso@2.3.2
+-- clap@1.2.0
+-- extract-text-webpack-plugin@2.1.2
+-- schema-utils@0.3.0
+-- ajv@5.2.0
+-- fast-deep-equal@0.1.0
+-- isop-scheme-transverse@0.3.0
```

Checking angular CLI version



```
Node.js command prompt
-- object.omit@2.0.1
-- for-own@0.1.5
-- zone.js@0.8.12

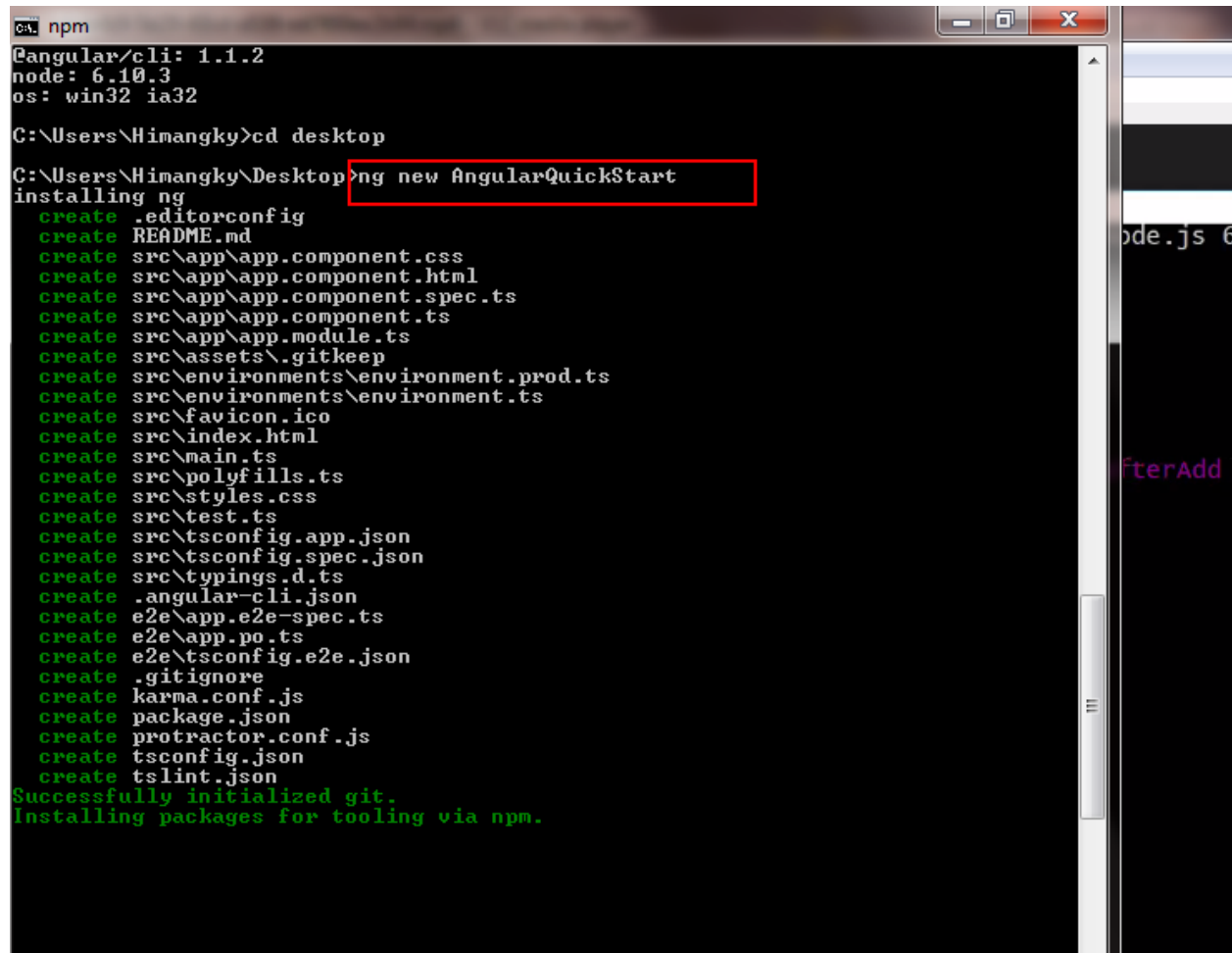
npm WARN optional SKIPPING OPTIONAL DEPENDENCY: fsevents@1.0.0 (node_modules\Ba
ngular\cli\node_modules\chokidar\node_modules\fsevents):
npm WARN notsup SKIPPING OPTIONAL DEPENDENCY: Unsupported platform for fsevents@
1.1.2: wanted {"os":"darwin","arch":"any"} (current: {"os":"win32","arch":"ia32"}
>)

C:\Users\Himangky>ng --version

Angular CLI
@angular/cli: 1.1.2
node: 6.10.3
os: win32 ia32

C:\Users\Himangky>
```

Creating new project using Angular CLI



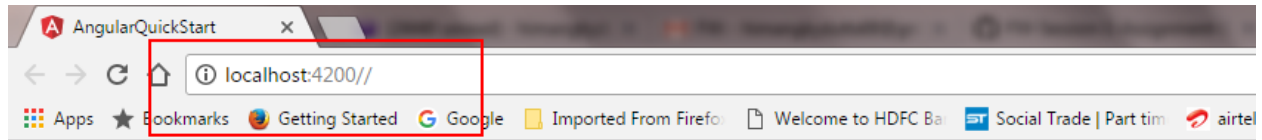
```
npm
@angular/cli: 1.1.2
node: 6.10.3
os: win32 ia32

C:\Users\Himangky>cd desktop

C:\Users\Himangky\Desktop>ng new AngularQuickStart
installing ng
  create .editorconfig
  create README.md
  create src\app\app.component.css
  create src\app\app.component.html
  create src\app\app.component.spec.ts
  create src\app\app.component.ts
  create src\app\app.module.ts
  create src\assets\.gitkeep
  create src\environments\environment.prod.ts
  create src\environments\environment.ts
  create src\favicon.ico
  create src\index.html
  create src\main.ts
  create src\polyfills.ts
  create src\styles.css
  create src\test.ts
  create src\tscconfig.app.json
  create src\tscconfig.spec.json
  create src\typings.d.ts
  create .angular-cli.json
  create e2e\app.e2e-spec.ts
  create e2e\app.po.ts
  create e2e\tscconfig.e2e.json
  create .gitignore
  create karma.conf.js
  create package.json
  create protractor.conf.js
  create tsconfig.json
  create tslint.json
Successfully initialized git.
Installing packages for tooling via npm.
```

Now running the project using command as `ng serve -o`

Output to navigate <http://localhost:4200/>



Welcome to app!!



Here are some links to help you start:

- [Tour of Heroes](#)