

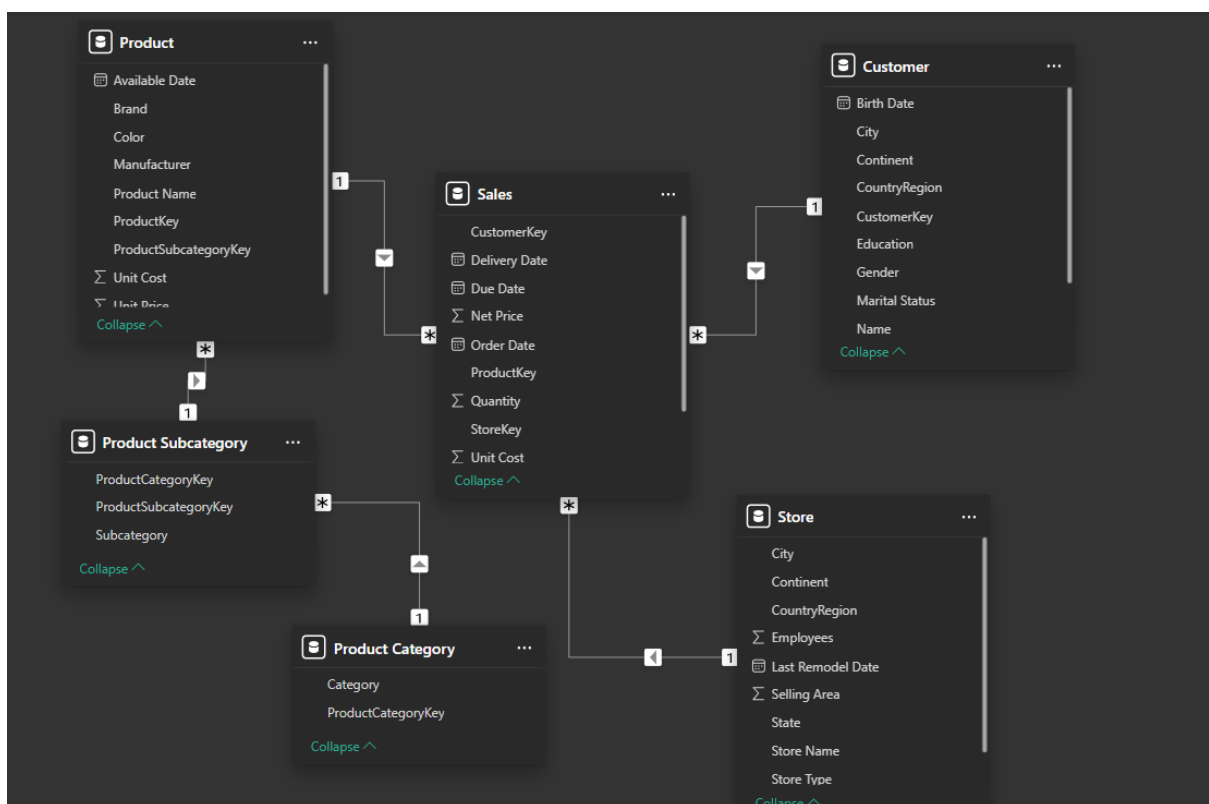
MLSA Internship Report of Project Work

Summer Internship Program on

Data Analytics

Sample data: Provided by MLSA

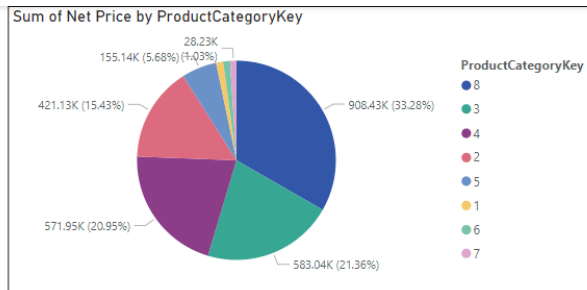
Star Schema for Data Set for better understanding



Difficulty Level	Module	Project	Description	Skills
Easy	Get started building with Power BI	Simple Power BI Report	Creating a basic report in Power BI using sample data.	Power BI, Data visualization

Easy Project: Simple Power BI Report

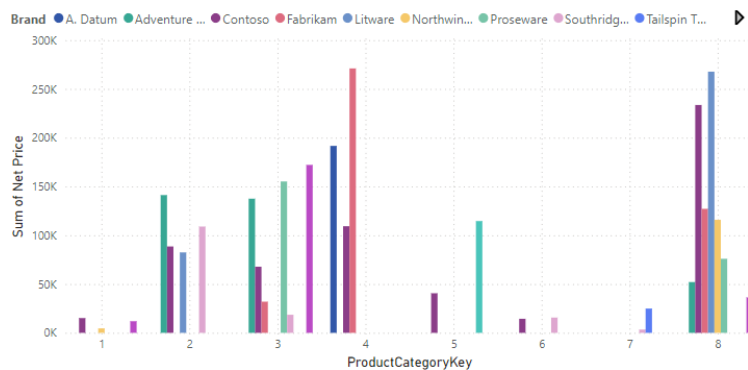
Sales Overview Report



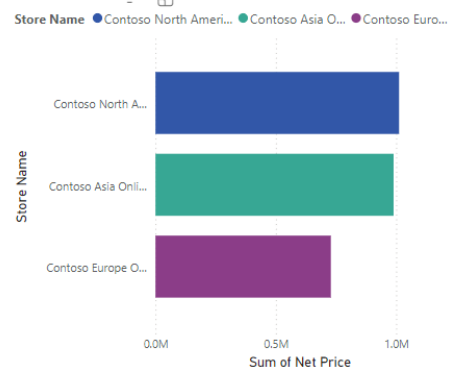
2.73M
Sum of Net Price

12.54K
Count of CustomerKey

Sum of Net Price by ProductCategoryKey and Brand



Sum of Net Price by Store Name and Store Name

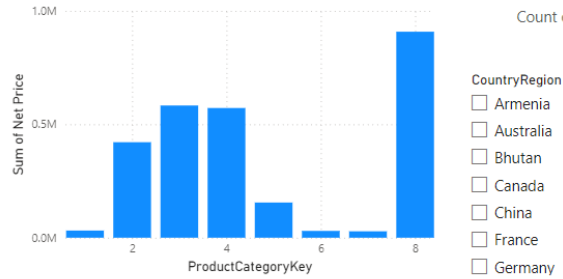


Difficulty Level	Module	Project	Description	Skills
Intermediate	Design Power BI reports	Interactive Power BI Report	Designing an interactive report in Power BI with multiple visuals.	Power BI, Data visualization

Intermediate Project: Interactive Power BI Report

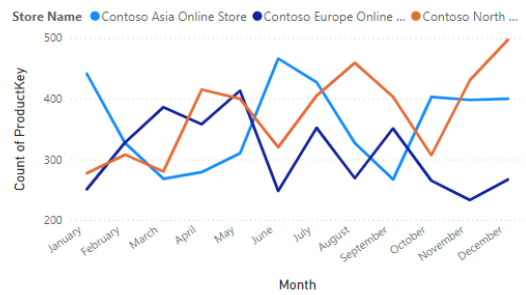
Product Sales Analysis

Sum of Net Price by ProductCategoryKey

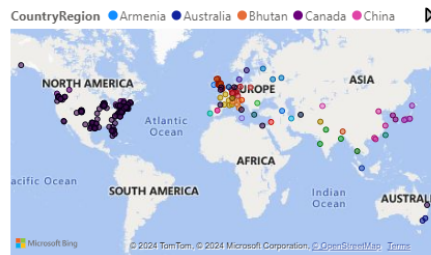


12.54K
Count of Sales

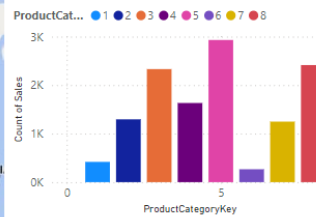
Count of ProductKey by Month and Store Name



City and CountryRegion



Count of Sales by ProductCategoryKey and ProductCategoryKey

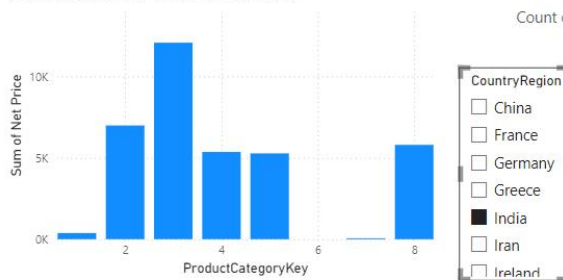


Customer Insights

CustomerKey	199	306	307	Total
6			100.99	100.99
10			89.00	89.00
11			89.00	89.00
47			56.00	56.00
48			56.00	56.00
49			56.00	56.00
51			56.00	56.00
77			7.19	7.19
78			7.19	7.19
83		16.14		16.14
84		16.14		16.14
93			7.19	7.19
Total	10,11,871.80	7,28,537.04	9,89,150.77	27,29,559.61

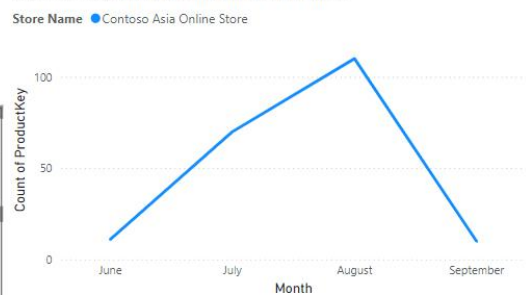
Product Sales Analysis

Sum of Net Price by ProductCategoryKey



201
Count of Sales

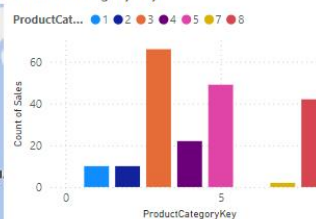
Count of ProductKey by Month and Store Name



City and CountryRegion



Count of Sales by ProductCategoryKey and ProductCategoryKey

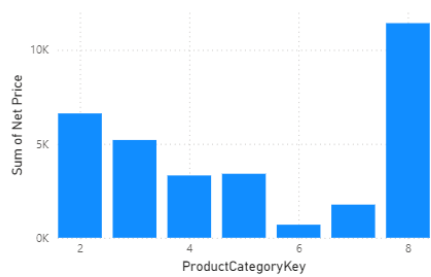


Customer Insights

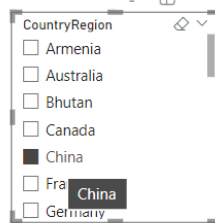
CustomerKey	307	Total
19128	15,704.05	15,704.05
19131	8,442.26	8,442.26
19133	11,742.99	11,742.99
Total	35,889.30	35,889.30

Product Sales Analysis

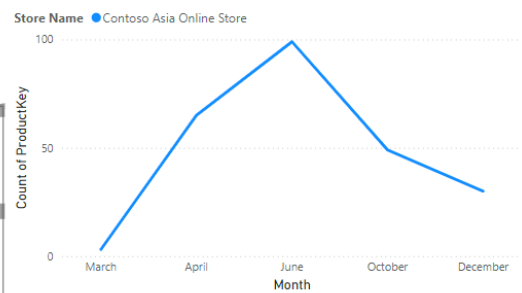
Sum of Net Price by ProductCategoryKey



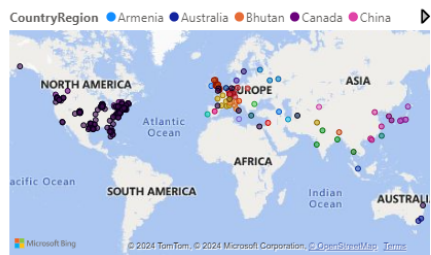
246
Count of Sales



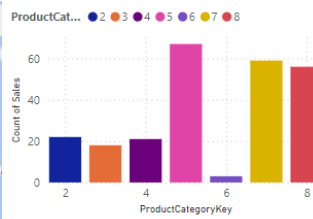
Count of ProductKey by Month and Store Name



City and CountryRegion



Count of Sales by ProductCategoryKey and ProductCategoryKey



Customer Insights

CustomerKey	307	Total
19120	14,868.64	14,868.64
19125	2,965.33	2,965.33
19126	7,264.80	7,264.80
19137	6,907.99	6,907.99
19143	426.40	426.40
Total	32,433.16	32,433.16