



Overall



Vehicle Type



Revenue



Ratings

Date

01-04-2024



30-04-2024



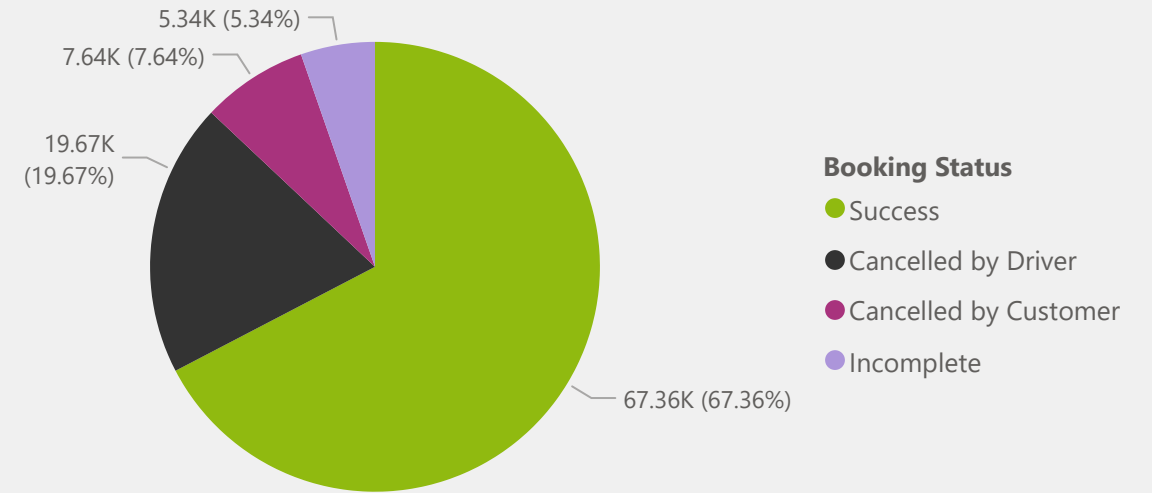
Total Bookings

100000

Total Booking Value

32M

Booking Status Breakdown



Ride Volume Over Time





Overall



Vehicle Type



Revenue








Ratings

01-04-2024



30-04-2024



Vehicle Type	Success Booking Value	Avg. Distance Travelled	Total Distance Travelled
 Prime Sedan	4.55M	12.97	124K
 Prime SUV	4.69M	13.12	129K
 Prime Plus	4.73M	13.02	127K
 Mini	4.61M	12.96	124K
 Auto	4.52M	12.92	122K
 Bike	4.59M	13.07	125K
 E-Bike	4.61M	13.02	125K



Overall



Vehicle Type

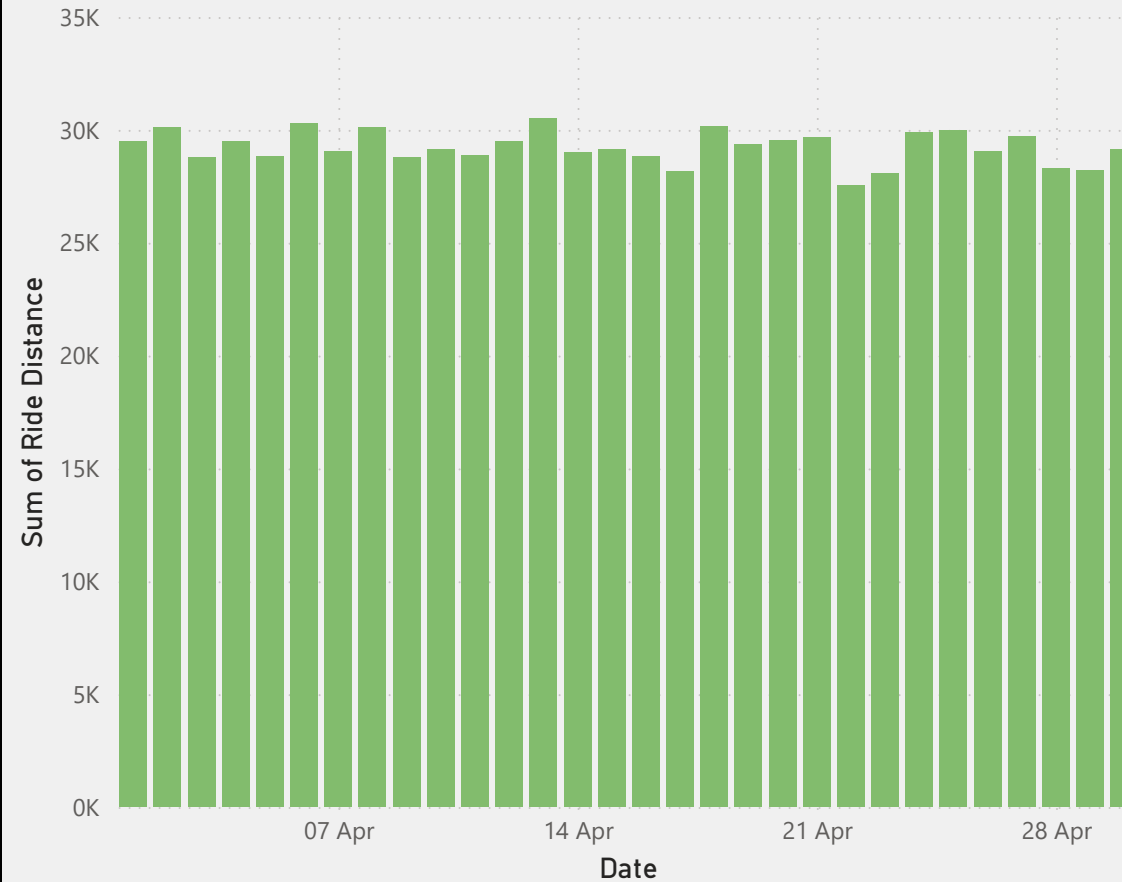


Revenue



Ratings

Sum of Ride Distance by Date



Date

01-04-2024

30-04-2024

Top 5 Customers

Customer ID	Sum of Booking Value
CUST144738	2946
CUST226435	3078
CUST234947	2789
CUST786876	2925
CUST898630	2849
Total	17376



Overall



Vehicle Type



Revenue







Ratings

Driver Ratings

 Prime Sedan	 Prime SUV	 Prime Plus	 Mini	 Auto	 Bike	 E-Bike
4.25	4.25	4.25	4.25	4.26	4.24	4.25

Customer Ratings

 Prime Sedan	 Prime SUV	 Prime Plus	 Mini	 Auto	 Bike	 E-Bike
4.01	3.99	4.00	3.99	3.99	4.00	4.00