

Indian Agriculture Analysis



Major Crop Analysis

State Analysis

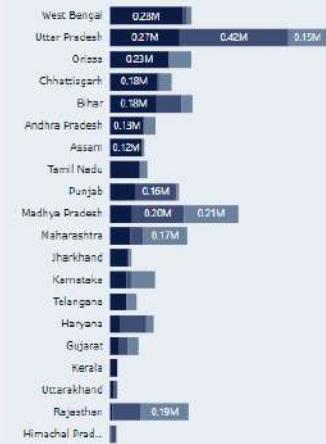
Major Crops Area
4.54M

Major Crops Production
7.25M

Major Crops Yield
75.59M

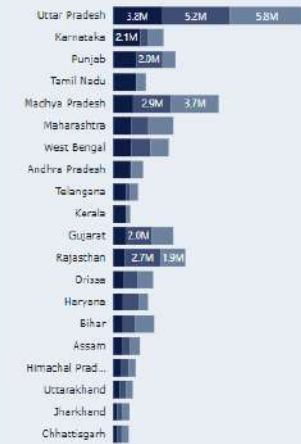
Area of Rice, Wheat and Pulses by State

● Rice ● Wheat ● Pulses

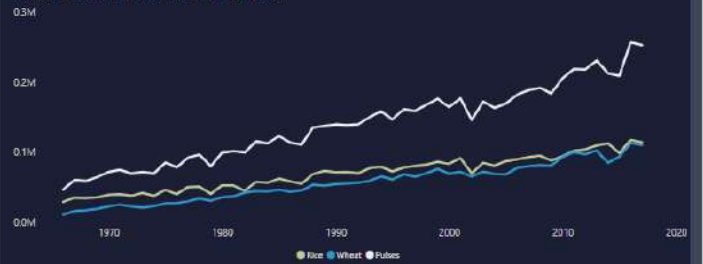


Rice, Wheat, Pulses Yields across Indian states

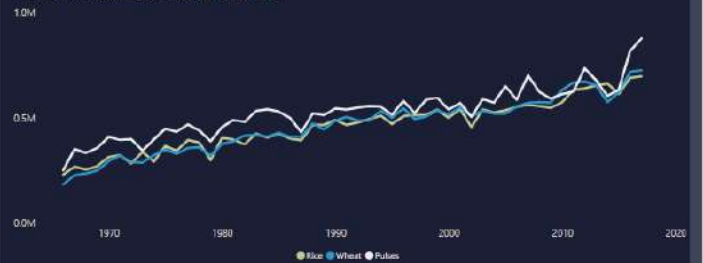
● Rice ● Wheat ● Pulses



Trend of Rice, Wheat, Pulses Production



Trend of Rice, Wheat, Pulses Production



Indian Agriculture Analysis



Major Crop Analysis

State Analysis

District

All

State

All

Year

All

Major Crops Area
4.54M

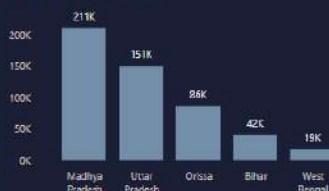
Major Crops Production
7.25M

Major Crops Yield
75.59M

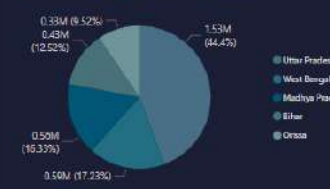
Top 5 states by crop area



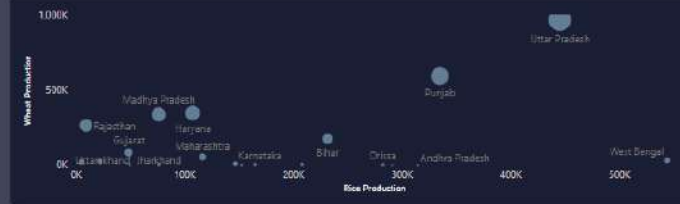
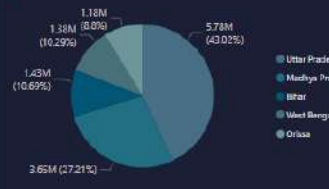
Top 5 states by pulses area



Top 5 states by production distribution



Top 5 states by pulse yield distribution



State	Rice	Wheat	Pulses	Maize	Rabi Sorghum	Kharif Sorghum	Cotton	Groundnut
Andhra Pradesh	315.19K	0.06K	20.60K	25.24K	11.39K	6.20K	6.44K	57.04K
Assam	165.21K	3.85K	2.89K	1.00K	0.00K	0.00K	0.01K	0.00K
Bihar	231.76K	176.25K	22.31K	67.14K	0.00K	0.13K	0.03K	0.04K
Chhattisgarh	208.21K	4.44K	20.80K	7.00K	0.03K	0.46K	0.00K	1.52K
Gujarat	48.71K	85.54K	23.94K	24.56K	4.33K	11.37K	31.36K	98.32K
Haryana	107.66K	348.43K	20.13K	3.63K	0.00K	1.73K	9.85K	0.25K
Himachal Pradesh	5.43K	22.12K	7.06K	28.08K	-0.04K	-0.04K	-0.01K	0.02K
Jharkhand	76.44K	3.92K	3.19K	7.30K	0.00K	0.01K	0.01K	0.14K
Karnataka	146.92K	9.72K	40.90K	75.59K	42.75K	35.26K	6.90K	36.03K
Kerala	49.57K	0.00K	0.56K	0.00K	0.00K	0.05K	0.07K	0.45K
Madhya Pradesh	76.34K	338.64K	146.27K	58.76K	0.12K	56.64K	4.38K	13.00K
Maharashtra	116.53K	54.00K	84.44K	35.86K	85.45K	116.66K	25.22K	29.00K
Orissa	282.53K	2.61K	41.96K	13.53K	0.00K	0.71K	1.32K	16.86K
Punjab	335.04K	593.85K	6.75K	27.32K	0.00K	0.05K	12.96K	2.91K
Rajasthan	9.47K	265.99K	82.68K	54.30K	0.00K	16.85K	5.56K	17.35K
Tamil Nadu	291.20K	0.00K	13.34K	21.30K	5.53K	16.11K	3.01K	57.66K
Telangana	152.91K	0.43K	14.06K	55.77K	11.95K	13.84K	8.41K	14.44K
Uttar Pradesh	445.60K	970.21K	110.47K	63.77K	0.00K	16.35K	0.15K	7.39K
Uttarakhand	22.12K	26.00K	0.63K	2.99K	0.00K	0.00K	0.00K	0.01K
West Bengal	544.23K	32.70K	15.36K	9.89K	0.00K	0.01K	0.02K	2.44K
Total	3,631.07K	2,938.78K	680.53K	582.12K	161.51K	296.41K	116.72K	355.71K