

Credit Card Customer Report

Revenue

55.3M

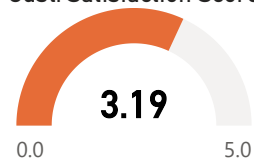
Total Interest

7.8M

Total Income

576M

Cust. Satisfaction Score



Q4

Q3

Q2

Q1

Week_Start_Date

All

Swipe

Online

Chip

Silver

Blue

Gold

Platinum

AgeGroup

20-30

30-40

40-50

50-60

60+

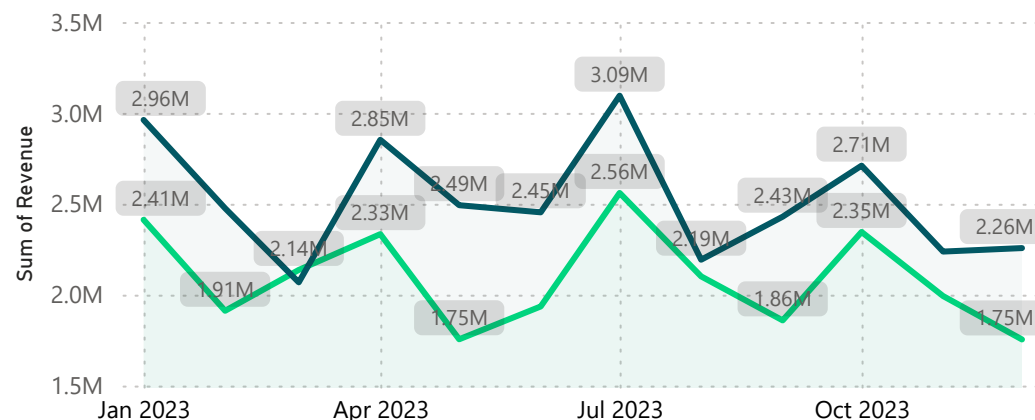
M

30M

F

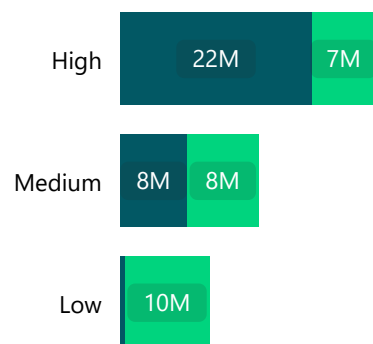
25M

Revenue by Year, Month and Gender

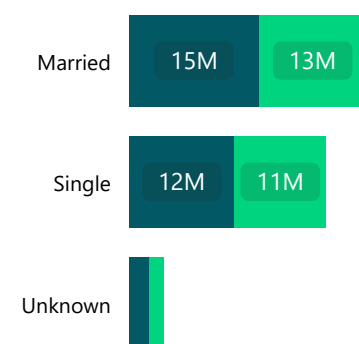


Customer_Job	Revenue	Total_Trans_Amt	Total Income
Businessman	1,73,87,832	1,42,85,412	18,69,59,919
White-collar	1,01,14,656	82,21,742	10,39,30,055
Selfemployeed	82,61,758	63,95,026	7,53,13,288
Govt	81,11,701	65,07,875	8,87,73,989
Blue-collar	69,04,279	54,88,838	7,22,62,158
Retirees	45,35,184	36,23,120	4,86,75,030
Total	5,53,15,410	4,45,22,013	57,59,14,439

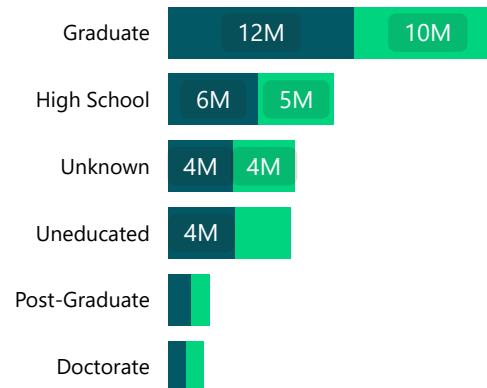
Revenue by IncomeGroup



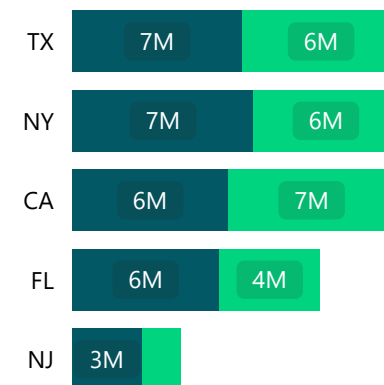
Revenue by Marital Status



Revenue by Education



Revenue by Top 5 States



Revenue by Dependents Count

