

HR Analytics Dashboard – Workforce Ins

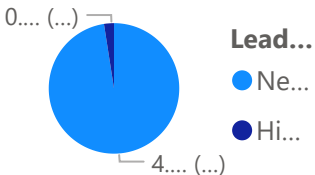
44.93

AvgWorkHours

74.78

AvgPerformanceScore

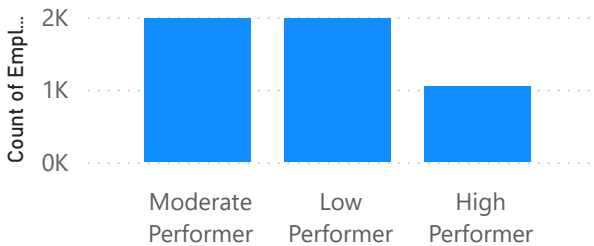
Count of EmployeeID by LeadershipPotential



77.38

AvgKPIScore

Count of EmployeeID by PerformanceBand



4.00

AvgPeerRating

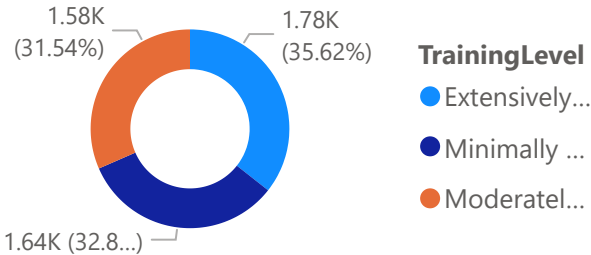
0.14

PromotionRate

4.00

AvgManagerFeedback

Count of EmployeeID by TrainingLevel



14.88

AvgTrainingHours

84.98

AvgTaskCompleti...

5.03

TrainingEfficie...

Department	Low Risk	Moderate Risk	Total
Finance	100468	100021	100021
HR	101467	100956	100956
IT	100227	107707	100227
Marketing	102862	101319	101319
Sales	100518	100813	100518
Total	100227	100021	100021

Count of EmployeeID by PromotionReadiness and JobRole

JobRole Account ... Accountant Auditor Business De... Content Str...

PromotionReadiness

Not Eligible

Ready for Promoti...

Eligible but Not R...



Department, JobRole

- Finance
- HR
- IT
- Marketing
- Sales

EmployeeName	Department	Sum of PerformanceScore	Sum of KPIScore	Sum of PeerRating	Si
\aina Aurora	HR	60	63.71	3.50	
\aina Baria	HR	99	80.64	3.70	
\aina Bath	Finance	90	75.12	4.10	
\aina Chaudhuri	Marketing	86	69.83	3.70	
\aina Chauhan	IT	93	71.17	4.60	
\aina Comar	Marketing	52	75.11	4.70	
\aina Dalal	HR	58	73.92	3.80	
\aina Dhaliwal	IT	73	71.64	4.70	
\aina Karnik	Finance	99	81.46	4.20	
Aaina Khanna	Marketing	85	70.28	4.00	
Aaina Krishnamurthy	HR	95	69.09	4.50	
Aaina Krishnan	HR	54	92.62	3.60	
Aaina Sahota	HR	100	76.96	4.50	
Total		373897	3,86,924.98	20,000.40	