

# HR Analytics

91.83%

Presence %

10.00%

WFH %

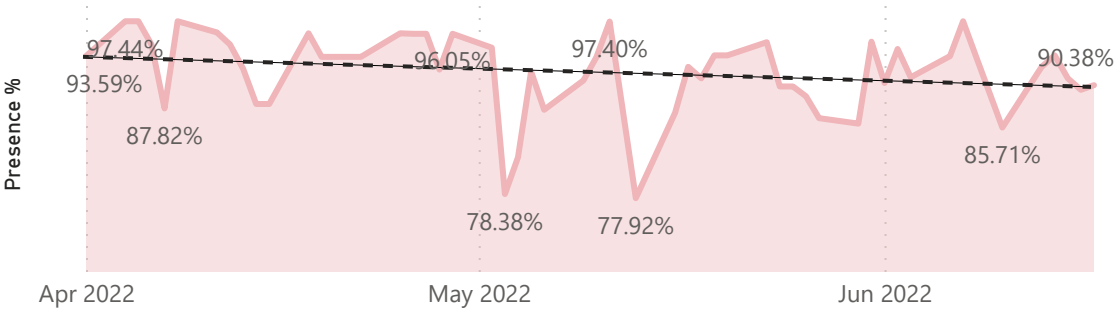
1.20%

SL %

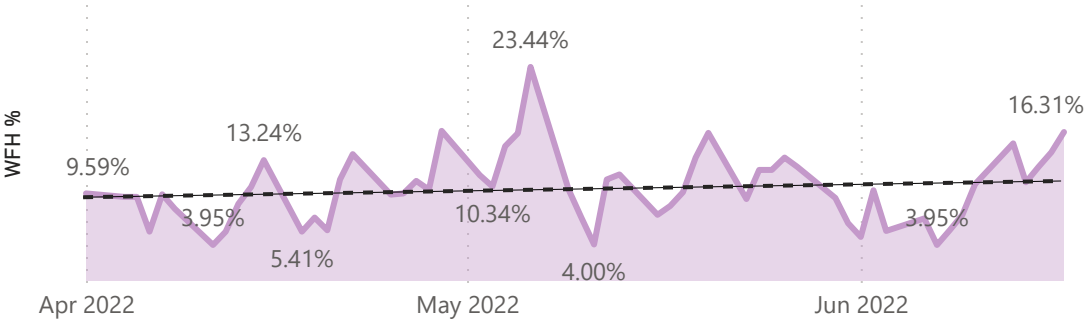
Name	Presence %	WFH %	SL %
Alexander Davenport	100.00%	100.00%	0.00%
Alyson Huber	100.00%	0.00%	0.00%
Charity Singleton	100.00%	0.00%	0.00%
Ciara Allison	100.00%	0.00%	0.00%
Greta Horton	100.00%	4.76%	0.00%
Gustavo Ritter	100.00%	100.00%	0.00%
Isabella Pittman	100.00%	0.00%	0.00%
Isiah Small	100.00%	0.00%	0.00%
Total	91.83%	10.00%	1.20%

Name	01 April 2022	04 April 2022	05 April
Zaiden Wheeler			
Xiomara Ruiz	P	P	P
Will Mahoney	P	P	P
Weston Horton	P	P	P
Tucker Austin	P	P	P
Trystan Ortega	P	P	P
Tori Shannon	P	P	P
Total	HML	HPL	HPL

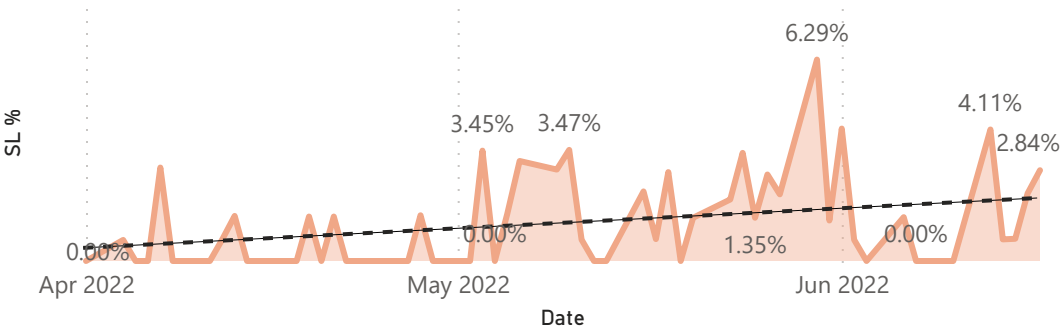
Presence % by Date



WFH % by Date



SL % by Date



Day of week	Presence %
Mon	93.21%
Tue	93.03%
Wed	92.11%
Thu	90.72%
Fri	90.19%
Total	91.83%

Day of week	WFH %
Fri	13.01%
Mon	8.77%
Thu	11.51%
Tue	8.11%
Wed	8.43%
Total	10.00%

Day of week	SL %
Fri	0.77%
Mon	1.74%
Thu	1.16%
Tue	1.31%
Wed	1.01%
Total	1.20%