

Cucumber Report

18-Dec-2023, 10:26:27 pm

Start : Dec 18, 10:25:12.521 pm

End : Dec 18, 10:26:24.933 pm

Duration : 1 m 12.412 s

Features

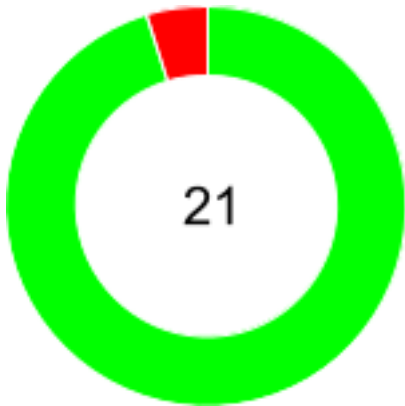
Scenarios

Steps

PASSED - 1
FAILED - 1
SKIPPED - 0

PASSED - 1
FAILED - 1
SKIPPED - 0

PASSED - 20
FAILED - 1
SKIPPED - 0



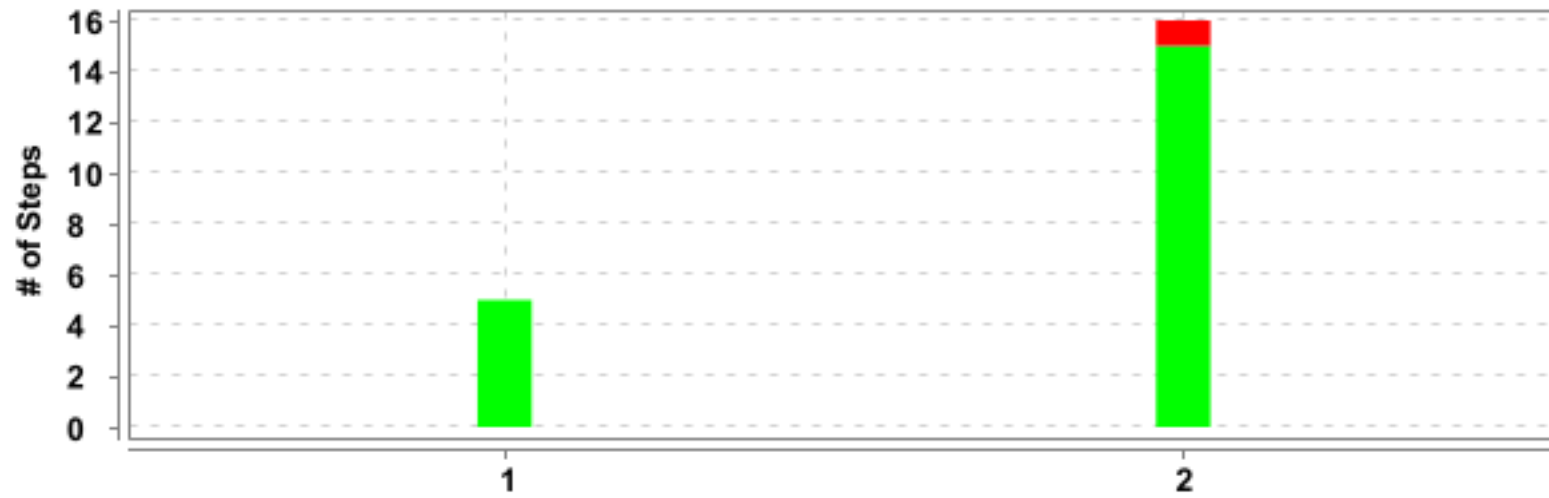
Feature		Scenario				Step			
Name	Duration	T	P	F	S	T	P	F	S
<u>Login Future Test</u>	16.138 s	1	1	0	0	5	5	0	0
<u>User Feature Test</u>	56.201 s	1	0	1	0	16	15	1	0

#	Feature Name	Scenario Name
1	<u>User Feature Test</u>	<u>User should successfully add the new user</u>

TAG	Scenario				Feature			
Name	T	P	F	S	T	P	F	S
@smoke	2	1	1	0	2	1	1	0
@regression	2	1	1	0	2	1	1	0
@author_heeraj	2	1	1	0	2	1	1	0
@sanity	2	1	1	0	2	1	1	0





#	Feature Name	T	P	F	S	Duration
1	Login Future Test	1	1	0	0	16.138 s
2	User Feature Test	1	0	1	0	56.201 s

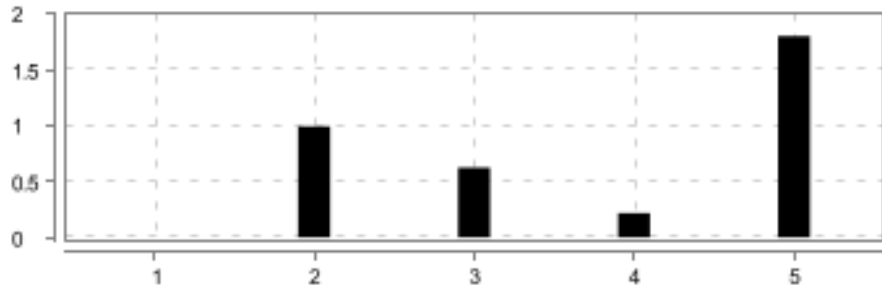



#	Feature Name	Scenario Name	T	P	F	S	Duration
1	Login Future Test	User should log in successfully with valid credentials	5	5	0	0	16.133 s
2	User Feature Test	User should successfully add the new user	16	15	1	0	56.201 s

Login Future Test


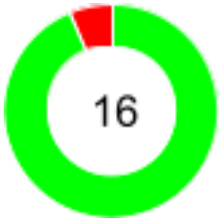
PASSED	DURATION - 16.138 s	Scenarios		Steps	
/ 10:25:12.521 pm // 10:25:28.659 pm /		Total - 1		Total - 5	
		Pass - 1		Pass - 5	
		Fail - 0		Fail - 0	
		Skip - 0		Skip - 0	

User should log in successfully with valid credentials

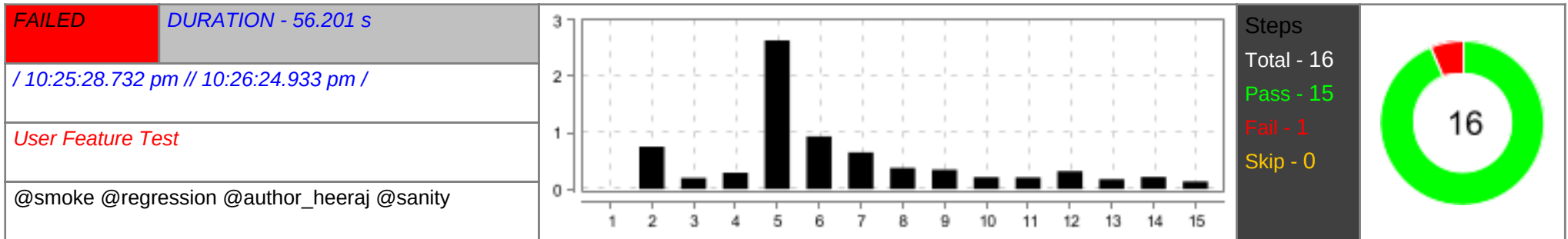
<div>PASSED</div> <div>DURATION - 16.133 s</div>	<div></div>	<div>Steps</div> <div>Total - 5</div> <div>Pass - 5</div> <div>Fail - 0</div> <div>Skip - 0</div>	<div></div>
<div>/ 10:25:12.526 pm // 10:25:28.659 pm /</div>			
<div>Login Future Test</div>			
<div>@smoke @regression @author_heeraj @sanity</div>			

#	Step / Hook Details	Status	Duration
1	Given I am on login page	PASSED	0.001 s
2	When I enter username "Admin"	PASSED	0.994 s
3	And I enter password "admin123"	PASSED	0.625 s
4	And I click on login button	PASSED	0.216 s
5	Then I should login successfully and verify the text "Dashboard"	PASSED	1.802 s

User Feature Test

FAILED	DURATION - 56.201 s	Scenarios		Steps	
/ 10:25:28.732 pm // 10:26:24.933 pm /		Total - 1		Total - 16	
		Pass - 0		Pass - 15	
		Fail - 1		Fail - 1	
		Skip - 0		Skip - 0	

User should successfully add the new user



#	Step / Hook Details	Status	Duration
1	Given I am on login page	PASSED	0.000 s
2	When I enter username "Admin"	PASSED	0.753 s
3	And I enter password "admin123"	PASSED	0.198 s
4	And I click on login button	PASSED	0.291 s
5	And I click on Admin tab	PASSED	2.641 s
6	And I should see the System Users text "System Users"	PASSED	0.935 s
7	And I click on Add button	PASSED	0.650 s
8	And I should see the Add User text "Add User"	PASSED	0.374 s
9	And I select User Role as Admin	PASSED	0.344 s
10	And I enter Employee Name "Peter Mac Anderson"	PASSED	0.208 s
11	And I enter User Name "Prime78"	PASSED	0.204 s
12	And I select Status as Disable	PASSED	0.315 s
13	And I enter Password "prime123"	PASSED	0.172 s
14	And I enter Confirm Password "prime123"	PASSED	0.216 s
15	And I click on Save button	PASSED	0.132 s
16	Then I should see the message "Successfully Saved"	FAILED	40.142 s
	org.openqa.selenium.NoSuchElementException: no such element: Unable to locate element: {"method":"xpath","selector":"//p[@class='oxd-text oxd-text--p oxd-text--toast-message oxd-toast-content-text']"} (Session info: chrome=120.0.6099.72) For documentation on this error, please visit: https://www.selenium.dev/documentation/webdriver/troubleshooting/errors#no-such-element-exception Build info: version: '4.15.0', revision: '1d14b5521b' System info: os.name: 'Windows 11', os.arch: 'amd64', os.version: '10.0', java.version: '17.0.8' Driver info: org.openqa.selenium.chrome.ChromeDriver Command: [eff8c664e128636971b291678d9aa8ee, findElement {using=xpath, value=//p[@class='oxd-text oxd-text--p oxd-text--toast-message oxd-toast-content-text']}] Capabilities {acceptInsecureCerts: false, browserName: chrome, browserVersion: 120.0.6099.72, chrome: {chromedriverVersion: 120.0.6099.109 (3419140ab66..., userDataDir: C:\Users\Admin\AppData\Loca...}, fedcm:accounts: true, goog:chromeOptions: {debuggerAddress: localhost:50625}, networkConnectionEnabled: false, pageLoadStrategy: normal, platformName: windows, proxy: Proxy(), se:cdp: ws://localhost:50625/devtoo..., se:cdpVersion: 120.0.6099.72, setWindowRect: true, strictFileInteractability: false, timeouts: {implicit: 0, pageLoad: 300000, script: 30000}, unhandledPromptBehavior: dismiss and notify, webauthn:extension:credBlob: true, webauthn:extension:largeBlob: true, webauthn:extension:minPinLength: true, webauthn:extension:prf: true,		

#	Step / Hook Details	Status	Duration
	<p>webauthn:virtualAuthenticators: true} Session ID: eff8c664e128636971b291678d9aa8ee</p> <p>at java.base/jdk.internal.reflect.NativeConstructorAccessorImpl.newInstance0(Native Method)</p> <p>at java.base/jdk.internal.reflect.NativeConstructorAccessorImpl.newInstance(NativeConstructorAccessorImpl.java:77)</p> <p>at java.base/jdk.internal.reflect.DelegatingConstructorAccessorImpl.newInstance(DelegatingConstructorAccessorImpl.java:45)</p> <p>at java.base/java.lang.reflect.Constructor.newInstanceWithCaller(Constructor.java:499)</p> <p>at java.base/java.lang.reflect.Constructor.newInstance(Constructor.java:480)</p> <p>at org.openqa.selenium.remote.codec.w3c.W3CHttpResponseCodec.createException(W3CHttpResponseCodec.java:200)</p> <p>at org.openqa.selenium.remote.codec.w3c.W3CHttpResponseCodec.decode(W3CHttpResponseCodec.java:133)</p> <p>at org.openqa.selenium.remote.codec.w3c.W3CHttpResponseCodec.decode(W3CHttpResponseCodec.java:52)</p> <p>at org.openqa.selenium.remote.HttpCommandExecutor.execute(HttpCommandExecutor.java:191)</p> <p>at org.openqa.selenium.remote.service.DriverCommandExecutor.invokeExecute(DriverCommandExecutor.java:200)</p> <p>at org.openqa.selenium.remote.service.DriverCommandExecutor.execute(DriverCommandExecutor.java:175)</p> <p>at org.openqa.selenium.remote.RemoteWebDriver.execute(RemoteWebDriver.java:607)</p> <p>at org.openqa.selenium.remote.ElementLocation\$ElementFinder\$2.findElement(ElementLocation.java:165)</p> <p>at org.openqa.selenium.remote.ElementLocation.findElement(ElementLocation.java:59)</p> <p>at org.openqa.selenium.remote.RemoteWebDriver.findElement(RemoteWebDriver.java:364)</p> <p>at org.openqa.selenium.remote.RemoteWebDriver.findElement(RemoteWebDriver.java:358)</p> <p>at org.openqa.selenium.support.pagefactory.DefaultElementLocator.findElement(DefaultElementLocator.java:68)</p> <p>at org.openqa.selenium.support.pagefactory.internal.LocatingElementHandler.invoke(LocatingElementHandler.java:38)</p> <p>at jdk.proxy2/jdk.proxy2.\$Proxy29.getText(Unknown Source)</p> <p>at com.orangehrmlive.demo.utility.Utility.getTextFromElement(Utility.java:63)</p> <p>at com.orangehrmlive.demo.pages.AddUsersPage.getSuccessfullySavedMessageInAddUser(AddUsersPage.java:141)</p> <p>at com.orangehrmlive.demo.steps.UserTestSteps.iShouldSeeTheMessage(UserTestSteps.java:70)</p> <p>at ?.I should see the message "Successfully Saved"(file:///C:/Users/Admin/IdeaProjects/orange-HRM-sw-6-hiralsutariya/src/test/resources/features/usertest.feature:26)</p> <p>* Not displayable characters are replaced by '?'. </p>		
	AFTER - com.orangehrmlive.demo.steps.Hooks.tearDown(io.cucumber.java.Scenario)	PASSED	0.925 s
	User should successfully add the new user		
	