

Cucumber Report

19-Dec-2023, 10:17:48 pm

Start : Dec 19, 10:13:19.217 pm

End : Dec 19, 10:17:46.181 pm

Duration : 4 m 26.964 s

Features

Scenarios

Steps

PASSED - 1

FAILED - 3

SKIPPED - 0

PASSED - 7

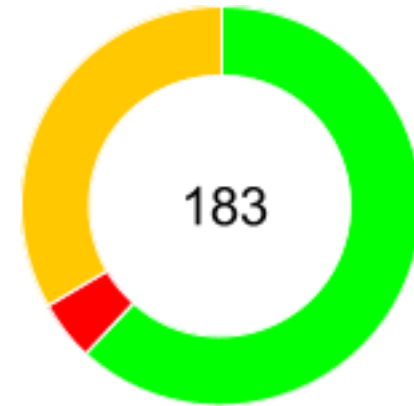
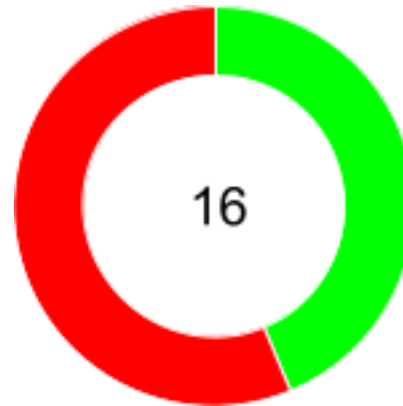
FAILED - 9

SKIPPED - 0

PASSED - 113

FAILED - 9

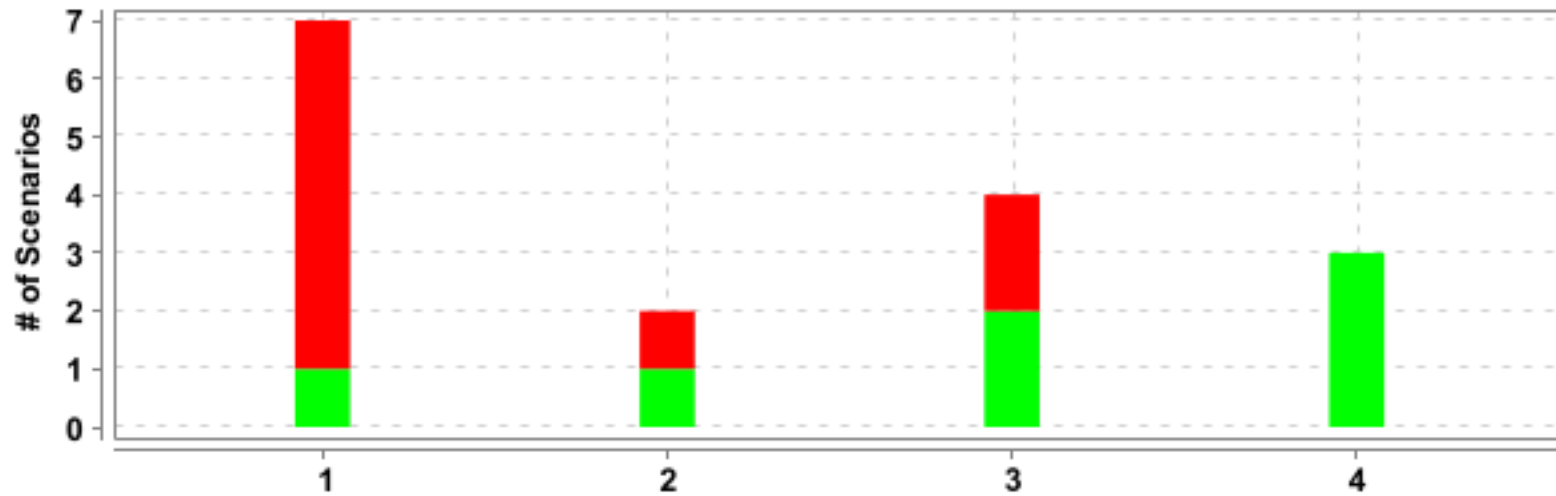
SKIPPED - 61



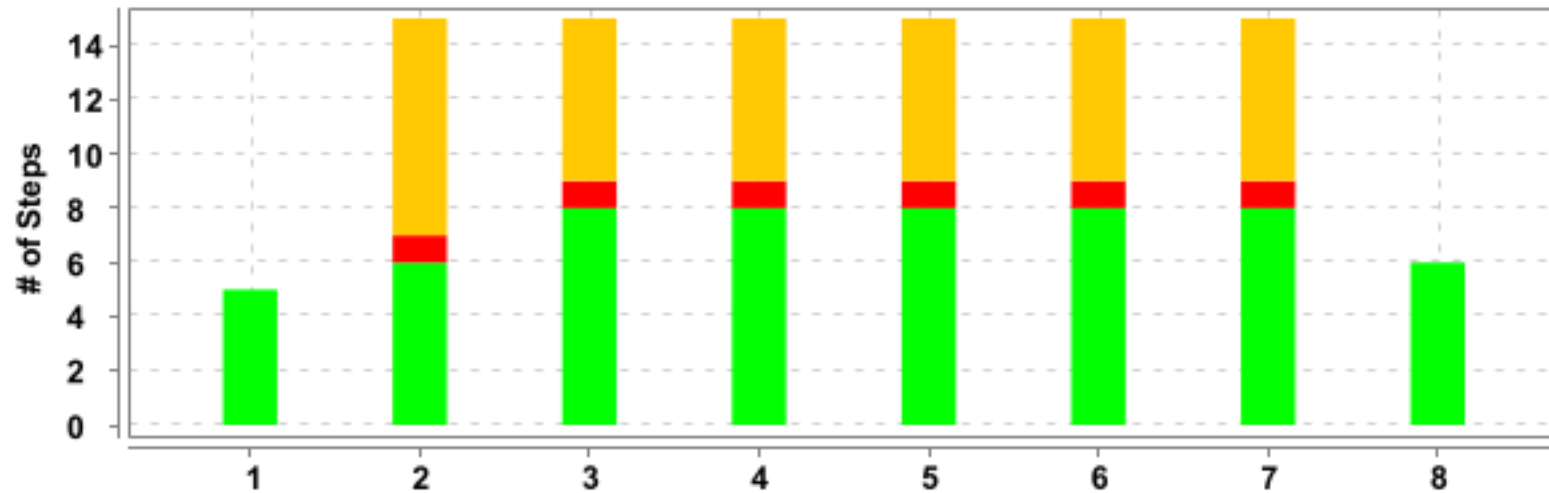
Feature		Scenario				Step			
Name	Duration	T	P	F	S	T	P	F	S
<u>Desktop page test cases</u>	2 m 3.931 s	7	1	6	0	95	51	6	38
<u>Laptop and Notebook test</u>	24.319 s	2	1	1	0	35	20	1	14
<u>My account test</u>	1 m 27.683 s	4	2	2	0	38	27	2	9
<u>Top menu test Feature</u>	30.944 s	3	3	0	0	15	15	0	0

#	Feature Name	Scenario Name
1	<u>Desktop page test cases</u>	<u>User should verify that product added to shopping cart successFully</u>
2		<u>User should verify that product added to shopping cart successFully</u>
3		<u>User should verify that product added to shopping cart successFully</u>
4		<u>User should verify that product added to shopping cart successFully</u>
5		<u>User should verify that product added to shopping cart successFully</u>
6		<u>User should verify that product added to shopping cart successFully</u>
7	<u>Laptop and Notebook test</u>	<u>User should place the order successfully</u>
8	<u>My account test</u>	<u>User should Register account successfully</u>
9		<u>User should navigate to login and logout successfully</u>

TAG	Scenario				Feature			
Name	T	P	F	S	T	P	F	S
@smoke	4	4	0	0	4	1	3	0
@regression	16	7	9	0	4	1	3	0
@author_heeraj	1	1	0	0	1	0	1	0
@sanity	7	6	1	0	4	1	3	0

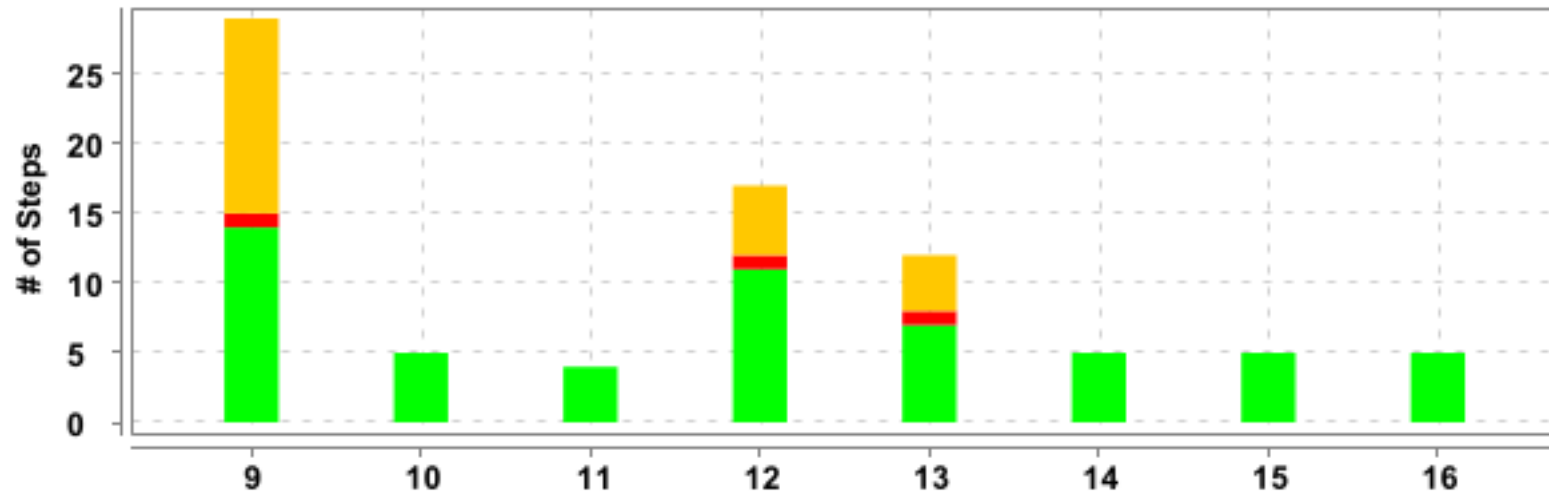


#	Feature Name	T	P	F	S	Duration
1	<u>Desktop page test cases</u>	7	1	6	0	2 m 3.931 s
2	<u>Laptop and Notebook test</u>	2	1	1	0	24.319 s
3	<u>My account test</u>	4	2	2	0	1 m 27.683 s
4	<u>Top menu test Feature</u>	3	3	0	0	30.944 s




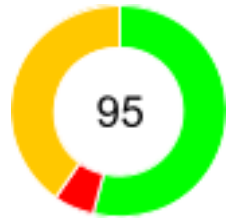
#	Feature Name	Scenario Name	T	P	F	S	Duration
1	<u>Desktop page test cases</u>	<u>User should verify product arrange in alphabetical order</u>	5	5	0	0	18.122 s
2		<u>User should verify that product added to shopping cart successFully</u>	15	6	1	8	32.640 s
3		<u>User should verify that product added to shopping cart successFully</u>	15	8	1	6	13.889 s
4		<u>User should verify that product added to shopping cart successFully</u>	15	8	1	6	14.415 s
5		<u>User should verify that product added to shopping cart successFully</u>	15	8	1	6	14.720 s
6		<u>User should verify that product added to shopping cart successFully</u>	15	8	1	6	15.114 s
7		<u>User should verify that product added to shopping cart successFully</u>	15	8	1	6	14.740 s

#	Feature Name	Scenario Name	T	P	F	S	Duration
8	<u>Laptop and Notebook test</u>	<u>User should verify products price display high to low successfully</u>	6	6	0	0	9.587 s

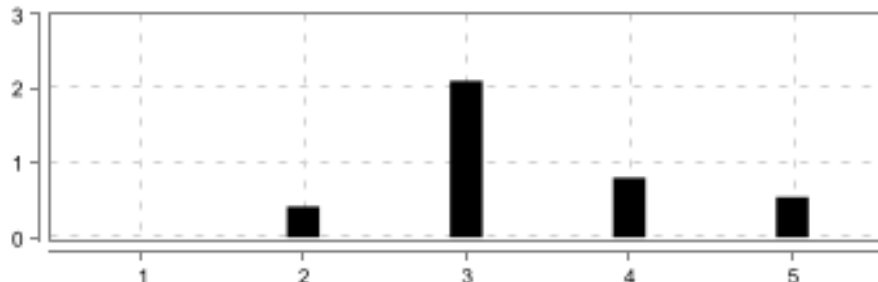



#	Feature Name	Scenario Name	T	P	F	S	Duration
9	<u>Laptop and Notebook test</u>	<u>User should place the order successfully</u>	29	14	1	14	14.711 s
10	<u>My account test</u>	<u>User should navigate to register page successfully</u>	5	5	0	0	8.931 s
11		<u>User should navigate to login page successfully</u>	4	4	0	0	10.770 s
12		<u>User should Register account successfully</u>	17	11	1	5	31.371 s
13		<u>User should navigate to login and logout successfully</u>	12	7	1	4	36.565 s
14	<u>Top menu test Feature</u>	<u>User should navigate to Desktops page successfully</u>	5	5	0	0	12.245 s
15		<u>User should navigate to Laptops and Notebooks page successfully</u>	5	5	0	0	10.437 s
16		<u>User should navigate to Components page successfully</u>	5	5	0	0	8.240 s

Desktop page test cases

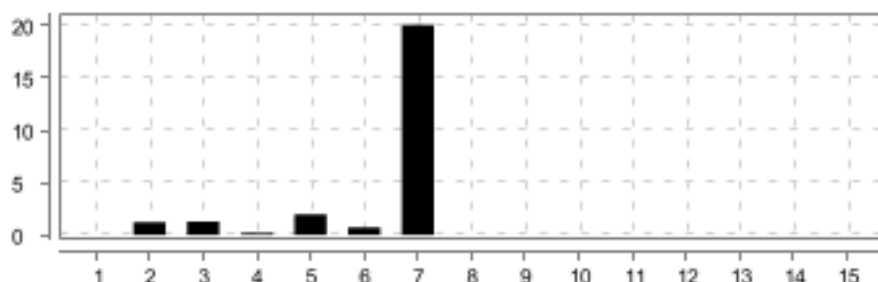
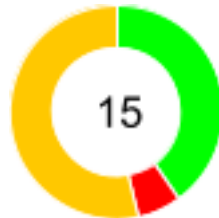
<div>FAILED</div> <div>DURATION - 2 m 3.931 s</div>		<div>Scenarios</div> <div>Total - 7</div> <div>Pass - 1</div> <div>Fail - 6</div> <div>Skip - 0</div>		<div></div>		<div>Steps</div> <div>Total - 95</div> <div>Pass - 51</div> <div>Fail - 6</div> <div>Skip - 38</div>		<div></div>	
/ 10:13:19.217 pm // 10:15:23.148 pm /									

User should verify product arrange in alphabetical order

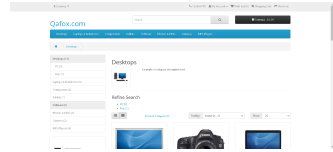
<div>PASSED</div> <div>DURATION - 18.122 s</div>		Steps	
/ 10:13:19.229 pm // 10:13:37.351 pm /		Total - 5	
Desktop page test cases		Pass - 5	
@smoke @regression @author_heeraj @sanity		Fail - 0	
		Skip - 0	

#	Step / Hook Details	Status	Duration
1	Given I am on homepage	PASSED	0.001 s
2	When I click on Desktops tab	PASSED	0.415 s
3	And I call selectMenu and pass all desktop "Show AllDesktops"	PASSED	2.102 s
4	And I click on sort by position Z to A "Name (Z - A)"	PASSED	0.801 s
5	Then I can see the product will be arrange in descending order	PASSED	0.541 s

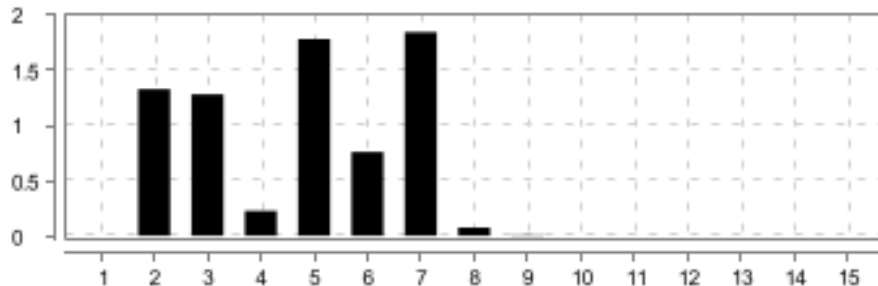
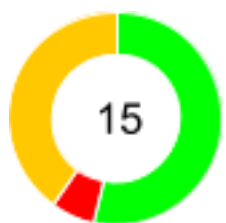
User should verify that product added to shopping cart successFully

<div>FAILED</div> <div>DURATION - 32.640 s</div>			Steps	
/ 10:13:37.452 pm // 10:14:10.092 pm /			Total - 15	
Desktop page test cases			Pass - 6	
@regression			Fail - 1	
			Skip - 8	


#	Step / Hook Details	Status	Duration
1	Given I am on homepage	PASSED	0.001 s
2	When I click on currency dropdown	PASSED	1.208 s
3	And I click on £pound Sterling	PASSED	1.283 s
4	And I click on Desktops tab	PASSED	0.203 s
5	And I call selectMenu and pass all desktop "Show AllDesktops"	PASSED	1.963 s
6	And I click on sort by position A to Z "Name (A - Z)"	PASSED	0.733 s
7	<p>And I select the product "HTC"</p> <p>org.openqa.selenium.NoSuchElementException: no such element: Unable to locate element: {"method":"link text","selector":"HTC"} (Session info: chrome=120.0.6099.110) For documentation on this error, please visit: https://www.selenium.dev/documentation/webdriver/troubleshooting/errors#no-such-element-exception Build info: version: '4.15.0', revision: '1d14b5521b' System info: os.name: 'Windows 11', os.arch: 'amd64', os.version: '10.0', java.version: '17.0.8' Driver info: org.openqa.selenium.chrome.ChromeDriver Command: [c72d8501e6336f56dbfdd7e18413861e, findElement {using=link text, value=HTC}] Capabilities {acceptInsecureCerts: false, browserName: chrome, browserVersion: 120.0.6099.110, chrome: {chromedriverVersion: 120.0.6099.109 (3419140ab66..., userDataDir: C:\Users\Admin\AppData\Loca...}, fedcm:accounts: true, goog:chromeOptions: {debuggerAddress: localhost:50406}, networkConnectionEnabled: false, pageLoadStrategy: normal, platformName: windows, proxy: Proxy(), se:cdp: ws://localhost:50406/devtoo..., se:cdpVersion: 120.0.6099.110, setWindowRect: true, strictFileInteractability: false, timeouts: {implicit: 0, pageLoad: 300000, script: 30000}, unhandledPromptBehavior: dismiss and notify, webauthn:extension:credBlob: true, webauthn:extension:largeBlob: true, webauthn:extension:minPinLength: true, webauthn:extension:prf: true, webauthn:virtualAuthenticators: true} Session ID: c72d8501e6336f56dbfdd7e18413861e</p> <p>at java.base/jdk.internal.reflect.NativeConstructorAccessorImpl.newInstance0(Native Method) at java.base/jdk.internal.reflect.NativeConstructorAccessorImpl.newInstance(NativeConstructorAccessorImpl.java:77) at java.base/jdk.internal.reflect.DelegatingConstructorAccessorImpl.newInstance(DelegatingConstructorAccessorImpl.java:45) at java.base/java.lang.reflect.Constructor.newInstanceWithCaller(Constructor.java:499) at java.base/java.lang.reflect.Constructor.newInstance(Constructor.java:480) at org.openqa.selenium.remote.codec.w3c.W3CHttpResponseCodec.createException(W3CHttpResponseCodec.java:200) at org.openqa.selenium.remote.codec.w3c.W3CHttpResponseCodec.decode(W3CHttpResponseCodec.java:133) at org.openqa.selenium.remote.codec.w3c.W3CHttpResponseCodec.decode(W3CHttpResponseCodec.java:52) at org.openqa.selenium.remote.HttpCommandExecutor.execute(HttpCommandExecutor.java:191) at org.openqa.selenium.remote.service.DriverCommandExecutor.invokeExecute(DriverCommandExecutor.java:200) at org.openqa.selenium.remote.service.DriverCommandExecutor.execute(DriverCommandExecutor.java:175) at org.openqa.selenium.remote.RemoteWebDriver.execute(RemoteWebDriver.java:607) at org.openqa.selenium.remote.ElementLocation\$ElementFinder\$2.findElement(ElementLocation.java:165) at org.openqa.selenium.remote.ElementLocation.findElement(ElementLocation.java:59) at org.openqa.selenium.remote.RemoteWebDriver.findElement(RemoteWebDriver.java:364) at org.openqa.selenium.remote.RemoteWebDriver.findElement(RemoteWebDriver.java:358) at com.tutorialninja.demo.pages.DesktopsPage.selectProductsOption(DesktopsPage.java:79) at com.tutorialninja.demo.steps.DesktopsSteps.iSelectTheProduct(DesktopsSteps.java:56) at ?.I select the product "HTC"(file:///C:/Users/Admin/IdeaProjects/tutorialninja-sw-6/src/test/resources/features/desktopstest.feature:24)</p> <p>* Not displayable characters are replaced by '?'. </p>	FAILED	20.068 s
8	And I get the text product "HTC"	SKIPPED	0.002 s

#	Step / Hook Details	Status	Duration
9	And I enter qty oe using select class	SKIPPED	0.001 s
10	And I click on add to crt button	SKIPPED	0.000 s
11	And I get the message Success: You have added "HTC" to your shopping cart!	SKIPPED	0.001 s
12	And I click on shopping cart display into the success message	SKIPPED	0.000 s
13	Then I get the product name "HTC"	SKIPPED	0.001 s
14	Then I get the model name "Product 1"	SKIPPED	0.000 s
15	Then I get the price "£74.73"	SKIPPED	0.001 s
	AFTER - com.tutorialninja.demo.steps.Hooks.tearDown(io.cucumber.java.Scenario)	PASSED	1.057 s
	User should verify that product added to shopping cart successfully		
			

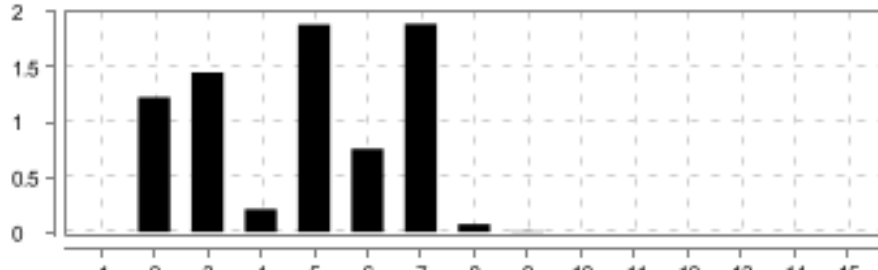
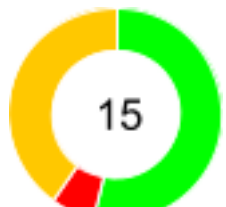
User should verify that product added to shopping cart successfully

FAILED DURATION - 13.889 s / 10:14:10.150 pm // 10:14:24.039 pm / Desktop page test cases @regression		Steps Total - 15 Pass - 8 Fail - 1 Skip - 6	
--	---	---	--

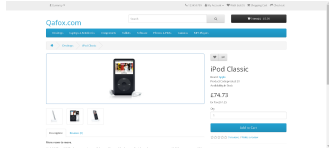
#	Step / Hook Details	Status	Duration
1	Given I am on homepage	PASSED	0.001 s
2	When I click on currency dropdown	PASSED	1.328 s
3	And I click on £pound Sterling	PASSED	1.282 s
4	And I click on Desktops tab	PASSED	0.225 s
5	And I call selectMenu and pass all desktop "Show AllDesktops"	PASSED	1.782 s
6	And I click on sort by position A to Z "Name (A - Z)"	PASSED	0.760 s
7	And I select the product "iPhone"	PASSED	1.845 s
8	And I get the text product "iPhone"	PASSED	0.075 s

#	Step / Hook Details	Status	Duration
9	And I enter qty oe using select class <pre>java.lang.ClassCastException: class jdk.proxy2.\$Proxy29 cannot be cast to class org.openqa.selenium.By (jdk.proxy2.\$Proxy29 is in module jdk.proxy2 of loader 'app'; org.openqa.selenium.By is in unnamed module of loader 'app') at com.tutorialninja.demo.pages.ProductPage.enterQty(ProductPage.java:53) at com.tutorialninja.demo.steps.DesktopsSteps.iEnterQtyOeUsingSelectClass(DesktopsSteps.java:66) at ?.I enter qty oe using select class(file:///C:/Users/Admin/IdeaProjects/tutorialninja-sw-6/src/test/resources/features/desktopstest.feature:26) * Not displayable characters are replaced by '?'. </pre>	FAILED	0.006 s
10	And I click on add to crt button	SKIPPED	0.000 s
11	And I get the message Success: You have added "iPhone" to your shopping cart!	SKIPPED	0.000 s
12	And I click on shopping cart display into the success message	SKIPPED	0.000 s
13	Then I get the product name "iPhone"	SKIPPED	0.001 s
14	Then I get the model name "product 11"	SKIPPED	0.000 s
15	Then I get the price "£75.46"	SKIPPED	0.000 s
	AFTER - com.tutorialninja.demo.steps.Hooks.tearDown(io.cucumber.java.Scenario)	PASSED	0.987 s
	User should verify that product added to shopping cart successFully 		

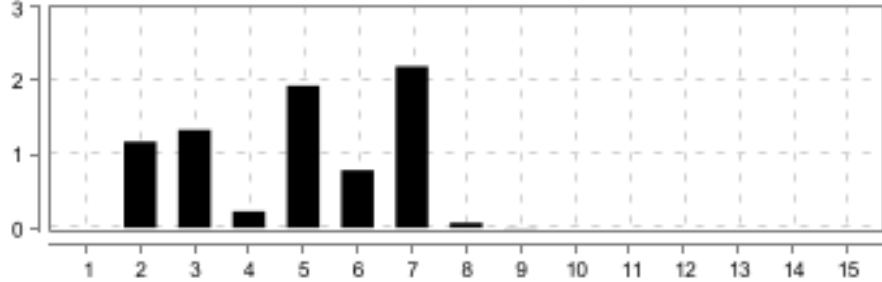
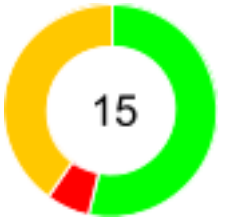
User should verify that product added to shopping cart successFully

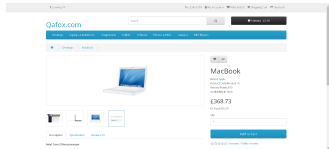
FAILED DURATION - 14.415 s / 10:14:24.074 pm // 10:14:38.489 pm / Desktop page test cases @regression		Steps Total - 15 Pass - 8 Fail - 1 Skip - 6	
---	---	---	---

#	Step / Hook Details	Status	Duration
1	Given I am on homepage	PASSED	0.001 s
2	When I click on currency dropdown	PASSED	1.225 s
3	And I click on £pound Sterling	PASSED	1.451 s

#	Step / Hook Details	Status	Duration
4	And I click on Desktops tab	PASSED	0.208 s
5	And I call selectMenu and pass all desktop "Show AllDesktops"	PASSED	1.886 s
6	And I click on sort by position A to Z "Name (A - Z)"	PASSED	0.757 s
7	And I select the product "iPod Classic"	PASSED	1.892 s
8	And I get the text product "iPod Classic"	PASSED	0.072 s
9	And I enter qty oe using select class java.lang.ClassCastException: class jdk.proxy2.\$Proxy29 cannot be cast to class org.openqa.selenium.By (jdk.proxy2.\$Proxy29 is in module jdk.proxy2 of loader 'app'; org.openqa.selenium.By is in unnamed module of loader 'app') at com.tutorialninja.demo.pages.ProductPage.enterQty(ProductPage.java:53) at com.tutorialninja.demo.steps.DesktopSteps.iEnterQtyOeUsingSelectClass(DesktopSteps.java:66) at ?.I enter qty oe using select class(file:///C:/Users/Admin/IdeaProjects/tutorialninja-sw-6/src/test/resources/features/desktopstest.feature:26) * Not displayable characters are replaced by '?'.	FAILED	0.007 s
10	And I click on add to crt button	SKIPPED	0.000 s
11	And I get the message Success: You have added "iPod Classic" to your shopping cart!	SKIPPED	0.000 s
12	And I click on shopping cart display into the success message	SKIPPED	0.000 s
13	Then I get the product name "iPod Classic"	SKIPPED	0.000 s
14	Then I get the model name "product 20"	SKIPPED	0.000 s
15	Then I get the price "£74.73"	SKIPPED	0.000 s
	AFTER - com.tutorialninja.demo.steps.Hooks.tearDown(io.cucumber.java.Scenario)	PASSED	0.877 s
	User should verify that product added to shopping cart successfully		
			

User should verify that product added to shopping cart successfully

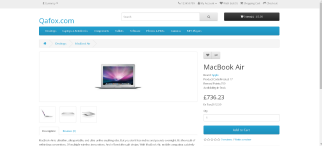
FAILED DURATION - 14.720 s / 10:14:38.522 pm // 10:14:53.242 pm / Desktop page test cases @regression		Steps Total - 15 Pass - 8 Fail - 1 Skip - 6	
--	--	---	---

#	Step / Hook Details	Status	Duration
1	Given I am on homepage	PASSED	0.000 s
2	When I click on currency dropdown	PASSED	1.172 s
3	And I click on £pound Sterling	PASSED	1.330 s
4	And I click on Desktops tab	PASSED	0.221 s
5	And I call selectMenu and pass all desktop "Show AllDesktops"	PASSED	1.931 s
6	And I click on sort by position A to Z "Name (A - Z)"	PASSED	0.782 s
7	And I select the product "MacBook"	PASSED	2.194 s
8	And I get the text product "MacBook"	PASSED	0.067 s
9	And I enter qty oe using select class java.lang.ClassCastException: class jdk.proxy2.\$Proxy29 cannot be cast to class org.openqa.selenium.By (jdk.proxy2.\$Proxy29 is in module jdk.proxy2 of loader 'app'; org.openqa.selenium.By is in unnamed module of loader 'app') at com.tutorialninja.demo.pages.ProductPage.enterQty(ProductPage.java:53) at com.tutorialninja.demo.steps.DesktopsSteps.iEnterQtyOeUsingSelectClass(DesktopsSteps.java:66) at ?.I enter qty oe using select class(file:///C:/Users/Admin/IdeaProjects/tutorialninja-sw-6/src/test/resources/features/desktopstest.feature:26) * Not displayable characters are replaced by '?'.	FAILED	0.006 s
10	And I click on add to crt button	SKIPPED	0.001 s
11	And I get the message Success: You have added "MacBook" to your shopping cart!	SKIPPED	0.000 s
12	And I click on shopping cart display into the success message	SKIPPED	0.000 s
13	Then I get the product name "MacBook"	SKIPPED	0.000 s
14	Then I get the model name "Product 16"	SKIPPED	0.000 s
15	Then I get the price "£368.73"	SKIPPED	0.000 s
	AFTER - com.tutorialninja.demo.steps.Hooks.tearDown(io.cucumber.java.Scenario)	PASSED	0.895 s
	User should verify that product added to shopping cart successfully		
			

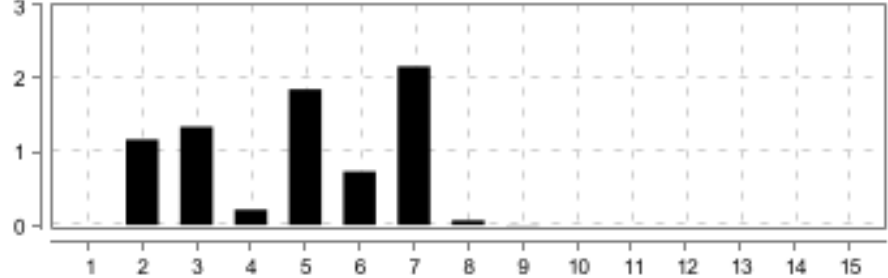
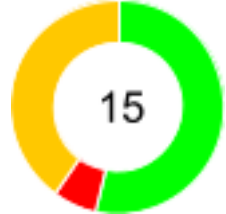
User should verify that product added to shopping cart successfully

FAILED	DURATION - 15.114 s		Steps Total - 15 Pass - 8 Fail - 1 Skip - 6	
/ 10:14:53.264 pm // 10:15:08.378 pm /				
Desktop page test cases				
@regression				

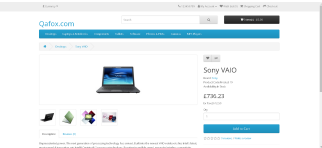
#	Step / Hook Details	Status	Duration
1	Given I am on homepage	PASSED	0.000 s
2	When I click on currency dropdown	PASSED	1.133 s
3	And I click on £pound Sterling	PASSED	1.482 s
4	And I click on Desktops tab	PASSED	0.197 s
5	And I call selectMenu and pass all desktop "Show AllDesktops"	PASSED	1.873 s
6	And I click on sort by position A to Z "Name (A - Z)"	PASSED	1.180 s
7	And I select the product "MacBook Air"	PASSED	2.114 s
8	And I get the text product "MacBook Air"	PASSED	0.057 s
9	And I enter qty oe using select class java.lang.ClassCastException: class jdk.proxy2.\$Proxy29 cannot be cast to class org.openqa.selenium.By (jdk.proxy2.\$Proxy29 is in module jdk.proxy2 of loader 'app'; org.openqa.selenium.By is in unnamed module of loader 'app') at com.tutorialninja.demo.pages.ProductPage.enterQty(ProductPage.java:53) at com.tutorialninja.demo.steps.DesktopsSteps.iEnterQtyOeUsingSelectClass(DesktopsSteps.java:66) at ?.I enter qty oe using select class(file:///C:/Users/Admin/IdeaProjects/tutorialninja-sw-6/src/test/resources/features/desktopstest.feature:26) * Not displayable characters are replaced by '?'.	FAILED	0.006 s
10	And I click on add to crt button	SKIPPED	0.000 s
11	And I get the message Success: You have added "MacBook Air" to your shopping cart!	SKIPPED	0.000 s
12	And I click on shopping cart display into the success message	SKIPPED	0.000 s
13	Then I get the product name "MacBook Air"	SKIPPED	0.000 s
14	Then I get the model name "Product 17"	SKIPPED	0.000 s
15	Then I get the price "£736.23"	SKIPPED	0.000 s
	AFTER - com.tutorialninja.demo.steps.Hooks.tearDown(io.cucumber.java.Scenario)	PASSED	0.837 s
	User should verify that product added to shopping cart successfully		

#	Step / Hook Details	Status	Duration
			


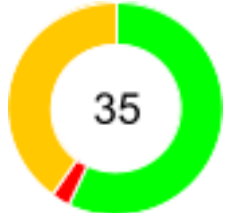
User should verify that product added to shopping cart successfully

<div>FAILED</div> <div>DURATION - 14.740 s</div>		<div></div>	<div>Steps</div> <div>Total - 15</div> <div>Pass - 8</div> <div>Fail - 1</div> <div>Skip - 6</div>	<div></div>
/ 10:15:08.408 pm // 10:15:23.148 pm /				
Desktop page test cases				
@regression				

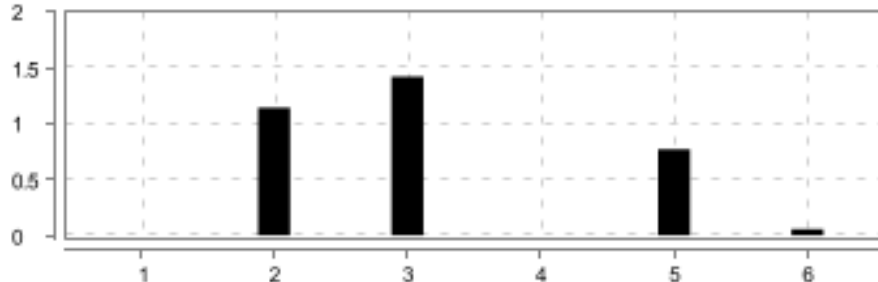

#	Step / Hook Details	Status	Duration
1	Given I am on homepage	PASSED	0.000 s
2	When I click on currency dropdown	PASSED	1.166 s
3	And I click on £pound Sterling	PASSED	1.340 s
4	And I click on Desktops tab	PASSED	0.208 s
5	And I call selectMenu and pass all desktop "Show AllDesktops"	PASSED	1.850 s
6	And I click on sort by position A to Z "Name (A - Z)"	PASSED	0.732 s
7	And I select the product "Sony VAIO"	PASSED	2.162 s
8	And I get the text product "Sony VAIO"	PASSED	0.065 s
9	And I enter qty oe using select class java.lang.ClassCastException: class jdk.proxy2.\$Proxy29 cannot be cast to class org.openqa.selenium.By (jdk.proxy2.\$Proxy29 is in module jdk.proxy2 of loader 'app'; org.openqa.selenium.By is in unnamed module of loader 'app') at com.tutorialninja.demo.pages.ProductPage.enterQty(ProductPage.java:53) at com.tutorialninja.demo.steps.DesktopsSteps.iEnterQtyOeUsingSelectClass(DesktopsSteps.java:66) at ?.I enter qty oe using select class(file:///C:/Users/Admin/IdeaProjects/tutorialninja-sw-6/src/test/resources/features/desktopstest.feature:26) * Not displayable characters are replaced by '?'.	FAILED	0.006 s
10	And I click on add to crt button	SKIPPED	0.002 s
11	And I get the message Success: You have added "Sony VAIO" to your shopping cart!	SKIPPED	0.001 s
12	And I click on shopping cart display into the success message	SKIPPED	0.000 s

#	Step / Hook Details	Status	Duration
13	Then I get the product name "Sony VAIO"	SKIPPED	0.000 s
14	Then I get the model name "Product 19"	SKIPPED	0.001 s
15	Then I get the price "£736.23"	SKIPPED	0.000 s
	AFTER - com.tutorialninja.demo.steps.Hooks.tearDown(io.cucumber.java.Scenario)	PASSED	1.020 s
	User should verify that product added to shopping cart successfully		
			

Laptop and Notebook test

FAILED	DURATION - 24.319 s	Scenarios Total - 2 Pass - 1 Fail - 1 Skip - 0		Steps Total - 35 Pass - 20 Fail - 1 Skip - 14	
/ 10:15:23.192 pm // 10:15:47.511 pm /					

User should verify products price display high to low successfully

PASSED		DURATION - 9.587 s			<div>Steps</div> <div>Total - 6</div> <div>Pass - 6</div> <div>Fail - 0</div> <div>Skip - 0</div>	
/ 10:15:23.192 pm // 10:15:32.779 pm /						
Laptop and Notebook test						
@smoke @regression @sanity						

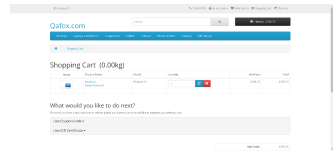
#	Step / Hook Details	Status	Duration
1	Given I am on homepage	PASSED	0.000 s
2	When I click on Laptop and Notebooks tab	PASSED	1.143 s
3	And I call selectMenu and pass all laptop and notebook "Show AllLaptops & Notebooks"	PASSED	1.423 s
4	And I should navigate to laptop and notebook page	PASSED	0.000 s

#	Step / Hook Details	Status	Duration
5	And I click on sort by price "Price (High > Low)"	PASSED	0.772 s
6	Then I can see the product price will be arrange in high to low order	PASSED	0.057 s

User should place the order successfully

FAILED DURATION - 14.711 s / 10:15:32.800 pm // 10:15:47.511 pm / Laptop and Notebook test @regression @sanity		Steps Total - 29 Pass - 14 Fail - 1 Skip - 14	
---	--	---	--

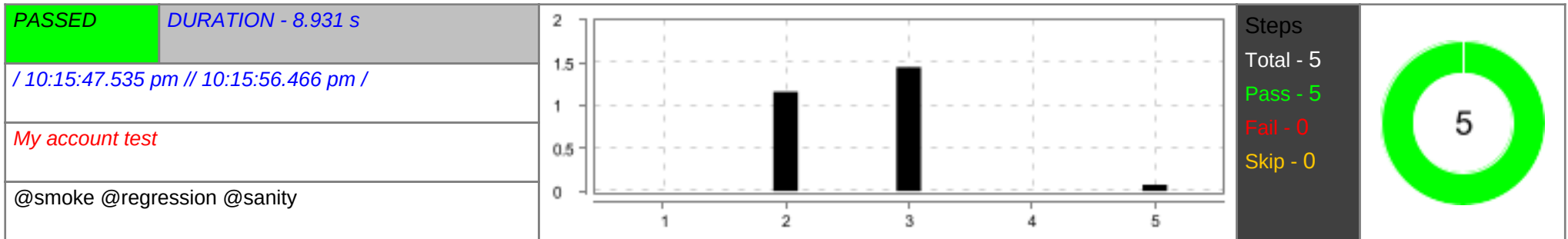
#	Step / Hook Details	Status	Duration
1	Given I am on homepage	PASSED	0.000 s
2	When I click on currency dropdown	PASSED	1.214 s
3	And I click on £pound Sterling	PASSED	1.304 s
4	And I click on Laptop and Notebooks tab	PASSED	0.197 s
5	And I call selectMenu and pass all laptop and notebook "Show AllLaptops & Notebooks"	PASSED	1.459 s
6	And I should navigate to laptop and notebook page	PASSED	0.000 s
7	And I click on sort by price "Price (High > Low)"	PASSED	0.768 s
8	And I click on macbook	PASSED	1.774 s
9	And I get a text macbook "MacBook"	PASSED	0.054 s
10	And I click on the add to cart button	PASSED	0.123 s
11	And I get a message for macbook is Success: You have added MacBook to your shopping cart!	PASSED	0.382 s
12	And I click on shopping cart display into the success message for macbook	PASSED	0.660 s
13	And I get a shopping cart text "Shopping Cart (0.00kg)"	PASSED	0.056 s
14	And I get a macbook product name "MacBook"	PASSED	0.052 s
15	And I change the qty to "2"	FAILED	0.007 s
	java.lang.ClassCastException: class jdk.proxy2.\$Proxy29 cannot be cast to class org.openqa.selenium.By (jdk.proxy2.\$Proxy29 is in module jdk.proxy2 of loader 'app'; org.openqa.selenium.By is in unnamed module of loader 'app') at com.tutorialninja.demo.pages.ShoppingCartPage.clearTheQtyBox(ShoppingCartPage.java:109) at com.tutorialninja.demo.steps.LaptopAndNotebookSteps.iChangeTheQtyTo(LaptopAndNotebookSteps.java:78) at ?.I change the qty to "2"(file:///C:/Users/Admin/IdeaProjects/tutorialninja-sw-6/src/test/resources/features/laptopsandnotebookstest.feature:33)		

#	Step / Hook Details	Status	Duration
	* Not displayable characters are replaced by '?'. And I click on update tab	SKIPPED	0.001 s
16	And I get a modify cart message Success: You have modified your shopping cart!	SKIPPED	0.000 s
17	And I get a price for macbook "£737.45"	SKIPPED	0.000 s
18	And I click on check out button	SKIPPED	0.001 s
19	And I get a checkout text is "Checkout"	SKIPPED	0.000 s
20	And I get new customer text is "New Customer"	SKIPPED	0.000 s
21	And I click on guest checkout button	SKIPPED	0.000 s
22	And I click on continue button	SKIPPED	0.000 s
23	And I fill all mandatory fields	SKIPPED	0.000 s
24	And I click on continue button for guest	SKIPPED	0.000 s
25	And I add comment about order in text area	SKIPPED	0.001 s
26	And I check the terms and conditions	SKIPPED	0.000 s
27	And I click on continue button for payment method	SKIPPED	0.000 s
28	Then I get a warning message Warning: Payment method required!	SKIPPED	0.000 s
29	AFTER - com.tutorialninja.demo.steps.Hooks.tearDown(io.cucumber.java.Scenario)	PASSED	0.875 s
	User should place the order successfully		
			

My account test

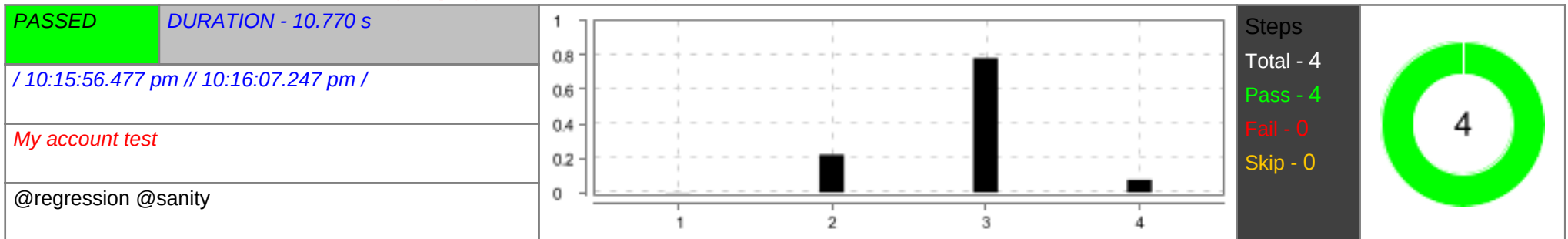
<div><div>FAILED</div><div>DURATION - 1 m 27.683 s</div></div>		<div>Scenarios</div> <div>Total - 4</div> <div>Pass - 2</div> <div>Fail - 2</div> <div>Skip - 0</div>	<div><div><div></div><div>4</div></div></div>	<div>Steps</div> <div>Total - 38</div> <div>Pass - 27</div> <div>Fail - 2</div> <div>Skip - 9</div>	<div><div><div></div><div>38</div></div></div>
/ 10:15:47.535 pm // 10:17:15.218 pm /					

User should navigate to register page successfully



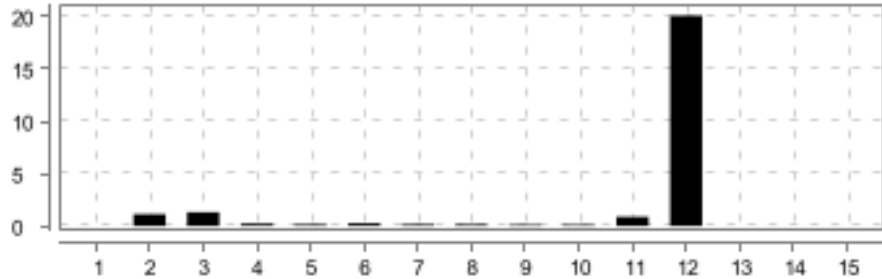
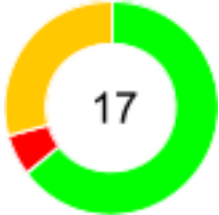
#	Step / Hook Details	Status	Duration
1	Given I am on homepage	PASSED	0.001 s
2	When I click on my account link	PASSED	1.161 s
3	And I call the method select my account option and pass parameter "Register"	PASSED	1.449 s
4	And I should navigate to register page	PASSED	0.001 s
5	Then I get a register text "Register Account"	PASSED	0.073 s

User should navigate to login page successfully




#	Step / Hook Details	Status	Duration
1	Given I am on homepage	PASSED	0.001 s
2	When I click on my account link	PASSED	0.220 s
3	And I call the method select my account option and pass parameter "Login"	PASSED	0.783 s
4	Then I get a login page text "Returning Customer"	PASSED	0.073 s

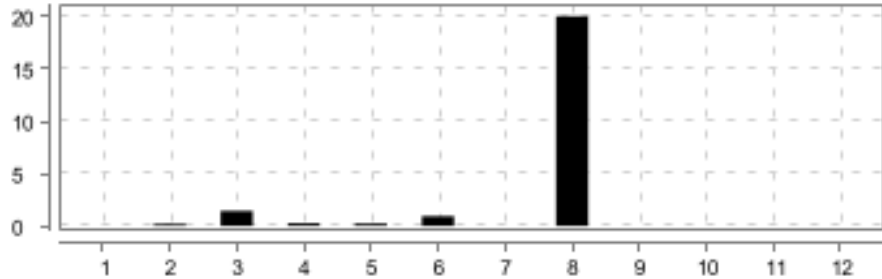
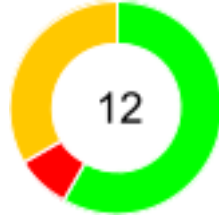
User should Register account successfully

<div>FAILED</div> <div>DURATION - 31.371 s</div>		<div></div>	<div>Steps</div> <div>Total - 17</div> <div>Pass - 11</div> <div>Fail - 1</div> <div>Skip - 5</div>	<div></div>
/ 10:16:07.265 pm // 10:16:38.636 pm /				
My account test				
@regression				

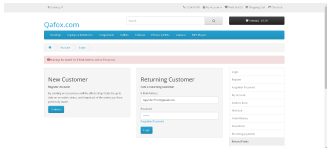
#	Step / Hook Details	Status	Duration
1	Given I am on homepage	PASSED	0.000 s
2	When I click on my account link	PASSED	1.134 s
3	And I call the method select my account option and pass parameter "Register"	PASSED	1.297 s
4	And I enter first name	PASSED	0.218 s
5	And I enter last name	PASSED	0.162 s
6	And I enter email	PASSED	0.252 s
7	And I enter password	PASSED	0.158 s
8	And I enter confirm password	PASSED	0.171 s
9	And I select yes radio button for subscription	PASSED	0.118 s
10	And I click on privacy policy check box	PASSED	0.136 s
11	And I click on continue	PASSED	0.864 s
12	And I get account creation message "Your Account Has Been Created!"	FAILED	20.105 s
	org.openqa.selenium.NoSuchElementException: no such element: Unable to locate element: {"method":"xpath","selector":"//h1[normalize-space()='Your Account Has Been Created!']"} (Session info: chrome=120.0.6099.110) For documentation on this error, please visit: https://www.selenium.dev/documentation/webdriver/troubleshooting/errors#no-such-element-exception Build info: version: '4.15.0', revision: '1d14b5521b' System info: os.name: 'Windows 11', os.arch: 'amd64', os.version: '10.0', java.version: '17.0.8' Driver info: org.openqa.selenium.chrome.ChromeDriver Command: [96ae696260bf58d00f24901953d2378d, findElement {using=xpath, value=//h1[normalize-space()='Your Account Has Been Created!']}] Capabilities {acceptInsecureCerts: false, browserName: chrome, browserVersion: 120.0.6099.110, chrome: {chromedriverVersion: 120.0.6099.109 (3419140ab66..., userDataDir: C:\Users\Admin\AppData\Loca...}, fedcm:accounts: true, goog:chromeOptions: {debuggerAddress: localhost:50630}, networkConnectionEnabled: false, pageLoadStrategy: normal, platformName: windows, proxy: Proxy(), se.cdp: ws://localhost:50630/devtoo..., se.cdpVersion: 120.0.6099.110, setWindowRect: true, strictFileInteractability: false, timeouts: {implicit: 0, pageLoad: 300000, script: 30000}, unhandledPromptBehavior: dismiss and notify, webauthn:extension:credBlob: true, webauthn:extension:largeBlob: true, webauthn:extension:minPinLength: true, webauthn:extension:prf: true, webauthn:virtualAuthenticators: true} Session ID: 96ae696260bf58d00f24901953d2378d at java.base/jdk.internal.reflect.NativeConstructorAccessorImpl.newInstance0(Native Method) at java.base/jdk.internal.reflect.NativeConstructorAccessorImpl.newInstance(NativeConstructorAccessorImpl.java:77) at java.base/jdk.internal.reflect.DelegatingConstructorAccessorImpl.newInstance(DelegatingConstructorAccessorImpl.java:45) at java.base/java.lang.reflect.Constructor.newInstanceWithCaller(Constructor.java:499)		

#	Step / Hook Details	Status	Duration
	<pre> at java.base/java.lang.reflect.Constructor.newInstance(Constructor.java:480) at org.openqa.selenium.remote.codec.w3c.W3CHttpResponseCodec.createException(W3CHttpResponseCodec.java:200) at org.openqa.selenium.remote.codec.w3c.W3CHttpResponseCodec.decode(W3CHttpResponseCodec.java:133) at org.openqa.selenium.remote.codec.w3c.W3CHttpResponseCodec.decode(W3CHttpResponseCodec.java:52) at org.openqa.selenium.remote.HttpCommandExecutor.execute(HttpCommandExecutor.java:191) at org.openqa.selenium.remote.service.DriverCommandExecutor.invokeExecute(DriverCommandExecutor.java:200) at org.openqa.selenium.remote.service.DriverCommandExecutor.execute(DriverCommandExecutor.java:175) at org.openqa.selenium.remote.RemoteWebDriver.execute(RemoteWebDriver.java:607) at org.openqa.selenium.remote.ElementLocation\$ElementFinder\$2.findElement(ElementLocation.java:165) at org.openqa.selenium.remote.ElementLocation.findElement(ElementLocation.java:59) at org.openqa.selenium.remote.RemoteWebDriver.findElement(RemoteWebDriver.java:364) at org.openqa.selenium.remote.RemoteWebDriver.findElement(RemoteWebDriver.java:358) at org.openqa.selenium.support.pagefactory.DefaultElementLocator.findElement(DefaultElementLocator.java:68) at org.openqa.selenium.support.pagefactory.internal.LocatingElementHandler.invoke(LocatingElementHandler.java:38) at jdk.proxy2/jdk.proxy2.\$Proxy29.getText(Unknown Source) at com.tutorialninja.demo.utility.Utility.getTextFromElement(Utility.java:65) at com.tutorialninja.demo.pages.MyAccountPage.verifyTheMessageYourAccountHasBeenCreated(MyAccountPage.java:54) at com.tutorialninja.demo.steps.MyAccountSteps.iGetAccountCreationMessage(MyAccountSteps.java:80) at ?.I get account creation message "Your Account Has Been Created!"(file:///C:/Users/Admin/IdeaProjects/tutorialninja-sw-6/src/test/resources/features/myaccounttest.feature:34) * Not displayable characters are replaced by '?'. </pre>		
13	And I click on click after account creation message	SKIPPED	0.000 s
14	And I click on my account link	SKIPPED	0.000 s
15	And I call the method select my account option and pass parameter "Logout"	SKIPPED	0.000 s
16	Then I get a logout text "Logout"	SKIPPED	0.000 s
17	Then I click on continue logOut button	SKIPPED	0.002 s
	AFTER - com.tutorialninja.demo.steps.Hooks.tearDown(io.cucumber.java.Scenario)	PASSED	0.944 s
	User should Register account successfully		
			


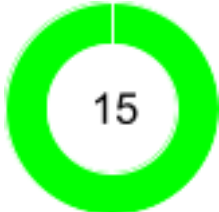
User should navigate to login and logout successfully

FAILED	DURATION - 36.565 s		<div>Steps</div> <div>Total - 12</div> <div>Pass - 7</div> <div>Fail - 1</div> <div>Skip - 4</div>	
/ 10:16:38.653 pm // 10:17:15.218 pm /				
My account test				
@regression				

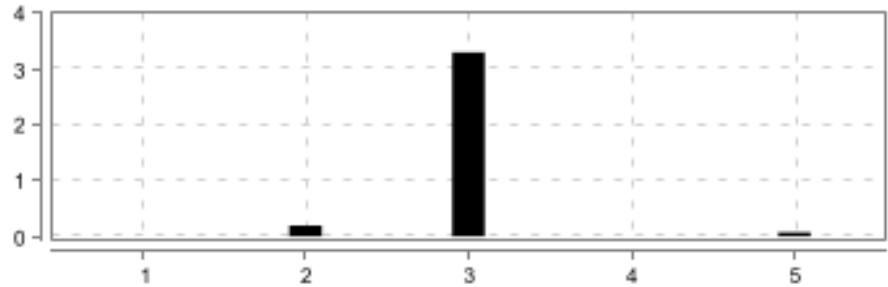

#	Step / Hook Details	Status	Duration
1	Given I am on homepage	PASSED	0.001 s
2	When I click on my account link	PASSED	0.204 s
3	And I call the method select my account option and pass parameter "Login"	PASSED	1.445 s
4	And I enter email address	PASSED	0.256 s
5	And I enter password to login	PASSED	0.208 s
6	And I click on login button	PASSED	0.946 s
7	And I navigate to my account	PASSED	0.001 s
8	And I get a account text "My Account"	FAILED	20.033 s
	<p>org.openqa.selenium.NoSuchElementException: no such element: Unable to locate element: {"method":"xpath","selector":"//h2[normalize-space()='My Account']} (Session info: chrome=120.0.6099.110) For documentation on this error, please visit: https://www.selenium.dev/documentation/webdriver/troubleshooting/errors/no-such-element-exception Build info: version: '4.15.0', revision: '1d14b5521b' System info: os.name: 'Windows 11', os.arch: 'amd64', os.version: '10.0', java.version: '17.0.8' Driver info: org.openqa.selenium.chrome.ChromeDriver Command: [aab5a39839ff89c12c373ecd1b9b63fa, findElement {using=xpath, value="//h2[normalize-space()='My Account']} Capabilities {acceptInsecureCerts: false, browserName: chrome, browserVersion: 120.0.6099.110, chrome: {chromedriverVersion: 120.0.6099.109 (3419140ab66..., userDataDir: C:\Users\Admin\AppData\Loca...}, fedcm:accounts: true, goog:chromeOptions: {debuggerAddress: localhost:50653}, networkConnectionEnabled: false, pageLoadStrategy: normal, platformName: windows, proxy: Proxy(), se.cdp: ws://localhost:50653/devtoo..., se.cdpVersion: 120.0.6099.110, setWindowRect: true, strictFileInteractability: false, timeouts: {implicit: 0, pageLoad: 300000, script: 30000}, unhandledPromptBehavior: dismiss and notify, webauthn:extension:credBlob: true, webauthn:extension:largeBlob: true, webauthn:extension:minPinLength: true, webauthn:extension:prf: true, webauthn:virtualAuthenticators: true} Session ID: aab5a39839ff89c12c373ecd1b9b63fa</p> <p>at java.base/jdk.internal.reflect.NativeConstructorAccessorImpl.newInstance0(Native Method) at java.base/jdk.internal.reflect.NativeConstructorAccessorImpl.newInstance(NativeConstructorAccessorImpl.java:77) at java.base/jdk.internal.reflect.DelegatingConstructorAccessorImpl.newInstance(DelegatingConstructorAccessorImpl.java:45) at java.base/java.lang.reflect.Constructor.newInstanceWithCaller(Constructor.java:499) at java.base/java.lang.reflect.Constructor.newInstance(Constructor.java:480) at org.openqa.selenium.remote.codec.w3c.W3CHttpResponseCodec.createException(W3CHttpResponseCodec.java:200) at org.openqa.selenium.remote.codec.w3c.W3CHttpResponseCodec.decode(W3CHttpResponseCodec.java:133) at org.openqa.selenium.remote.codec.w3c.W3CHttpResponseCodec.decode(W3CHttpResponseCodec.java:52) at org.openqa.selenium.remote.HttpCommandExecutor.execute(HttpCommandExecutor.java:191)</p>		

#	Step / Hook Details	Status	Duration
	<pre> at org.openqa.selenium.remote.service.DriverCommandExecutor.invokeExecute(DriverCommandExecutor.java:200) at org.openqa.selenium.remote.service.DriverCommandExecutor.execute(DriverCommandExecutor.java:175) at org.openqa.selenium.remote.RemoteWebDriver.execute(RemoteWebDriver.java:607) at org.openqa.selenium.remote.ElementLocation\$ElementFinder\$2.findElement(ElementLocation.java:165) at org.openqa.selenium.remote.ElementLocation.findElement(ElementLocation.java:59) at org.openqa.selenium.remote.RemoteWebDriver.findElement(RemoteWebDriver.java:364) at org.openqa.selenium.remote.RemoteWebDriver.findElement(RemoteWebDriver.java:358) at org.openqa.selenium.support.pagefactory.DefaultElementLocator.findElement(DefaultElementLocator.java:68) at org.openqa.selenium.support.pagefactory.internal.LocatingElementHandler.invoke(LocatingElementHandler.java:38) at jdk.proxy2/jdk.proxy2.\$Proxy29.getText(Unknown Source) at com.tutorialninja.demo.utility.Utility.getTextFromElement(Utility.java:65) at com.tutorialninja.demo.pages.MyAccountPage.verifyTheTextMyAccount(MyAccountPage.java:81) at com.tutorialninja.demo.steps.MyAccountSteps.iGetAAccountText(MyAccountSteps.java:119) at ?.I get a account text "My Account"(file:///C:/Users/Admin/IdeaProjects/tutorialninja-sw-6/src/test/resources/features/myaccountstest.feature:48) * Not displayable characters are replaced by '?'. </pre>		
9	And I click on my account link	SKIPPED	0.000 s
10	And I call the method select my account option and pass parameter "Logout"	SKIPPED	0.000 s
11	Then I get a logout text "Logout"	SKIPPED	0.000 s
12	Then I click on continue logOut button	SKIPPED	0.000 s
	AFTER - com.tutorialninja.demo.steps.Hooks.tearDown(io.cucumber.java.Scenario)	PASSED	0.808 s
	User should navigate to login and logout successfully		
			

Top menu test Feature

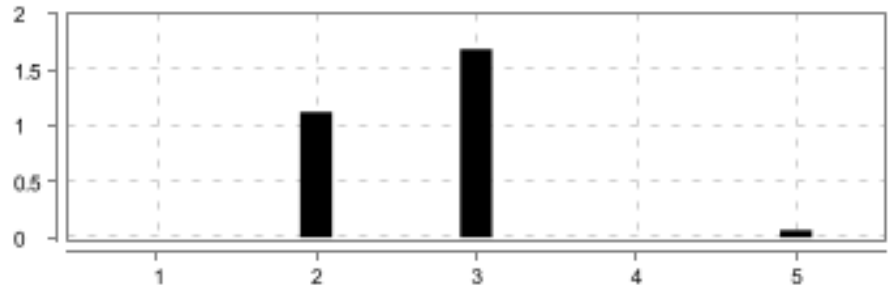

PASSED	DURATION - 30.944 s	Scenarios		Steps	
/ 10:17:15.237 pm // 10:17:46.181 pm /		Total - 3		Total - 15	
		Pass - 3		Pass - 15	
		Fail - 0		Fail - 0	
		Skip - 0		Skip - 0	

User should navigate to Desktops page successfully

<div>PASSED</div> <div>DURATION - 12.245 s</div>		<div>Steps</div> <div>Total - 5</div> <div>Pass - 5</div> <div>Fail - 0</div> <div>Skip - 0</div>	
<div>/ 10:17:15.237 pm // 10:17:27.482 pm /</div>			
<div>Top menu test Feature</div>			
<div>@smoke @regression @sanity</div>			

#	Step / Hook Details	Status	Duration
1	Given I am on homepage	PASSED	0.000 s
2	When I click on Desktops tab	PASSED	0.193 s
3	And I call selectMenu and pass all desktop "Show AllDesktops"	PASSED	3.295 s
4	And I should navigate to desktop page	PASSED	0.000 s
5	Then I should get desktop text ike "Desktops"	PASSED	0.070 s

User should navigate to Laptops and Notebooks page successfully

<div>PASSED</div> <div>DURATION - 10.437 s</div>	<div></div>	<div>Steps</div> <div>Total - 5</div> <div>Pass - 5</div> <div>Fail - 0</div> <div>Skip - 0</div>	<div></div>
<div>/ 10:17:27.491 pm // 10:17:37.928 pm /</div>			
<div>Top menu test Feature</div>			
<div>@regression @sanity</div>			

#	Step / Hook Details	Status	Duration
1	Given I am on homepage	PASSED	0.000 s
2	When I click on Laptop and Notebooks tab	PASSED	1.124 s
3	And I call selectMenu and pass all laptop and notebook "Show AllLaptops & Notebooks"	PASSED	1.686 s
4	And I should navigate to laptop and notebook page	PASSED	0.000 s
5	Then I should get laptop and notebook text like "Laptops & Notebooks"	PASSED	0.064 s

User should navigate to Components page successfully

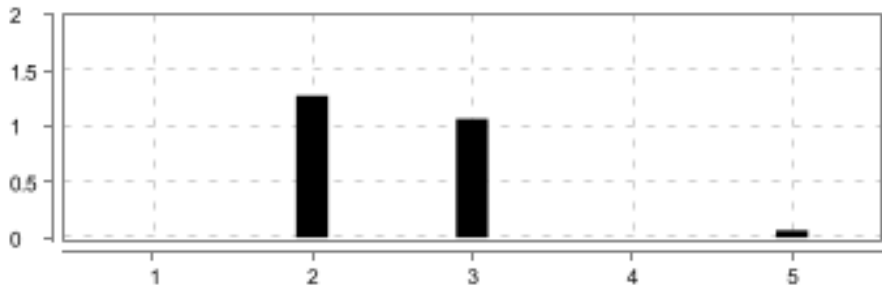
PASSED

DURATION - 8.240 s

/ 10:17:37.941 pm // 10:17:46.181 pm /

Top menu test Feature

@regression



Step	Status	Duration (s)
1	PASSED	0.001
2	PASSED	1.275
3	PASSED	1.067
4	PASSED	0.001
5	PASSED	0.065


Steps

Total - 5

Pass - 5

Fail - 0

Skip - 0



#	Step / Hook Details	Status	Duration
1	Given I am on homepage	PASSED	0.001 s
2	When I click on Components tab	PASSED	1.275 s
3	And I call selectMenu and pass all components "Show AllComponents"	PASSED	1.067 s
4	And I should navigate to Components page	PASSED	0.001 s
5	Then I should get components like "Components"	PASSED	0.065 s