

pdfcairo terminal test
gnuplot version 5.4.2

show ticscale

filled polygons:



left justified

centre+d text

right justified


true vs. estimated text dimensions

12345678901234567890

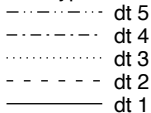
Enhanced text: x_0^{n+1}

Bold *Italic*

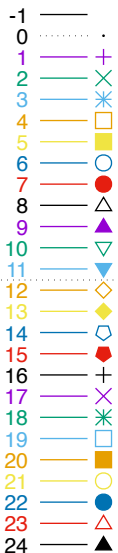
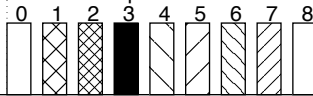
linewidth



dashtype



pattern fill



rotated ce+ntred text
rotate by +45
rotate by -45