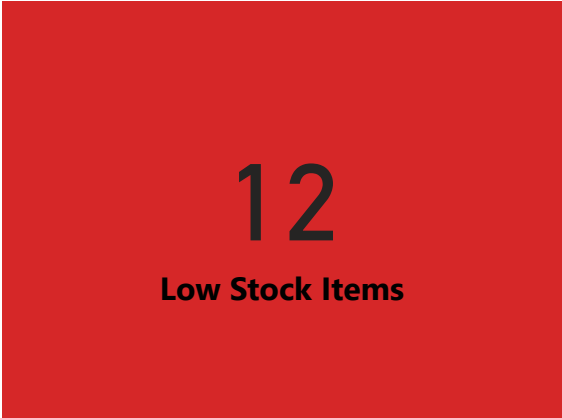
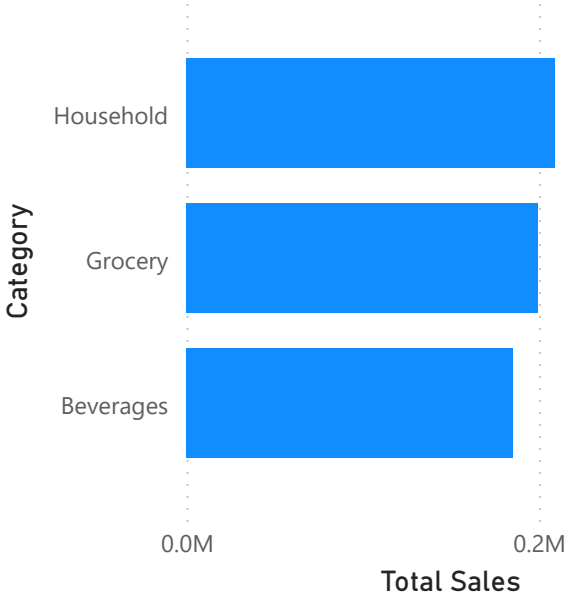


Executive Overview



Total Sales by Category



Sum of Profit by Store_Name



Inventory & Supply Chain

Category

- ☐ Beverages
- ☐ Grocery
- ☐ Household

| Product_Name | Sum of Stock_On_Hand | Stock_Status |
|--------------|----------------------|--------------|
| Product 12 | 1267 | Normal |
| Product 3 | 1109 | Normal |
| Product 7 | 999 | Normal |
| Product 18 | 954 | Normal |
| Product 15 | 913 | Normal |
| Product 14 | 844 | Normal |
| Product 24 | 840 | Normal |
| Product 10 | 744 | Normal |
| Total | 14256 | |

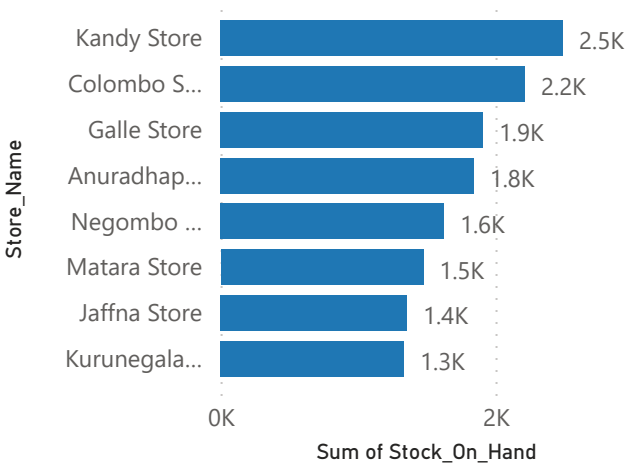
Store_Name

- ☐ Anuradhapura Store
- ☐ Colombo Store
- ☐ Galle Store
- ☐ Jaffna Store
- ☐ Kandy Store

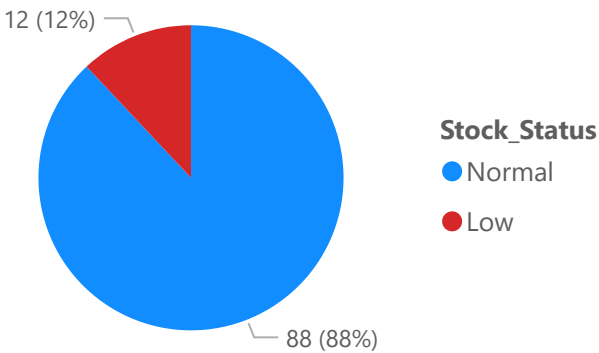
Supplier On-Time Delivery %



Stock by Store



Stock Status Distribution





Total Sales, Total Profit and Sum of Stock_On_Hand by City

