

HR ANALYTICS DASHBOARD

Human
Resources

Research &
Development

Sales

Attrition by gender

Male

767

Female

489

Count of
Employees

1470

Attrition Count

237

Attrition Rate

16.1%

Employee Avg
Age

37

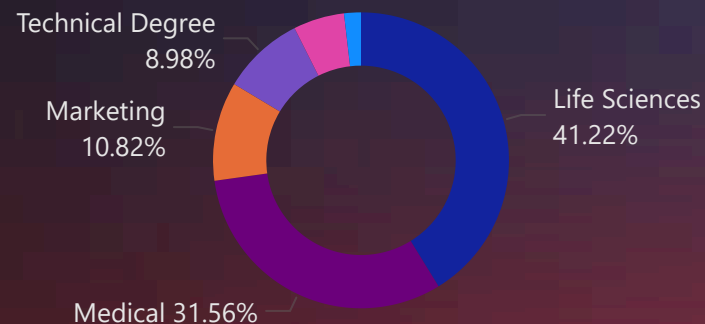
Employee Avg
Income

6.5K

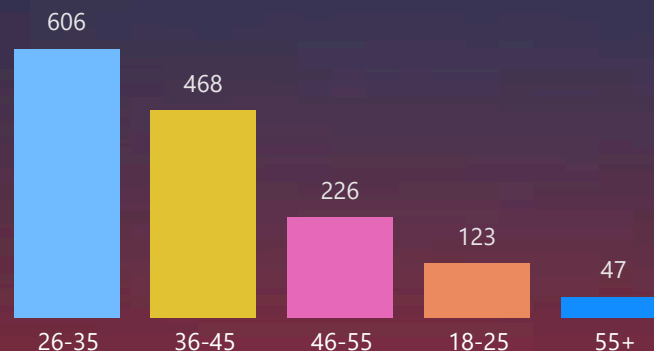
Employee Avg
Age

7.0

Attrition by Education

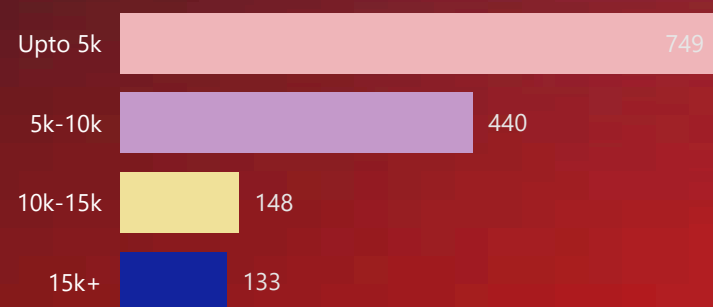


Attrition by Age

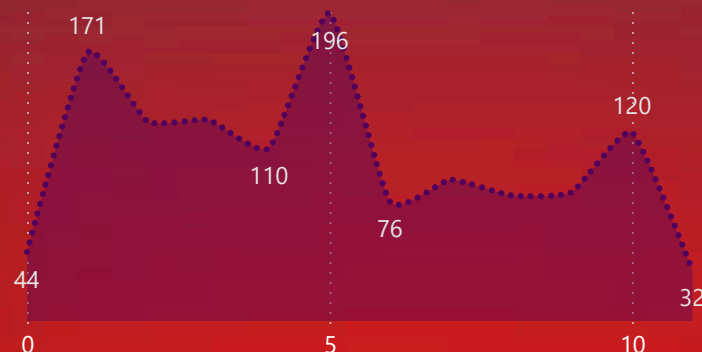


JobRole	1	2	3	4	Total
Healthcare Representative	2	2	1	4	9
Human Resources	5	2	3	2	12
Laboratory Technician	20	8	21	13	62
Manager	1	2	1	1	5
Manufacturing Director	2	2	4	2	10
Research Director	0	1	1	0	2
Research Scientist	13	10	15	9	47
Sales Executive	16	9	18	14	57
Sales Representative	7	10	9	7	33
Total	66	46	73	52	237

Attrition by Age



Attrition by Years at company



Attrition by Job Role

