


desktop_windows



- [dashboard](#)
- [bug_report](#)
- [track_changes](#)

CARES Test Report

[Feb 01, 2024 01:52:49](#)

[warning.Status](#)

- [Fail cancel](#)
-
- [Clear Filters clear](#)

close Clear

[track_changes](#) Dashboard

[search](#) Search

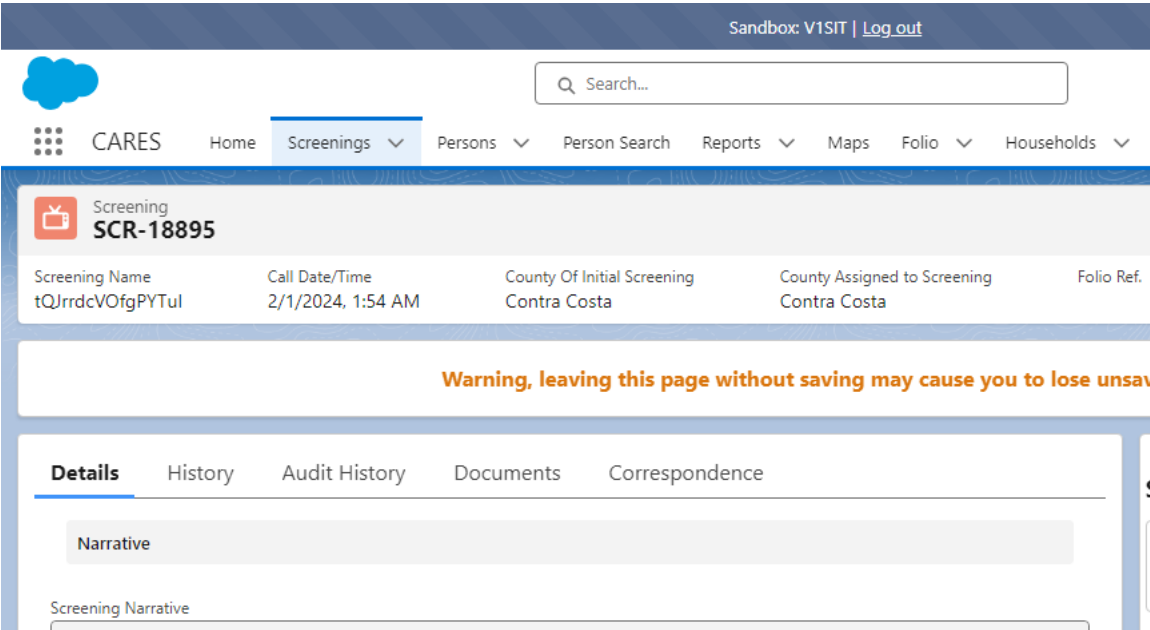
Search Tests...

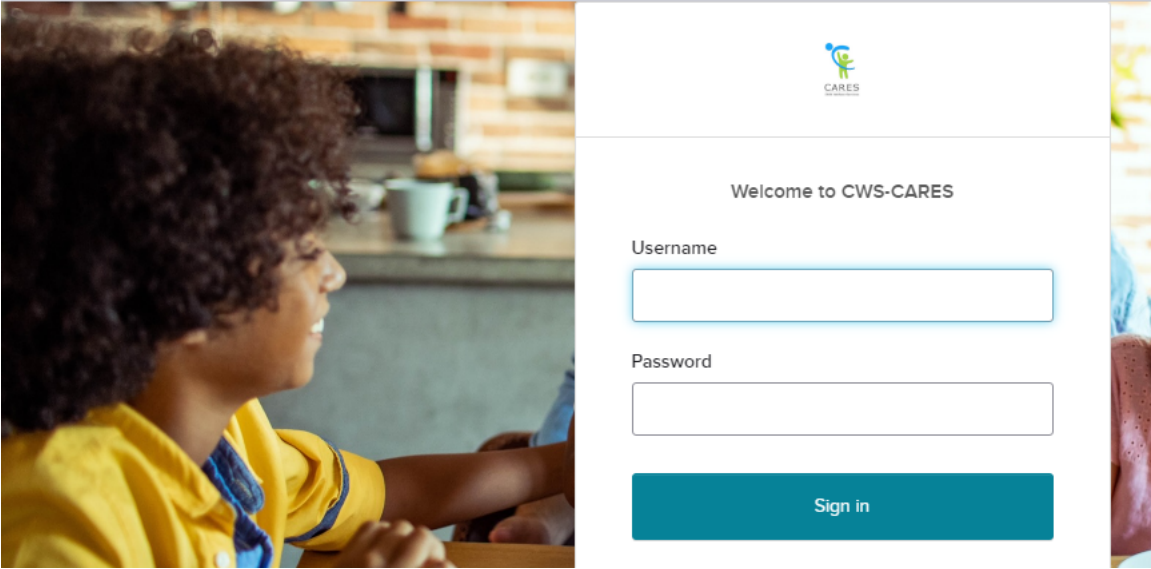
Tests

0 test(s) passed
1 test(s) failed, 0 skipped
Timeline (seconds)

- CARESV1-767_4771 Part-1 Verify System should delete the related CSEC if the unvalidated Screening Person is deleted by the Hotline Worker/Supervisor
Feb 01, 2024 01:52:49 fail
Feb 01, 2024 01:52:49 Feb 01, 2024 01:59:01 0h 6m 11s+965ms

Status	Timestamp	Details
check_circle	1:53:02 AM	Application is in Login Page
check_circle	1:53:05 AM	Application is in Login Page
check_circle	1:53:26 AM	i logged in as 'StaffContraCosta' for V1 application
check_circle	1:53:31 AM	verify i am on Home page
check_circle	1:53:39 AM	i navigate to Screenings page
check_circle	1:54:02 AM	i select Current Screenings list view on Screenings page
check_circle	1:54:08 AM	i verify column names in Current Screenings list view on Screenings page
check_circle	1:54:12 AM	i click 'New' button
check_circle	1:55:15 AM	i enter Initial screening information details
check_circle	1:55:23 AM	i click Save and Proceed on Initial Screening Information step
check_circle	1:55:28 AM	i set page to view screening
info_outline	1:55:30 AM	Screening ID: SCR-18895
check_circle	1:55:30 AM	i capture SCR ID from view screening page
check_circle	1:55:34 AM	i capture screening url from view screening page
check_circle	1:55:41 AM	i enter person 1 deatils with role as 'Alleged Victim' in Screening
check_circle	1:55:46 AM	i scroll to Down by 200 pixels
check_circle	1:55:53 AM	i click Save and Proceed on Add Persons step
check_circle	1:55:58 AM	i scroll to down by 300 pixels
check_circle	1:56:01 AM	i click 'relatedListScreeningPersons' element
check_circle	1:56:10 AM	i refresh the page

Status	Timestamp	Details
check_circle	1:56:19 AM	i capture record number 1 of Screening Person column from related Screening Persons table of Screening Persons page
check_circle	1:56:47 AM	i click saved record of Screening Person column from Screening Persons page
check_circle	1:56:55 AM	i refresh the page
check_circle	1:56:59 AM	i click 'Validate Person' button
check_circle	1:57:02 AM	i click 'Search' button
check_circle	1:57:06 AM	i click 'New Person' button
check_circle	1:57:23 AM	i select 'Male' value in Sex at Birth dropdown
check_circle	1:57:32 AM	i click Save
check_circle	1:57:40 AM	i refresh the page
check_circle	1:57:51 AM	i navigate to current screening using url
		Screenshot
		
check_circle	1:58:00 AM	i refresh the page
check_circle	1:58:03 AM	i click 'Add Person(s)' link
check_circle	1:58:08 AM	i scroll to Down by 300 pixels
check_circle	1:58:39 AM	i verify 'Delete' button is not present on page
check_circle	1:58:54 AM	i click on Log Out
cancel	1:59:01 AM	i logged in as Riverside TriggerTable
cancel	1:59:01 AM	org.openqa.selenium.NoSuchElementException

Status	Timestamp	Details
		Screenshot
		<div>In order to log in to CARES, you should connect through the office network or the</div> <div></div>
cancel	1:59:01 AM	

check_circle cancel cancel error warning redo clear

[search Search](#)

Search Tests...

- org.openqa.selenium.NoSuchElementException 1

Timestamp	TestName	Status
Feb 01, 2024 01:52:49	CARESV1-767_4771 Part-1 Verify System should delete the related CSEC if the unvalidated Screening Person is deleted by the Hotline Worker/Supervisor	org.openqa.selenium.NoSuchElementException

Dashboard

Tests
1
Steps
0
Start
Feb 01, 2024 01:52:49
End
Feb 01, 2024 01:59:02
Time Taken
0h 6m 13s+52ms
Environment

Name	Value
OS Name	Windows Server 2019
User Name	himanshu.vyas
Host Name	WSAMZN-PU96AI5C