

Chinmay Advisory Private Limited - Official Website

A professional business consultancy website for Chinmay Advisory Private Limited, located in Ahmedabad, Gujarat. This website showcases our comprehensive business solutions including process automation, financial consultancy, and digital transformation services.



Company Information

Chinmay Advisory Private Limited

507, Maple Trade Centre

SAL Hospital Road

Thaltej, Ahmedabad - 380059

Gujarat, India



Phone: +91 97370 45191



Email: chinmayadvisory@gmail.com



Features

- **Modern Responsive Design** - Works perfectly on all devices
- **Professional Business Layout** - Clean, trust-building design
- **Service Showcase** - Detailed presentation of all business services
- **Contact Form** - Lead capture with service selection
- **Local SEO Optimized** - Targeted for Ahmedabad/Gujarat market
- **Fast Loading** - Optimized for performance
- **Mobile-First** - Designed for mobile users



Services Offered

1. **Process Automation** - Streamline administrative processes
2. **Social Media Marketing Automation** - Automated digital marketing
3. **MIS Reports Generation** - Real-time business insights
4. **Financial Consultancy** - Expert financial guidance
5. **Accounting Automation** - Modern bookkeeping solutions
6. **Inventory Management** - Smart tracking and optimization



Project Structure

chinmay-advisory-website/

- |— index.html # Main HTML file
- |— styles.css # CSS styling
- |— script.js # JavaScript functionality
- |— README.md # This file

Quick Start

Local Development

1. Download all files to a folder
2. Open `index.html` in any web browser
3. The website will load locally

Deployment Options

Option 1: Netlify (Recommended)

1. Visit netlify.com
2. Drag and drop the project folder
3. Your site goes live instantly
4. Free subdomain provided

Option 2: GitHub Pages

1. Create a GitHub repository
2. Upload all files
3. Enable GitHub Pages in settings
4. Access via `username.github.io/repository-name`

Option 3: Traditional Hosting

1. Purchase web hosting
2. Upload files via FTP to `public_html` folder
3. Configure domain if needed

Contact Form Setup

The contact form currently shows alert messages. For production:

Formspree Integration (Recommended)

1. Sign up at formspree.io
2. Create a new form
3. Update the form action in `index.html`:

html

```
<form action="https://formspree.io/f/YOUR_FORM_ID" method="POST">
```

Netlify Forms (if using Netlify)

Add `netlify` attribute to the form:

html

```
<form netlify id="contactForm">
```

Customization

Colors

Update brand colors in `styles.css`:

css

```
/* Primary brand color (blue) */
```

```
--primary-color: #2c5aa0
```

```
/* Accent color (orange) */
```

```
--accent-color: #ff6b35
```

Logo

Replace text logo with image in `index.html`:

html

```
<div class="nav-logo">
```

```






```

```
</div>
```

Content Updates

- Company information: Update contact details in HTML
- Services: Modify service descriptions as needed
- About section: Update company story and statistics

Mobile Responsiveness

-  Responsive grid layouts
-  Mobile navigation menu
-  Touch-friendly buttons
-  Optimized typography
-  Fast mobile loading

SEO Features

- **Meta Tags** - Proper title and descriptions
- **Heading Structure** - Semantic H1, H2, H3 tags
- **Local SEO** - Ahmedabad/Gujarat keywords
- **Clean URLs** - SEO-friendly structure
- **Fast Loading** - Performance optimized




Analytics Setup



Add Google Analytics before `</head>` in `index.html`:

html

```
<script async src="https://www.googletagmanager.com/gtag/js?id=GA_TRACKING_ID"></script>
<script>
  window.dataLayer = window.dataLayer || [];
  function gtag(){dataLayer.push(arguments);}
  gtag('js', new Date());
  gtag('config', 'GA_TRACKING_ID');
</script>
```

Browser Support

-  Chrome (Latest)
-  Firefox (Latest)
-  Safari (Latest)

-  Edge (Latest)
-  Mobile browsers

Pre-Launch Checklist

- ☐ Test contact form functionality
- ☐ Verify all contact information
- ☐ Check mobile responsiveness
- ☐ Test all navigation links
- ☐ Proofread all content
- ☐ Set up analytics (optional)
- ☐ Configure email handling

Technical Details

Dependencies

- **Font Awesome 6.0.0** - Icons
- **No JavaScript frameworks** - Vanilla JS only
- **No CSS frameworks** - Custom CSS

Performance

- **Lightweight** - Fast loading times
- **Optimized images** - Minimal image usage
- **Clean code** - Well-structured HTML/CSS/JS

Marketing Integration

Google My Business

Create a Google My Business listing for local SEO:

1. Visit business.google.com
2. Add your business details
3. Link to your website

Social Media

Update social media links in the footer:

html

```
<div class="social-links">  
  <a href="https://linkedin.com/company/chinmay-advisory"><i class="fab fa-linkedin"></i></a>  
  <a href="https://twitter.com/chinmayadvisory"><i class="fab fa-twitter"></i></a>  
  <a href="https://facebook.com/chinmayadvisory"><i class="fab fa-facebook"></i></a>  
</div>
```

Security Considerations

- **Form Validation** - Client-side validation included
- **HTTPS Ready** - Works with SSL certificates
- **No Sensitive Data** - No passwords or sensitive info stored
- **Clean Code** - No security vulnerabilities

Support & Maintenance

Regular Updates

- Update content quarterly
- Check for broken links monthly
- Monitor contact form submissions
- Update service offerings as needed

Troubleshooting

- **Contact form not working:** Check email service setup
- **Mobile menu not opening:** Check JavaScript loading
- **Styling issues:** Verify CSS file linking
- **Slow loading:** Optimize images and code

License


This website is proprietary to Chinmay Advisory Private Limited. Unauthorized reproduction or distribution is prohibited.

Technical Support

For technical support or modifications, contact:

Chinmay Advisory Private Limited

 chinmayadvisory@gmail.com

 +91 97370 45191

Last Updated: July 2025

Version: 1.0.0

Status: Production Ready 