

CONTACT ME

Address

Ung Van Khiem St, Binh
Thanh Dist, HCM City

Email

hkfuoc98@gmail.com

Phone

0968 238 992

Linkedin

<https://www.linkedin.com/in/phuoc-hoang-da/>

My Portfolio

<https://phuochuang.com/>

EDUCATION

Le Quy Don High School for the Gifted (Math Faculty)

Rank 1 12th-grade math (provincial)
2013 - 2016

Foreign Trade University Bachelor of Business Administration

Graduated (2016-2020)

Coursera

Data Analyst Professional Certificate

Authorized by IBM

Acquired on Jun 2022

SKILLS

*New comer in data analytics. Learn and
improve everyday*

Python: Clean, pre-process, visualize
data; deploy interactive dashboard
and automation app;

Understand math, build and evaluate
popular models

SQL: Able to write complicated query

Power BI: Able to create digestable,
suitable visualizations; New comer in
M and DAX

Excel: Proficient

English Communication: Fluent

Management Skills: Experienced

Mathematics and Analytical Skills:
Good

Phuoc, Hoang Kim

Apply for: Data Analyst Fresher/Junior

ABOUT ME

A humble, curious, and self-taught individual who's looking forward to a mid-career transition in "Data Analysis" field.

After working 3+ years with Cloud-based HRMS Implementation, I have some experience in managing project as a PL and become proficient in SQL.

WORK EXPERIENCE

VnResource Co Ltd | Go Vap Dist, HCM City

Project Leader

Apr 21 - Apr 22

Achievements:

-Support Honda Vietnam successfully implemented PMGM Cloud System
(vendor: E&Y Japan)

-Successfully built SRS Documents and Corporate with other teams to Go-live
HRMS Project for Long Son Petro

Job Responsibilities:

-Build, Review and Update Project Master Plan

-Build ad-hoc reports using SQL stored procedures as per request

HR Staffing Report

Turnover Rate of Employee Report

Evaluation Result Summary Report

Monthly Payroll Table, Overtime Summary Chart...etc

Project Engineer

Oct 18 - Mar 21

Achievements:

-Go-live HRMS Project for Trax Apparel Cambodia

-Get proficient in HRMS System and SQL

Job Responsibilities:

-Build software testcases

-Evaluate requirements and configure software

-Conduct User-Acceptance Testing

-Make Ad-hoc reports (SQL Stored Procedures)

OBJECTIVES

Short-term goal:

-Before end of Aug 22, acquire new job as a DA

-Before end of year 2024, progress as a DA Senior

Long-term goal:

-Discover suitable career path in data analytics field

-Having good leadership and helping newcomer in data analysis/ science

REFERENCES

HUNG, NGUYEN

SEO Associate

Phone: Provided per request

Email : Provided per request

PHUONG, TRAN

PROJECT LEADER

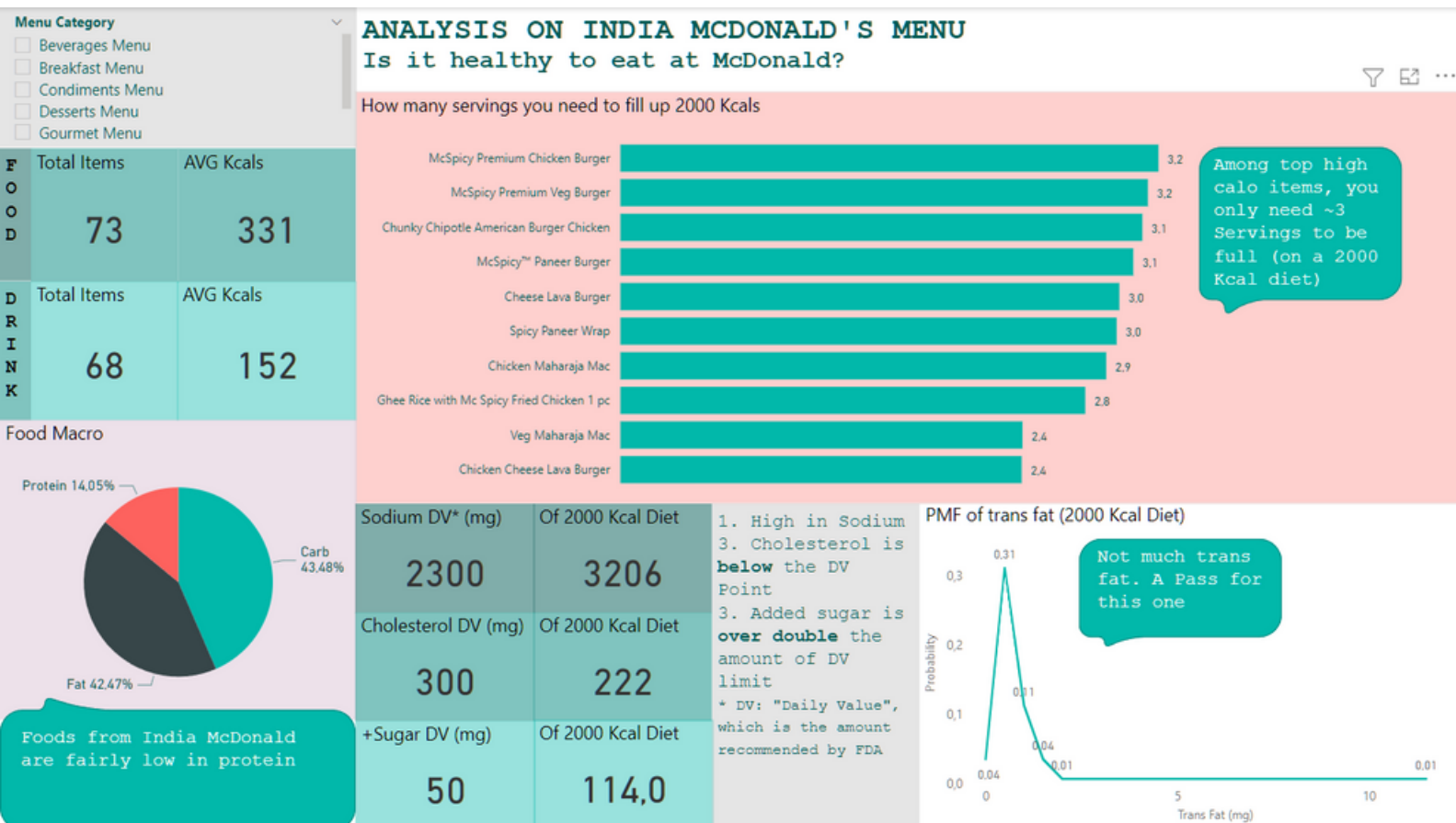
Phone: Provided per request

Email : Provided per request

I BUILD DIGESTIBLE REPORTS USING POWER BI

McDonald's India : Menu Nutrition Dataset

1. Dataset: <https://www.kaggle.com/datasets/deepcontractor/mcdonalds-india-menu-nutrition-facts>
2. Tool:
 - Power BI Packages
3. [Download PDF & Power BI File here](#)



PROJECT #1: MODEL TRAINING AND AUTOMATION

This project is part of my portfolio content on: <https://phuochuong.com>

1. Dataset: <https://datahack.analyticsvidhya.com/contest/practice-problem-loan-prediction-iii/>

2. Learning Objectives:

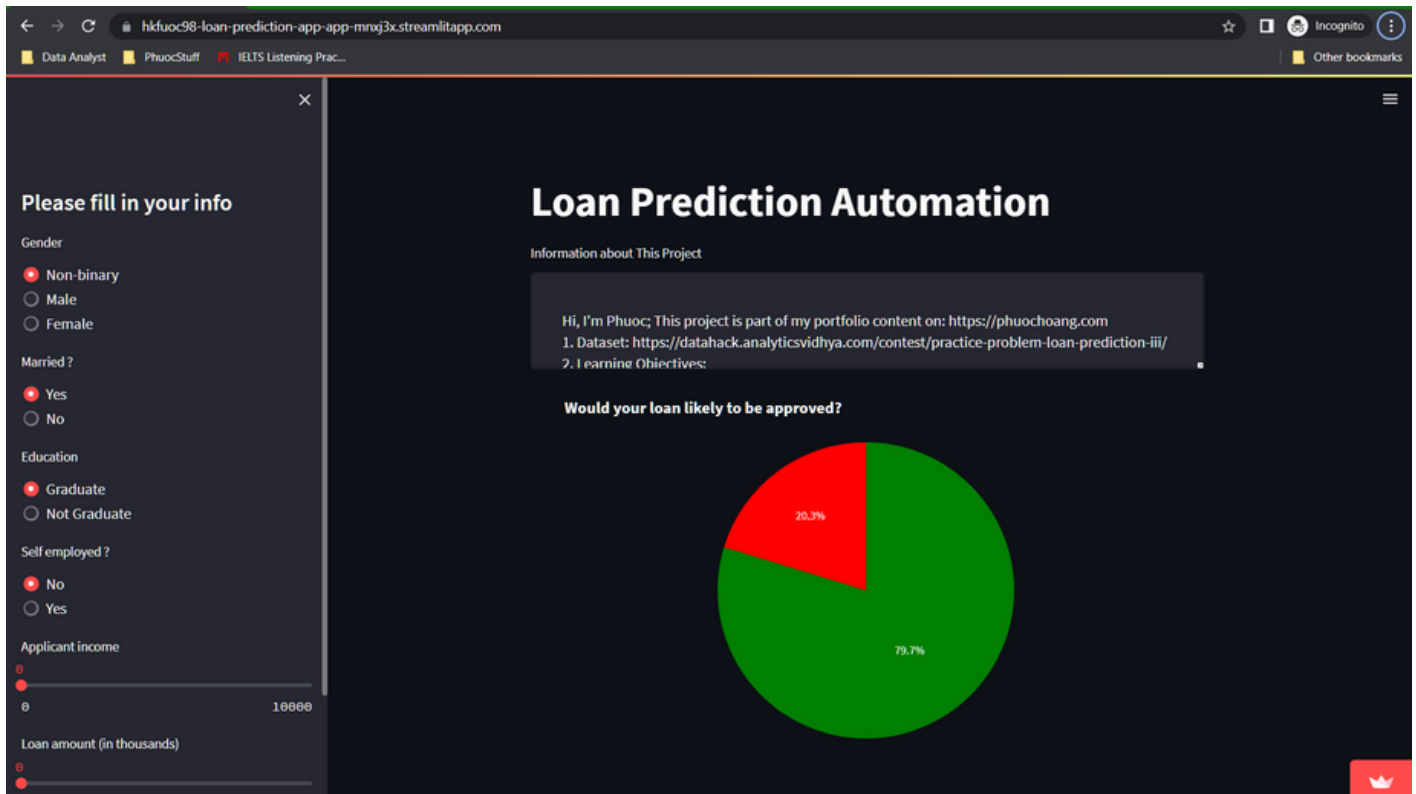
- Solve binary classification problem
- Build an app to automate process

3. About final model:

- Model: Logistic Regression
- Preprocessing: One-hot Encoding for categorical data;

Use KNN to fill in missing data; Select 8 best features

Access this App: <https://hkfuoc98-loan-prediction-app-app-mnxj3x.streamlitapp.com/>



PROJECT #2: INTERACTIVE DASHBOARD

This project is part of my portfolio content on: <https://phuochuong.com>

1. Dataset: <https://www.kaggle.com/datasets/ruchi798/data-science-job-salaries>

2. Learning Objectives: Build an interactive dashboard with plotly express; Host with streamlit

Access this App: <https://hkfuoc98-data-science-salary-dashboard-app-476kb6.streamlitapp.com/>

Interactive Dashboard about Salary in Data Science

Information about This Project

Hi, I'm Phuoc; This project is part of my portfolio content on: <https://phuochuong.com>
Dataset: <https://www.kaggle.com/datasets/ruchi798/data-science-job-salaries>
Learning Objectives: Build an interactive dashboard with plotly express; Host with streamlit

Select the Job

All

Select the Job

2020 × 2021 × 2022 ×

Average Salary in k\$

112.3

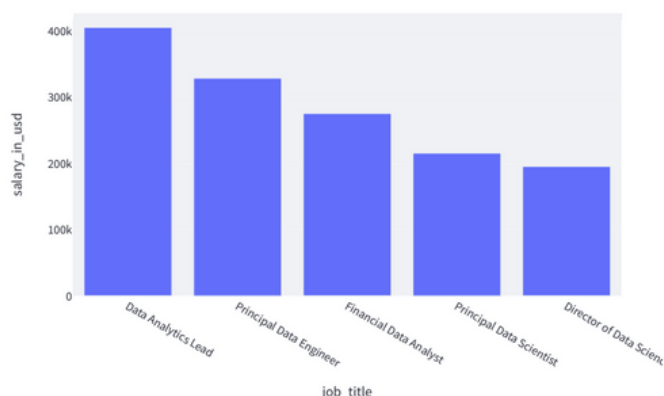
Average Work Done Remotely %

70.92

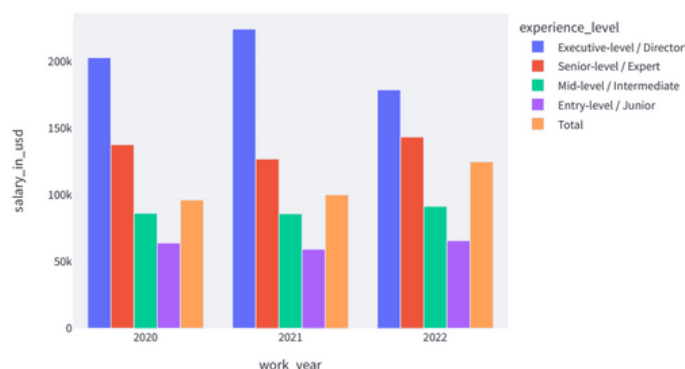
Most of Employees from

US

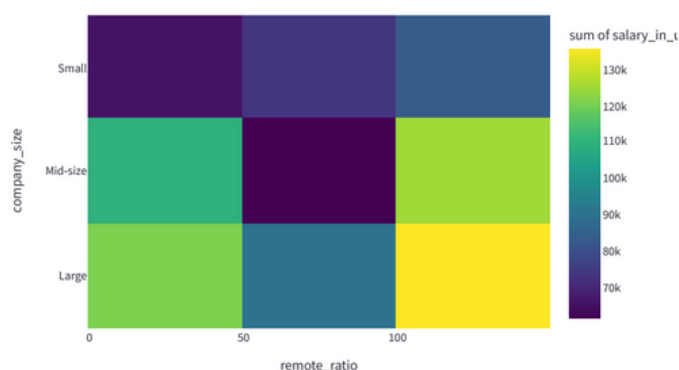
Top 5 Highest income Job Titles



Salary by Level over Pried from 2020-2022



Salary Distributed by Remote Ratio and Company Size



Detailed Data View

	work_year	experience_level	emp	job_title	salary_in_usd	emp	remc	comp	company_size
0	2020	Mid-level / Intermediate	FT	Data Scientist	79833	DE	0	DEU	Large
1	2020	Senior-level / Expert	FT	Machine Learning Scientist	260000	JP	0	JPN	Small
2	2020	Senior-level / Expert	FT	Big Data Engineer	109024	GB	50	GBR	Mid-size
3	2020	Mid-level / Intermediate	FT	Product Data Analyst	20000	HN	0	HND	Small