



RStudio® makes data analysis with R easier and provides powerful tools for publishing and sharing.

RStudio Connect

RStudio Connect is a new publishing platform for the work your teams create in R. Share **Shiny applications, R Markdown reports, plumber APIs, dashboards, plots**, and more in one convenient place. Bring the power of data science to your entire enterprise.

RStudio Connect isn't just for R users. Now anyone or any application can interact with custom built analytical data products developed by R users without having to program in R themselves. Team members can receive updated reports which can be rebuilt and distributed on a scheduled basis. Production systems can call out to R through REST APIs.

Users of the RStudio IDE can publish content to RStudio Connect with the click of a button and immediately be able to manage that content from a user-friendly web application: setting access controls and performance settings, tagging content, and viewing logs.

RStudio Connect is on-premises software that you can install on a server behind your firewall ensuring that your data and R applications never have to leave your organization's control.

Push-Button Publishing

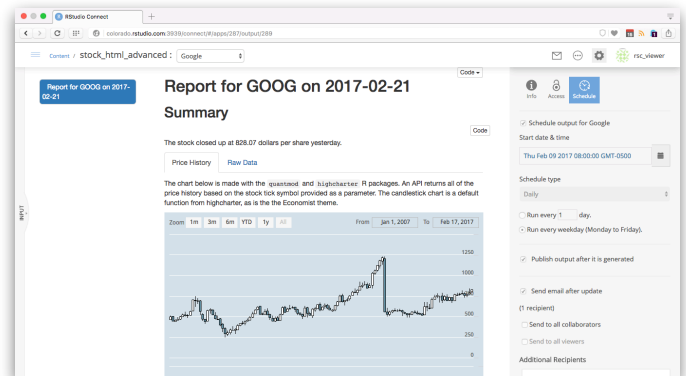
Click 'Publish' to send your work to RStudio Connect from RStudio Desktop, RStudio Server, or RStudio Server Pro. RStudio Connect supports just about any static or dynamic content your team can create in R.

Self-Managed Content

Give your R users control of the work they share. With RStudio Connect they can see what they've published, decide who should be able to view and collaborate on it, tune performance, schedule updates, view logs of their R processes and more.

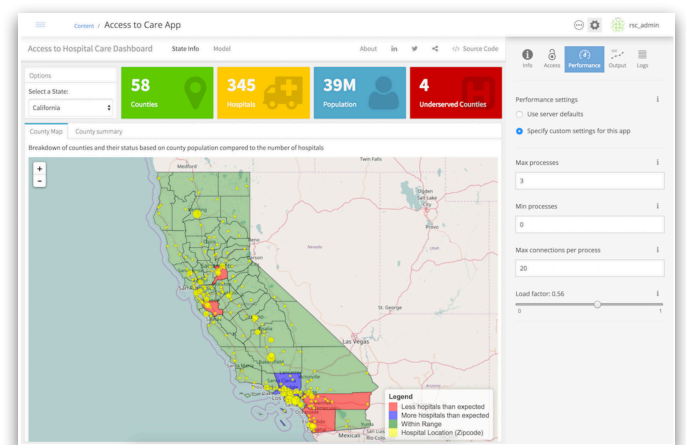
Scheduled Updates & Distribution

Schedule your R Markdown reports to run automatically or even distribute the latest version by email to your teams.



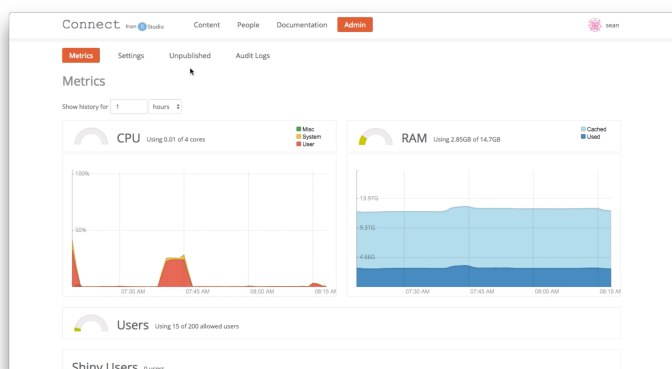
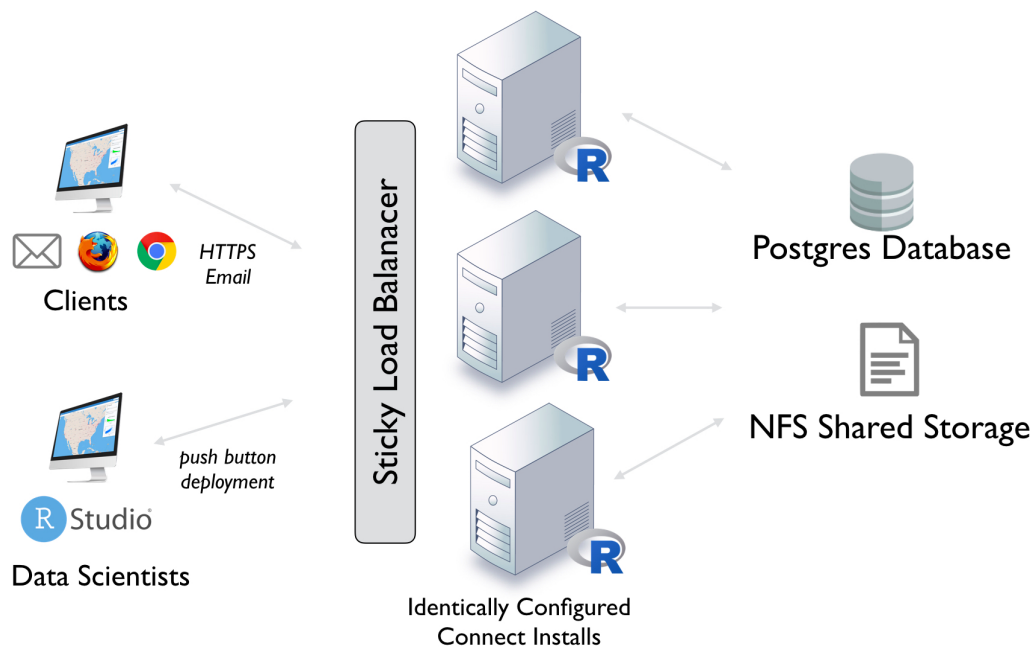
Enterprise Security

Keep control of your data and who has access. Work with your organization's preferred identity security, including LDAP/Active Directory, Google OAuth, PAM, proxied authentication, or an internal username/password database.



RStudio Connect Configuration

RStudio Connect runs on Linux servers and requires R to be installed first. RStudio Connect can be run on a single server or a cluster. RStudio Connect's hardware specifications will depend on the number and type of applications, documents, APIs, and analysis running on the server.



Standard specifications for a production server might range from 8-16 cores and 32-128 GB of RAM. Some workloads may require substantially larger servers. We recommend consulting with the R programmers in your organization to determine the required resources. Load balancing and high availability are available.

About RStudio

RStudio provides open source and enterprise-ready professional software for the R community. We are inspired by the people who use our products to understand and improve the world through data analysis.

"At AdRoll, we have used the open source version of Shiny Server for years to great success but deploying apps always served as a barrier for new users. With RStudio Connect's push button deployment from the RStudio IDE, the number of shiny devs has grown tremendously both in engineering and across teams completely new to shiny like finance and marketing. It's been really powerful for those just getting started to be able to go from developing locally to sharing apps with others in just seconds."

- Bryan Galvin, Senior Data Scientist, AdRoll