

Public Address

Your BitBillz™ Paper Wallet


This is the public address for your BitBillz™ paper wallet. It is identical to the one on the bill and can be used to add funds and check the balance if you want to keep the tamper-evident envelope sealed.

A serial number matching the one at the bottom-left corner will be found on the back of the bill.

Owner: _____

Amount: _____

Serial #



Public Address

Your BitBillz™ Paper Wallet


This is the public address for your BitBillz™ paper wallet. It is identical to the one on the bill and can be used to add funds and check the balance if you want to keep the tamper-evident envelope sealed.

A serial number matching the one at the bottom-left corner will be found on the back of the bill.

Owner: _____

Amount: _____

Serial #



Public Address

Your BitBillz™ Paper Wallet


This is the public address for your BitBillz™ paper wallet. It is identical to the one on the bill and can be used to add funds and check the balance if you want to keep the tamper-evident envelope sealed.

A serial number matching the one at the bottom-left corner will be found on the back of the bill.

Owner: _____

Amount: _____

Serial #



Public Address

Your BitBillz™ Paper Wallet


This is the public address for your BitBillz™ paper wallet. It is identical to the one on the bill and can be used to add funds and check the balance if you want to keep the tamper-evident envelope sealed.

A serial number matching the one at the bottom-left corner will be found on the back of the bill.

Owner: _____

Amount: _____

Serial #



Public Address

Your BitBillz™ Paper Wallet


This is the public address for your BitBillz™ paper wallet. It is identical to the one on the bill and can be used to add funds and check the balance if you want to keep the tamper-evident envelope sealed.

A serial number matching the one at the bottom-left corner will be found on the back of the bill.

Owner: _____

Amount: _____

Serial #



Public Address

Your BitBillz™ Paper Wallet


This is the public address for your BitBillz™ paper wallet. It is identical to the one on the bill and can be used to add funds and check the balance if you want to keep the tamper-evident envelope sealed.

A serial number matching the one at the bottom-left corner will be found on the back of the bill.

Owner: _____

Amount: _____

Serial #



Public Address

Your BitBillz™ Paper Wallet


This is the public address for your BitBillz™ paper wallet. It is identical to the one on the bill and can be used to add funds and check the balance if you want to keep the tamper-evident envelope sealed.

A serial number matching the one at the bottom-left corner will be found on the back of the bill.

Owner: _____

Amount: _____

Serial #



Public Address

Your BitBillz™ Paper Wallet

This is the public address for your BitBillz™ paper wallet. It is identical to the one on the bill and can be used to add funds and check the balance if you want to keep the tamper-evident envelope sealed.

A serial number matching the one at the bottom-left corner will be found on the back of the bill.

Owner: _____

Amount: _____

Serial #