

# Food and Beverage Sales Analysis Dashboard

Total Revenue

\$17.91M

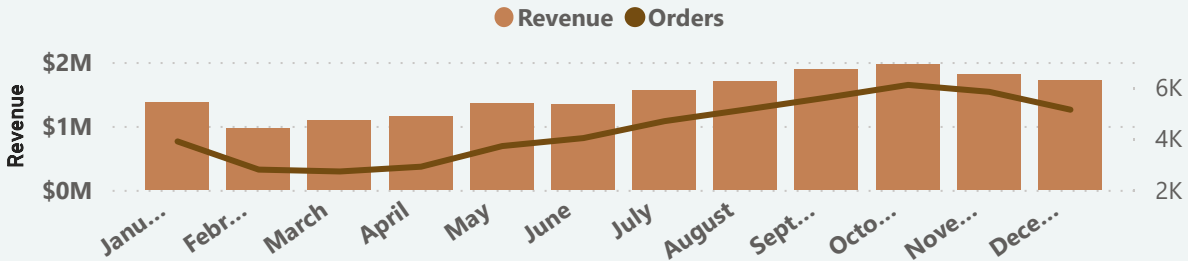
Average Ticket Price (ATP)

\$340.73

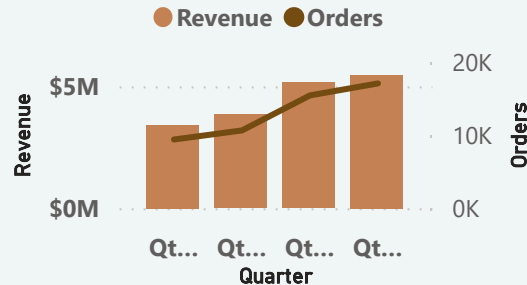
Total Orders

52.56K

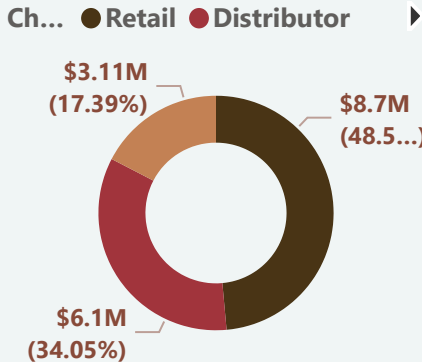
Revenue and Orders by Month



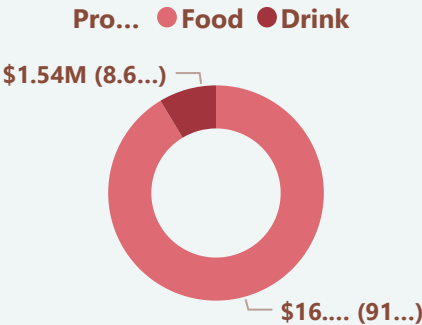
Revenue and Orders by Quarter



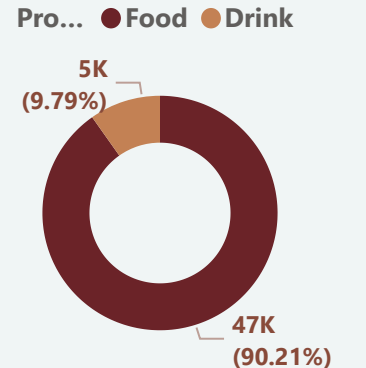
Revenue by Channel



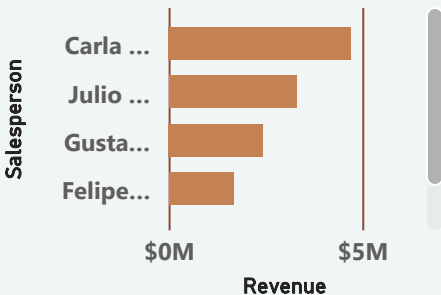
Revenue by ProductCategory



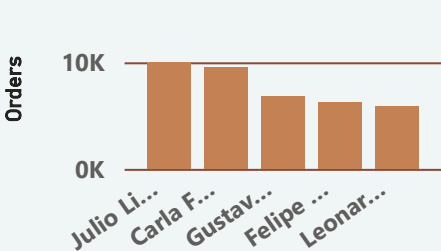
Orders by ProductCategory



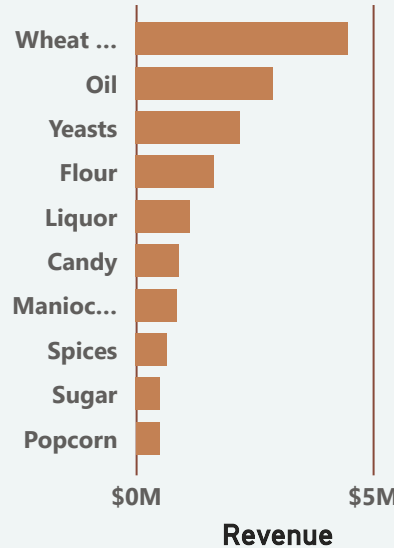
Revenue by Salesperson



Orders by Salesperson



Revenue by ProductGroup



Salesperson	Orders	ATP	Revenue
Mateus Costa	2767	\$283.79	\$7,85,240.57
Leonardo Cardoso	5901	\$272.45	\$16,07,711.70
Kaua Araujo	2429	\$338.17	\$8,21,424.61
Julio Lima	10022	\$329.42	\$33,01,482.32
Julieta Gomes	99	\$263.17	\$26,053.51
Julia Silva	2973	\$219.33	\$6,52,072.53
Isabella Sousa	1772	\$491.14	\$8,70,301.84
Gustavo Gomes	6790	\$360.40	\$24,47,136.24
Gustavo Barros	2497	\$265.99	\$6,64,172.30
Felipe Goncalves	6285	\$266.72	\$16,76,337.10
Estevan Souza	1455	\$240.48	\$3,49,897.22
Carla Ferreira	9570	\$491.89	\$47,07,402.55
Total	52560	\$340.74	\$1,79,09,232.49