



**brand style guide**

# SUMMARY

The Logo included two components: my name “Hien” as the logo and the text selection icon. It’s a way to highlight myself and my brand.

HIEN

After select name



TABLE OF CONTENT

Summary	page 2
Colors	page 4
Logo	page 5
Typography	page 9

# COLORS


<b>Black</b>  Pantone: BLACK C CMYK: 0, 0, 0, 100 RGB: 0, 0, 0 HEX: #000000	<b>White</b>  CMYK: 0, 0, 0, 0 RGB: 255, 255, 255 HEX: #FFFFFF
--	--

## Logo's colors

<b>Reflex Blue XGC</b>  Pantone: 2370 C CMYK: 100, 100, 11, 3 RGB: 38, 38, 135 HEX: #262687	<b>Lime</b>  Pantone: 2271 C CMYK: 63, 0, 100, 0 RGB: 0, 255, 0 HEX: #00FF00	<b>Vivid Pink</b>  Pantone: 807 C CMYK: 27, 82, 0, 0 RGB: 255, 2, 255 HEX: #FF02FF	<b>Aqua</b>  Pantone: 311 C CMYK: 52, 0, 13, 0 RGB: 0, 255, 255 HEX: #00FFFF
--	---	---	---

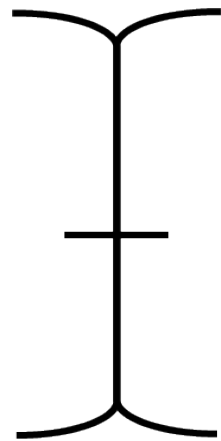
## Brand's secondary colors

LOGO



The logo has clear spacing around it as shown here. A minimum of 2x space should be used.

# LOGO




The text selection icon is placed  
1/2 of the text logo's height.

The color of the icon is the same  
as the selection's color


Height = 2x  
Line weight = 1px

LOGO



Color Variations

# LOGO




Don't skew, distort or rotate




Don't use the Logo over a photo



Don't use other colors other than the primary colors



Don't remove the graphics



Don't use the background color that will clash with the logo's color



Don't add shadow to the logo

## Proper Usages



# TYPOGRAPHY

RALEWAY LIGHT  
raleway light

A B C D E F G H I J K L M N O P Q R S T U V W X Y Z  
a b c d e f g h i j k l m n o p q r s t u v w x y z

Primary font

MOHAVE BOLD  
mohave bold

A B C D E F G H I J K L M N O P Q R S T U V W X Y Z  
a b c d e f g h i j k l m n o p q r s t u v w x y z

Logo's font

