

HR ANALYSIS

Overview

Total Employees

1480

Employee Attrition

238

Attrition Rate

16,1%

Avg Salary per Month

14,30K

Avg Age

36,92

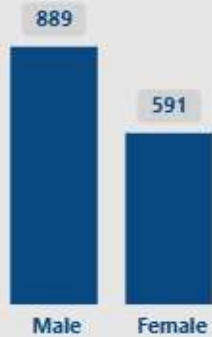
Avg Years At Company

7,01

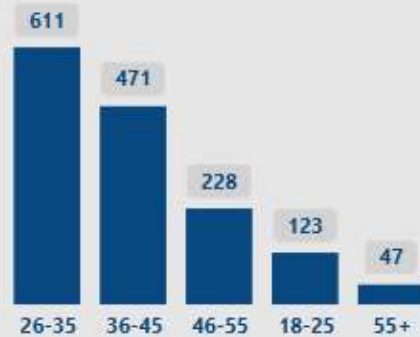
Attrition Overview

Details

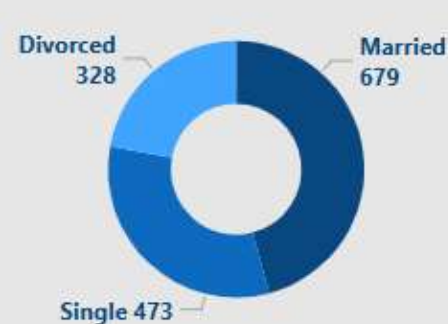
Total Employees by Gender



Total Employees by Age Group



Total Employees by Marital Status



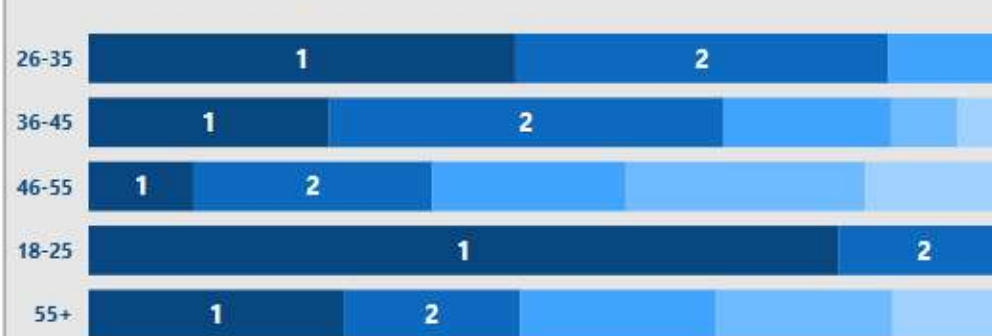
Total Employees by Department



Total Employees by Education Fields



Total Employees by Age Group and Job Level



Avg Monthly Rate by Age Group

