

Cucumber PDF Report

Jun 8, 2023, 2:38:23 PM

Start : Jun 08, 2:37:12.081 PM

End : Jun 08, 2:38:21.873 PM

Duration : 1 m 9.792 s

Features

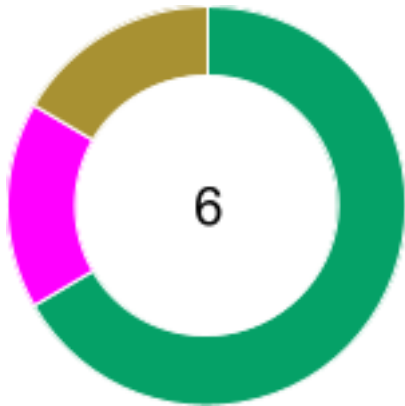
Scenarios

Steps

PASSED - 0
FAILED - 1
SKIPPED - 0

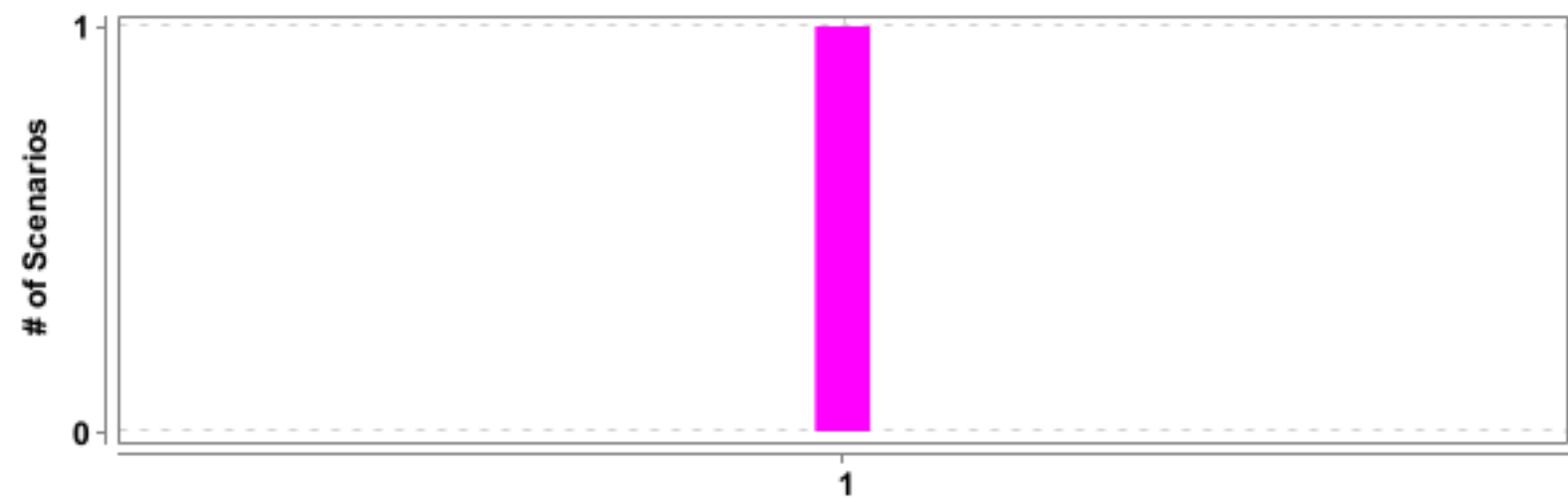
PASSED - 0
FAILED - 1
SKIPPED - 0

PASSED - 4
FAILED - 1
SKIPPED - 1

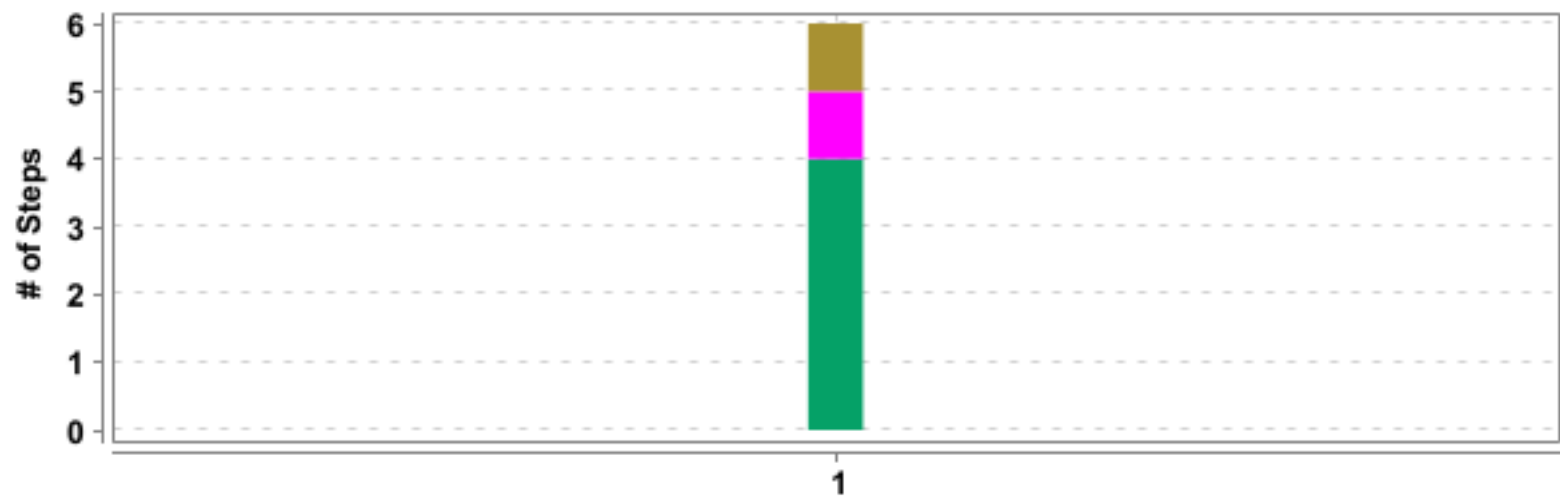


Feature		Scenario				Step			
Name	Duration	T	P	F	S	T	P	F	S
<u>Add client functionality</u>	1 m 9.792 s	1	0	1	0	6	4	1	1

Tag	Scenario				Feature			
Name	T	P	F	S	T	P	F	S
@success	1	0	1	0	1	0	1	0


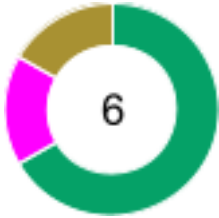


#	Feature Name	T	P	F	S	Duration
1	<u>Add client functionality</u>	1	0	1	0	1 m 9.792 s

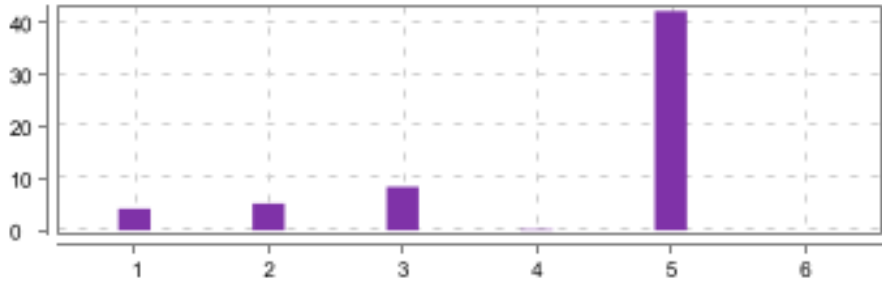



#	Feature Name	Scenario Name	T	P	F	S	Duration
1	<u>Add client functionality</u>	<u>Add client with vaild field</u>	6	4	1	1	1 m 9.789 s

Add client functionality

FAILED	DURATION - 1 m 9.792 s	Scenarios		Steps	
/ 2:37:12.081 PM // 2:38:21.873 PM /		Total - 1		Total - 6	
		Pass - 0		Pass - 4	
		Fail - 1		Fail - 1	
		Skip - 0		Skip - 1	

Add client with vaild field

FAILED	DURATION - 1 m 9.789 s		Steps	
/ 2:37:12.084 PM // 2:38:21.873 PM /			Total - 6	
Add client functionality			Pass - 4	
@success			Fail - 1	
			Skip - 1	

#	Step / Hook Details	Status	Duration
1	Given User logged in with email "admin@demo.com" and password "riseDemo"	PASSED	4.150 s
2	Given User navigates to Add client page	PASSED	5.178 s
3	When User fill the form add client with valid inputs	PASSED	8.380 s
	company_nameowneraddresscitystatezipcountryphonewebsitevat		
	hanhMark ThomasHung YenHung YenPhuong Chieu870000Vietnam0939206009https://rise.fairsketch.com/10		
4	And User clicks on Save in button	PASSED	0.196 s
5	And User searches for the newly added and move to tab Client info	FAILED	42.231 s
org.openqa.selenium.NoSuchElementException: no such element: Unable to locate element: {"method":"xpath","selector":"//table//tbody/tr[2]/td[2]/a"} (Session info: chrome=114.0.5735.110) For documentation on this error, please visit: https://selenium.dev/exceptions/#no_such_element Build info: version: '4.8.1', revision: '8ebccac989' System info: os.name: 'Windows 11', os.arch: 'amd64', os.version: '10.0', java.version: '18' Driver info: org.openqa.selenium.chrome.ChromeDriver Command: [aa7bc1f9be70b84fb27a37ca1bbdc6da, findElement {using=xpath, value=//table//tbody/tr[2]/td[2]/a}] Capabilities {acceptInsecureCerts: false, browserName: chrome, browserVersion: 114.0.5735.110, chrome: {chromedriverVersion: 114.0.5735.90 (386bc09e8f4f..., userDataDir: C:\Users\Admin\AppData\Loca...}, goog:chromeOptions: {debuggerAddress: localhost:57058}, networkConnectionEnabled: false, pageLoadStrategy: normal, platformName: WINDOWS, proxy: Proxy(), se.cdp: ws://localhost:57058/devtoo..., se.cdpVersion: 114.0.5735.110, setWindowRect: true, strictFileInteractability: false, timeouts: {implicit: 0, pageLoad: 300000, script: 30000}, unhandledPromptBehavior: dismiss and notify, webauthn:extension:credBlob: true, webauthn:extension:largeBlob: true, webauthn:extension:minPinLength: true, webauthn:extension:prf: true,			

#	Step / Hook Details	Status	Duration
	<p>webauthn:virtualAuthenticators: true} Session ID: aa7bc1f9be70b84fb27a37ca1bbdc6da</p> <p>at java.base/jdk.internal.reflect.DirectConstructorHandleAccessor.newInstance(DirectConstructorHandleAccessor.java:67)</p> <p>at java.base/java.lang.reflect.Constructor.newInstanceWithCaller(Constructor.java:499)</p> <p>at java.base/java.lang.reflect.Constructor.newInstance(Constructor.java:483)</p> <p>at org.openqa.selenium.remote.codec.w3c.W3CHttpResponseCodec.createException(W3CHttpResponseCodec.java:200)</p> <p>at org.openqa.selenium.remote.codec.w3c.W3CHttpResponseCodec.decode(W3CHttpResponseCodec.java:133)</p> <p>at org.openqa.selenium.remote.codec.w3c.W3CHttpResponseCodec.decode(W3CHttpResponseCodec.java:53)</p> <p>at org.openqa.selenium.remote.HttpCommandExecutor.execute(HttpCommandExecutor.java:184)</p> <p>at org.openqa.selenium.remote.service.DriverCommandExecutor.invokeExecute(DriverCommandExecutor.java:167)</p> <p>at org.openqa.selenium.remote.service.DriverCommandExecutor.execute(DriverCommandExecutor.java:142)</p> <p>at org.openqa.selenium.remote.RemoteWebDriver.execute(RemoteWebDriver.java:543)</p> <p>at org.openqa.selenium.remote.ElementLocation\$ElementFinder\$2.findElement(ElementLocation.java:162)</p> <p>at org.openqa.selenium.remote.ElementLocation.findElement(ElementLocation.java:60)</p> <p>at org.openqa.selenium.remote.RemoteWebDriver.findElement(RemoteWebDriver.java:352)</p> <p>at org.openqa.selenium.remote.RemoteWebDriver.findElement(RemoteWebDriver.java:344)</p> <p>at buihanh.keywords.WebUI.getWebElement(WebUI.java:419)</p> <p>at buihanh.keywords.WebUI.checkAndClickDataTable(WebUI.java:2311)</p> <p>at buihanh.projects.steps.AddClientSteps.user_searches_for_the_newly_added_and_move_to_tab_client_info(AddClientSteps.java:48)</p> <p>at ?.User searches for the newly added and move to tab Client info(file:///F:/Eclipse/buihanh-doanTN-BDD/src/test/resources/Features/AddClient.feature:13)</p> <p>* Not displayable characters are replaced by '?'. </p>		
6	Then Display client info and check values detail	SKIPPED	0.002 s
	AFTER - buihanh.hooks.MyHooks.afterScenario(io.cucumber.java.Scenario)	PASSED	0.656 s
	Screenshot Failed		
			