

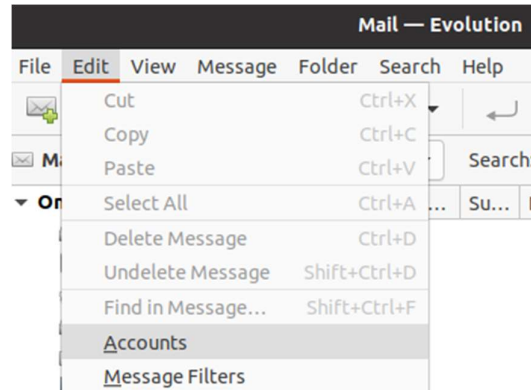
1. Install Evolution

```
sudo apt-get install evolution
```

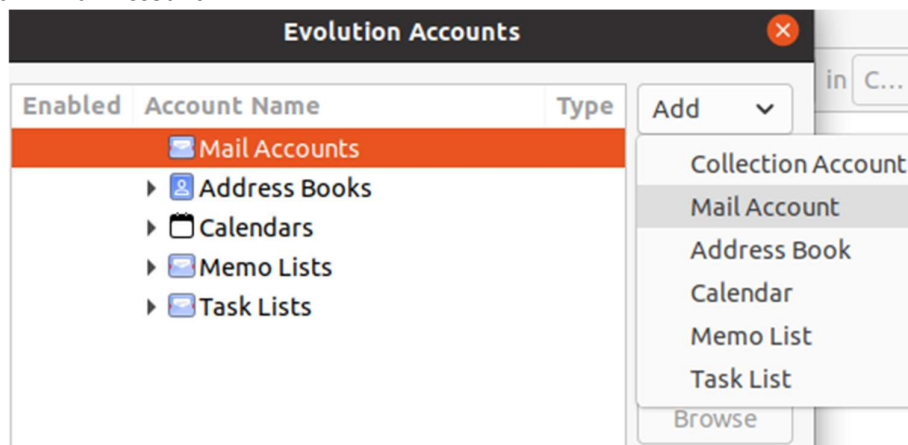
```
sudo apt-get install evolution-ews
```

2. Add email VinBigData

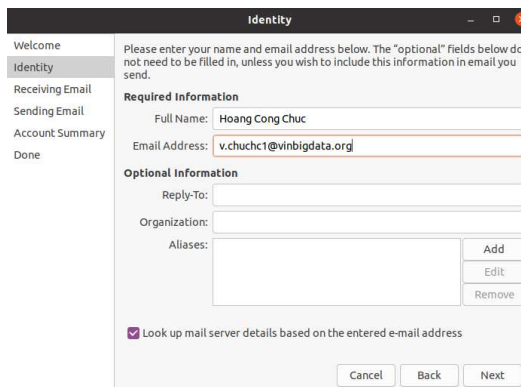
- Edit >> Accounts:



- Add >> Mail Account:



- Identity >> Next:



- **Receiving Email:**

Server Type: *Exchange Web Services*

Username: *Vingroup\[tài khoản AD]*

Host URL: *https://ex.vingroup.net/EWS/Exchange.asmx*

The screenshot shows the 'Receiving Email' configuration window. On the left is a sidebar with a list of steps: Welcome, Identity, Receiving Email (highlighted), Receiving Options, Account Summary, and Done. The main area is titled 'Receiving Email' and contains the following fields and options:

- Server Type:** A dropdown menu set to 'Exchange Web Services'.
- Description:** 'For accessing Exchange servers using Web Services'.
- Configuration:**
 - Username:** 'Vingroup\chuchc1'.
 - Host URL:** 'https://ex.vingroup.net/EWS/Exchange.asmx' (highlighted with a red box). To its right is a 'Fetch URL' button.
 - OAB URL:** An empty text field.
 - ☐ Open Mailbox of other user.
 - A search bar with a 'Search...' button.
- Authentication:**
 - A 'Check for Supported Types' button.
 - A dropdown menu set to 'NTLM'.

At the bottom right are four buttons: 'Cancel', 'Finish', 'Back', and 'Next'.

- **Account Summary:**

The screenshot shows the 'Account Summary' window. On the left is a sidebar with a list of steps: Welcome, Identity, Receiving Email, Receiving Options, Account Summary (highlighted), and Done. The main area is titled 'Account Summary' and contains the following information:

- A message: 'This is a summary of the settings which will be used to access your mail.'
- Account Information:**
 - Name:** 'v.chuchc1@vinbigdata.org' (highlighted with a red box).
 - A note: 'The above name will be used to identify this account. Use for example, "Work" or "Personal".'
- Personal Details:**
 - Full Name:** 'Hoang Cong Chuc'.
 - Email Address:** 'v.chuchc1@vinbigdata.org'.
- Receiving:**
 - Server Type:** 'ews'.
 - Server:**
 - Username:**
 - Security:**
- Sending:**
 - ews**

At the bottom right are three buttons: 'Cancel', 'Back', and 'Next'.

- Authentication request:



Authentication request

Please enter the password for account "v.chuchc1@vinbigdata.org".
(host: ex.vingroup.net)

User Name:

Password:

☐ Add this password to your keyring

Cancel OK

- Done:

