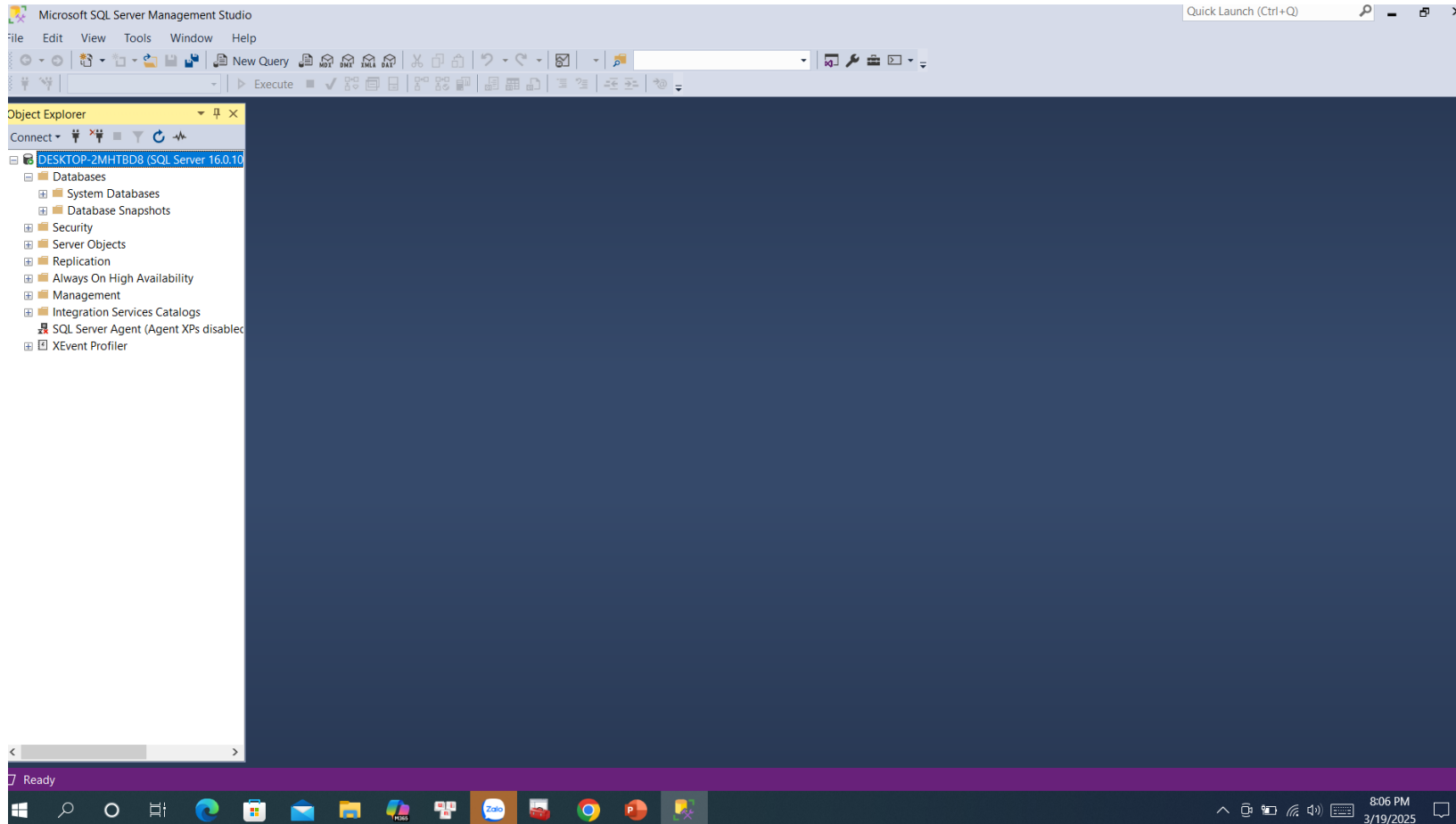


Hướng dẫn đăng nhập SQL server 2022

Hoàng Thị Quyên K225480106056

Mở SQL Server Management Studio (SSMS)
Nhấn phím Windows, gõ SQL Server Management Studio và mở ứng dụng.



Đăng nhập bằng Windows auth : Chọn Windows auth -> connect

Connect to Server

SQL Server

Login | Connection Properties | Always Encrypted | Additional Connection Parameters

Server

Server type: Database Engine

Server name: DESKTOP-2MHTBD8

Authentication: Windows Authentication

User name: DESKTOP-2MHTBD8\5

Password:

☐ Remember password

Connection Security

Encryption: Mandatory

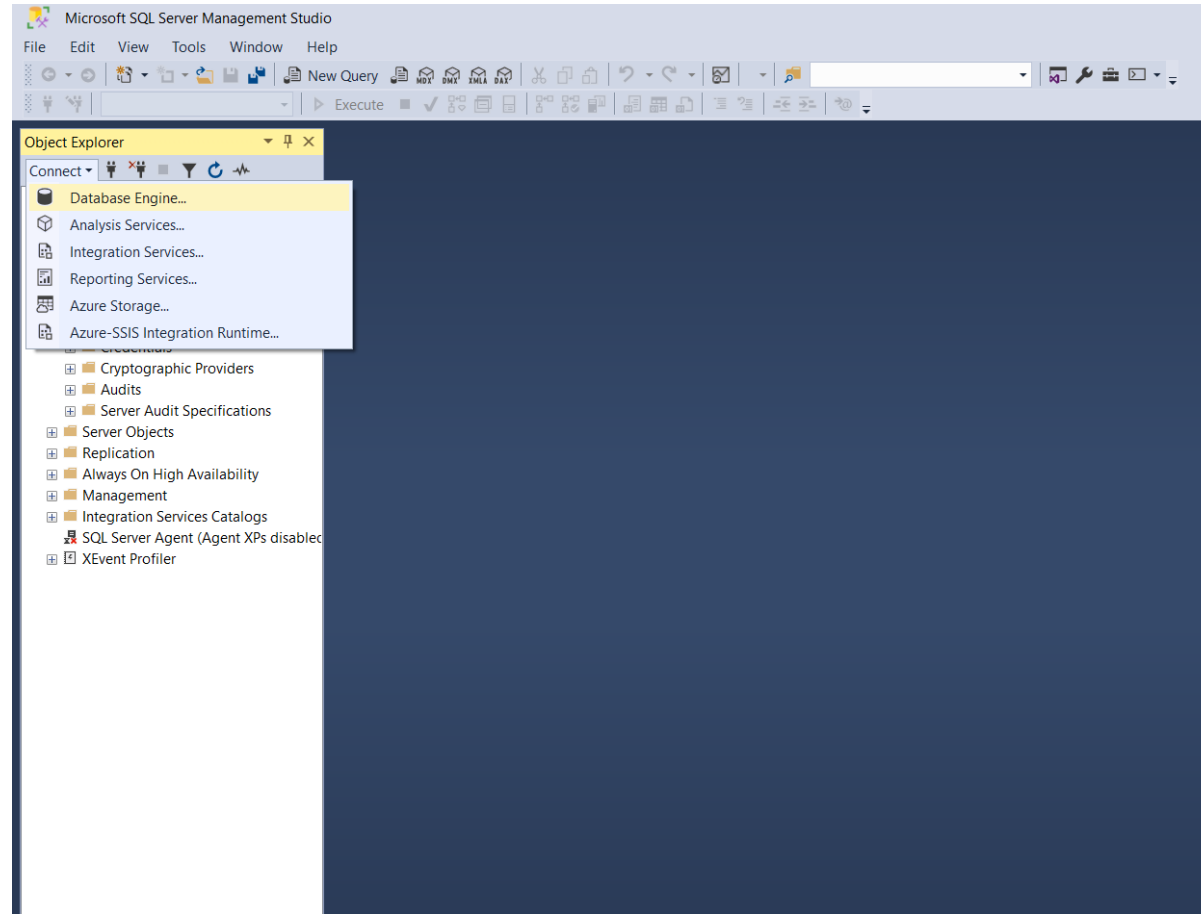
☒ Trust server certificate

Host name in certificate:

Connect Cancel Help Options <<

Đăng nhập bằng Sql server Auth

Chọn Connect -> **Database Engine**



Sau khi ra được bảng dưới đây chọn connect

Connect to Server

SQL Server

Login | Connection Properties | Always Encrypted | Additional Connection Parameters

Server

Server type: Database Engine

Server name: DESKTOP-2MHTBD8

Authentication: Windows Authentication

User name: DESKTOP-2MHTBD8\5

Password:

☐ Remember password

Connection Security

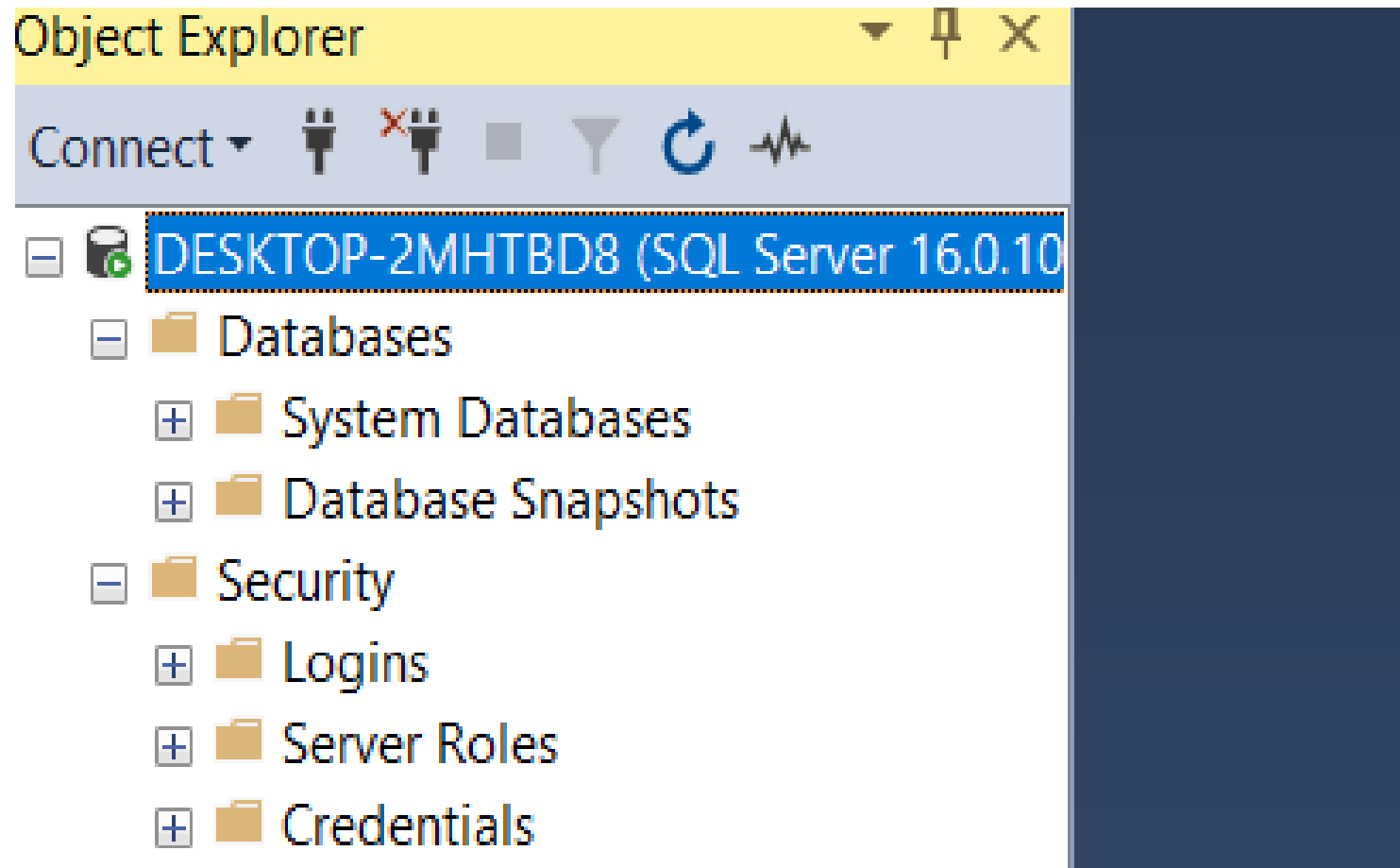
Encryption: Mandatory

☒ Trust server certificate

Host name in certificate:

Connect Cancel Help Options <<

Chọn mục đầu tiên kích chuột phải chọn Properties



Sau khi được bảng 1 ta chọn Security và chọn các mục theo bảng 2 ->ấn OK

Bảng 1

Server Properties - DESKTOP-2MHTBD8

Select a page: General, Memory, Processors, Security, Connections, Database Settings, Advanced, Permissions

Script Help

Name	Value
Name	DESKTOP-2MHTBD8
Product	Microsoft SQL Server Developer (64-bit)
Operating System	Windows 10 Pro for Workstations (10.0)
Platform	Windows
Version	16.0.1000.6
Language	English (United States)
Memory	15.88 GB
Processors	8
Root Directory	C:\Program Files\Microsoft SQL Server\MSSQL16.MSSQ
Server Collation	SQL_Latin1_General_CP1_CI_AS
Is Clustered	False
Is XTP Supported	True
Is HADR Enabled	False

Connection: Server: DESKTOP-2MHTBD8, Connection: DESKTOP-2MHTBD8\5, View connection properties

Progress: Ready

Changes to server properties and settings may affect the performance, security, and availability of this SQL Server instance. Before making any such changes, consult the product documentation.

OK Cancel

Bảng 2

Server Properties - DESKTOP-2MHTBD8

Select a page: General, Memory, Processors, Security, Connections, Database Settings, Advanced, Permissions

Script Help

Server authentication: Windows Authentication mode, SQL Server and Windows Authentication mode (selected)

Login auditing: None, Failed logins only (selected), Successful logins only, Both failed and successful logins

Server proxy account: Enable server proxy account (unchecked), Proxy account: [text box], Password: [password box]

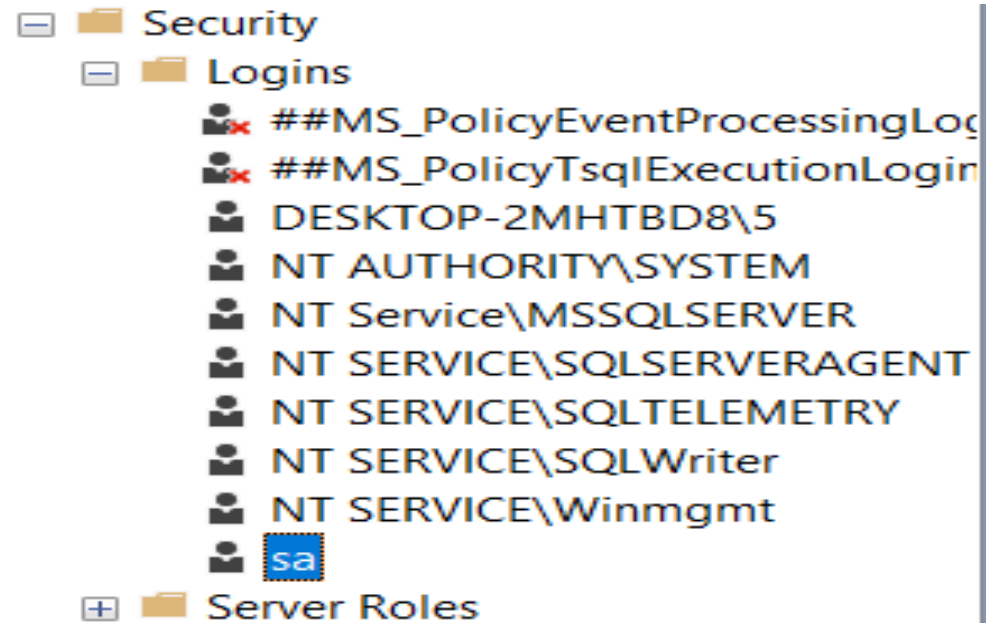
Options: Enable Common Criteria compliance (unchecked), Enable C2 audit tracing (unchecked), Cross database ownership chaining (unchecked)

Connection: Server: DESKTOP-2MHTBD8, Connection: DESKTOP-2MHTBD8\5, View connection properties

Progress: Ready

OK Cancel

Chọn Security -> Logins -> sa -> kích chuột phải chọn Properties



Sau đó ta thay đổi password

Login Properties - sa

Select a page

- General
- Server Roles
- User Mapping
- Status

Connection

Server: DESKTOP-2MHTBD8

Connection: DESKTOP-2MHTBD8\5

[View connection properties](#)

Progress

Ready

Script ? Help

Login name: sa Search...

☐ Windows authentication

☐ Microsoft Entra ID authentication

☒ SQL Server authentication

Password:

Confirm password:

☐ Specify old password

Old password:

☒ Enforce password policy

☐ Enforce password expiration

☐ User must change password at next login

☐ Mapped to certificate

☐ Mapped to asymmetric key

☐ Map to Credential

Mapped Credentials

Credential	Prov
------------	------

< >

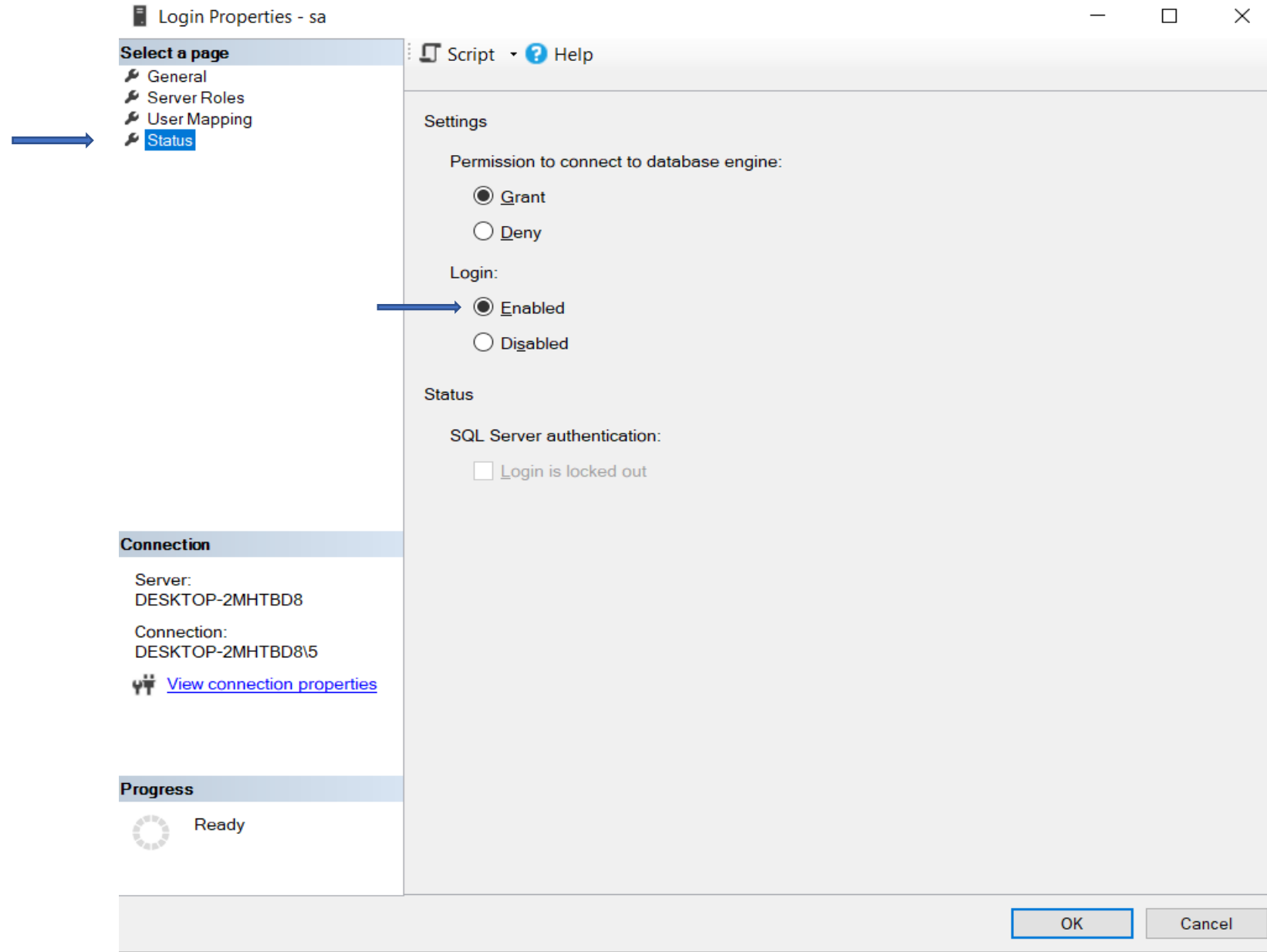
Remove

Default database: master

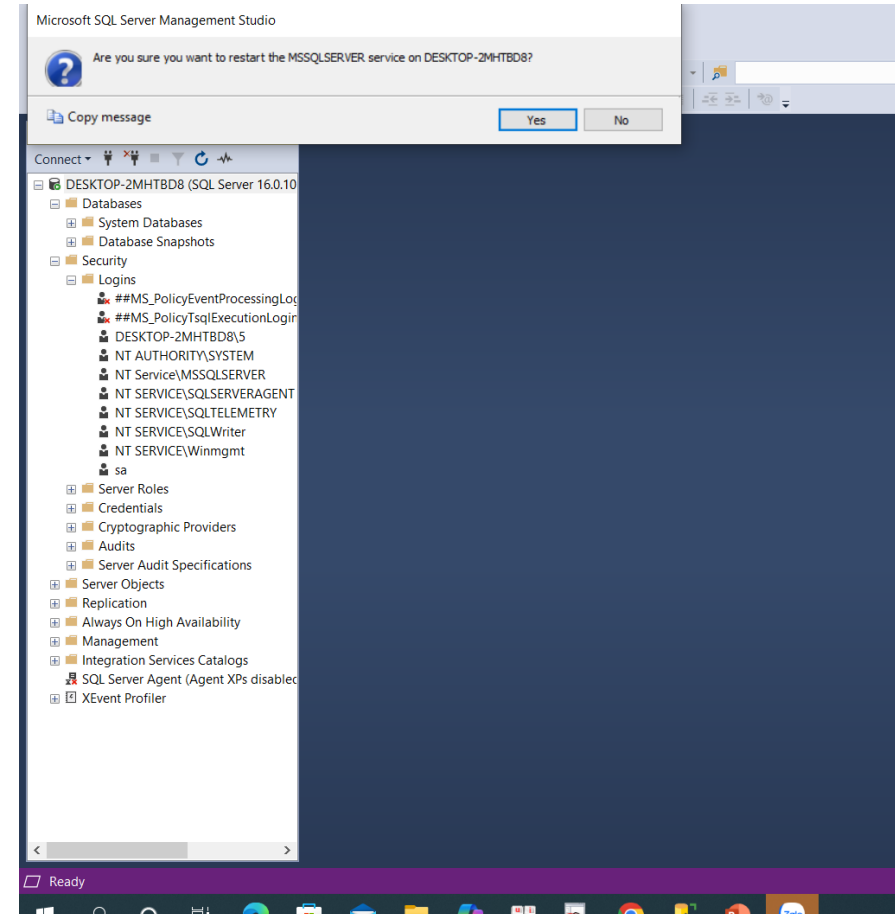
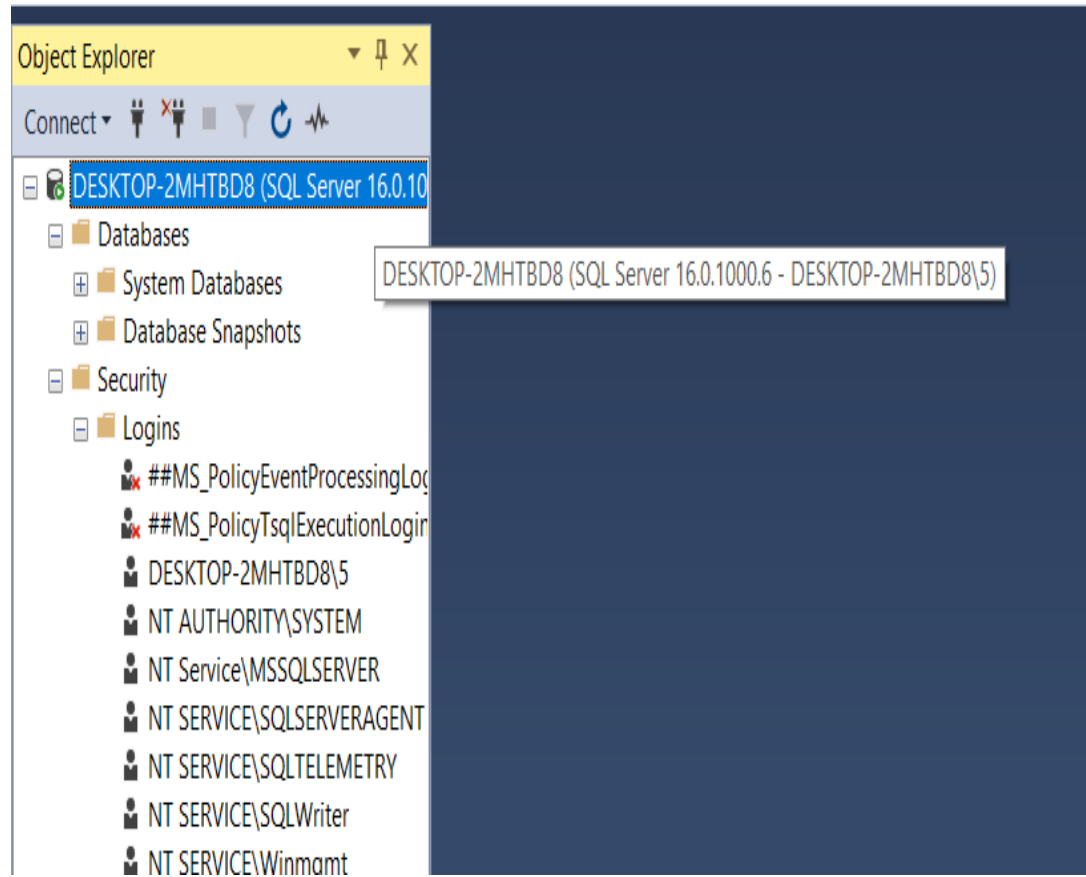
Default language: English - us_english

OK Cancel

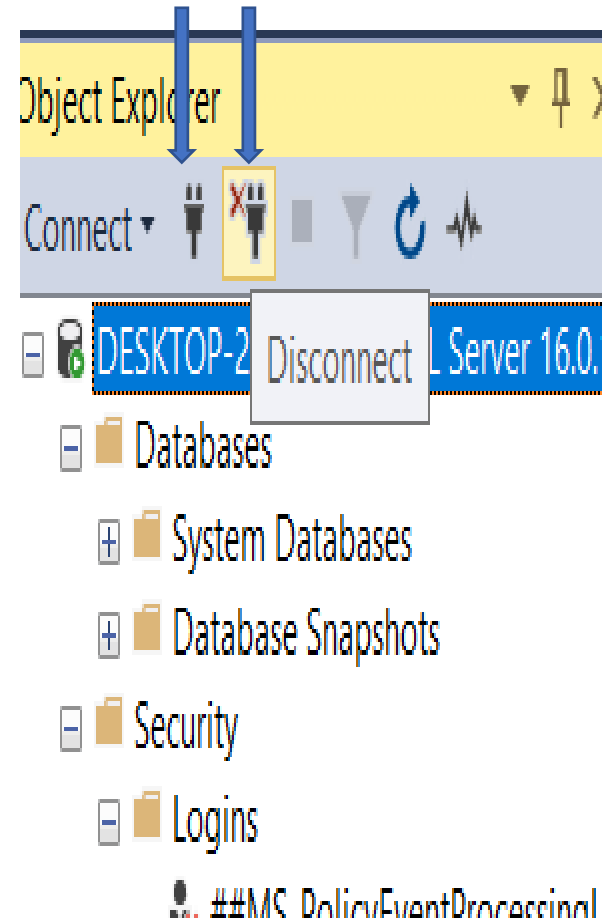
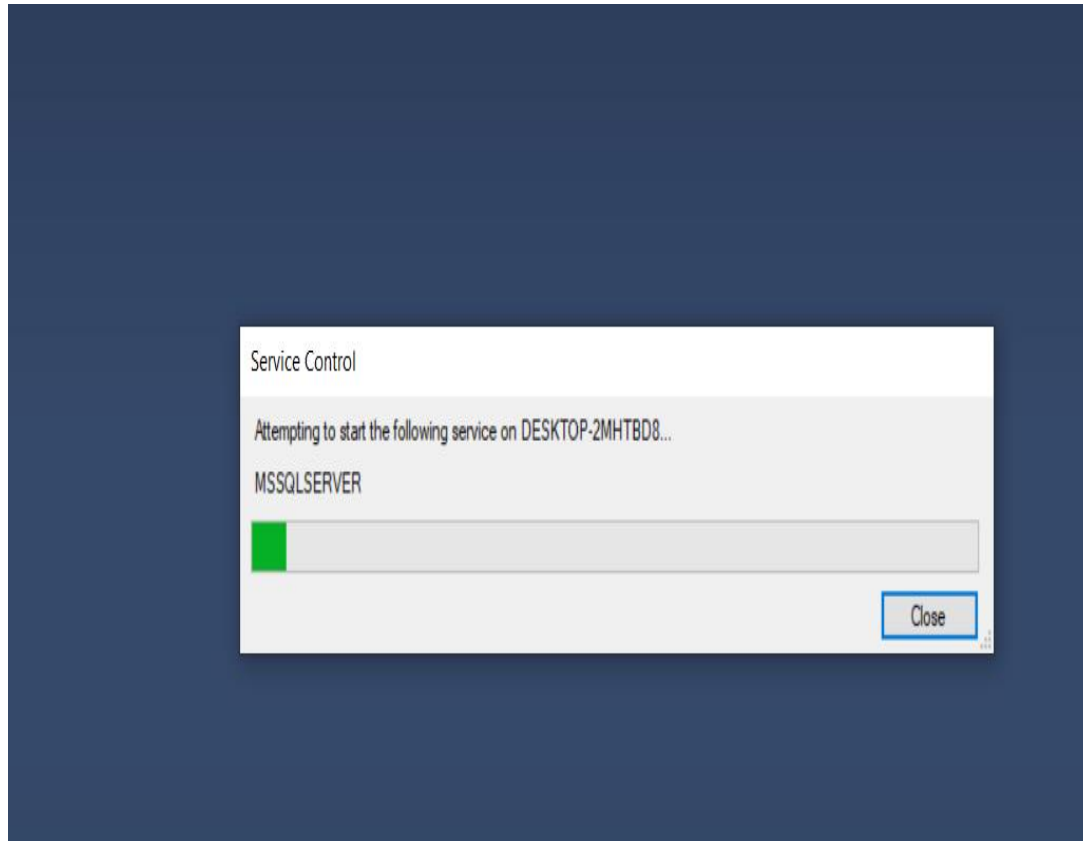
Chọn Status -> Enable -> ok



Nhấn chuột phải chọn restart -> ok



Sau khi chạy xong ta ấn disconnect -> connect rồi tiến hành đăng nhập lại



Tiến hành connect lại -> Chọn Sql server Auth -> chọn sa -> nhập password

Connect to Server

SQL Server

Login | Connection Properties | Always Encrypted | Additional Connection Parameters

Server

Server type: Database Engine

Server name: DESKTOP-2MHTBD8

Authentication: SQL Server Authentication

Login: sa

Password: *****

☐ Remember password

Connection Security

Encryption: Mandatory

☐ Trust server certificate

Host name in certificate:

Connect Cancel Help Options <<