

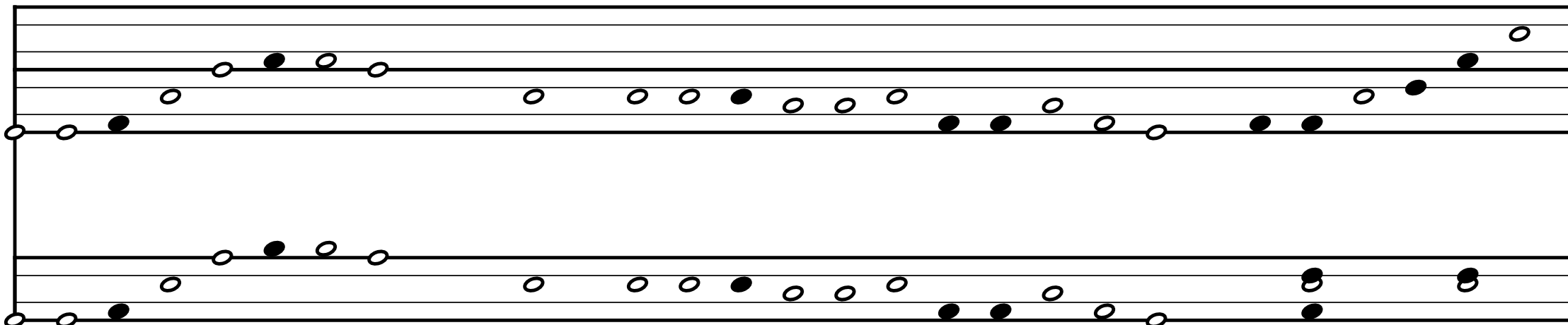





Allegretto in C minor

Franz Schubert





First system of musical notation, consisting of two staves. The top staff contains a series of notes, including whole, half, and quarter notes, with some notes beamed together. The bottom staff contains a series of notes, including whole, half, and quarter notes, with some notes beamed together.

Second system of musical notation, consisting of two staves. The top staff contains a series of notes, including whole, half, and quarter notes, with some notes beamed together. The bottom staff contains a series of notes, including whole, half, and quarter notes, with some notes beamed together.

Third system of musical notation, consisting of two staves. The top staff contains a series of notes, including whole, half, and quarter notes, with some notes beamed together. The bottom staff contains a series of notes, including whole, half, and quarter notes, with some notes beamed together.

Fourth system of musical notation, consisting of two staves. The top staff contains a series of notes, including whole, half, and quarter notes, with some notes beamed together. The bottom staff contains a series of notes, including whole, half, and quarter notes, with some notes beamed together.

Handwritten musical notation on a five-line staff. The notation consists of black dots (notes) placed on the lines and spaces. The notes are arranged in a sequence across the staff, with some notes appearing in pairs or groups. The notation is written in a cursive, handwritten style.

Handwritten musical notation on a five-line staff. The notation consists of black dots (notes) placed on the lines and spaces. The notes are arranged in a sequence across the staff, with some notes appearing in pairs or groups. The notation is written in a cursive, handwritten style.

Handwritten musical notation on a five-line staff. The notation consists of black dots (notes) placed on the lines and spaces. The notes are arranged in a sequence across the staff, with some notes appearing in pairs or groups. The notation is written in a cursive, handwritten style.




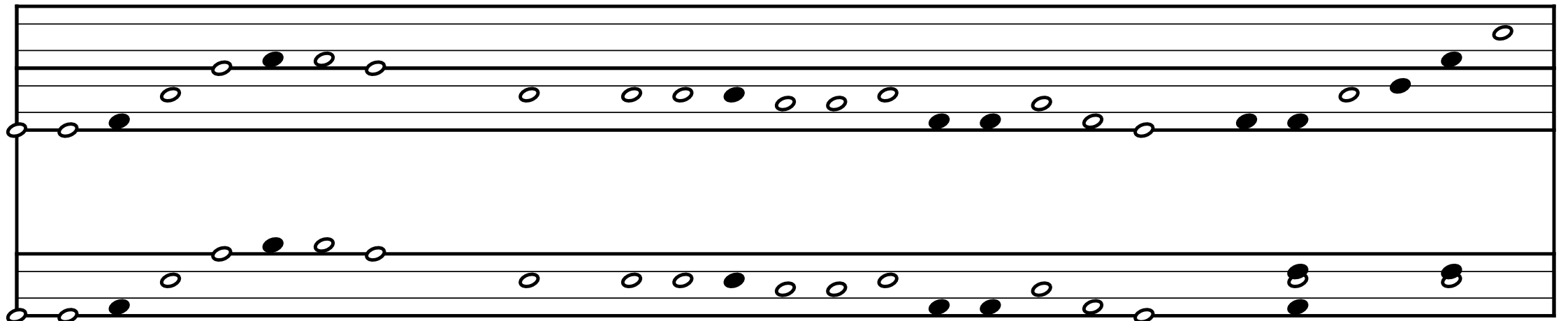
Handwritten musical notation on a five-line staff. The notation consists of black dots (notes) placed on the lines and spaces. The notes are arranged in a sequence across the staff, with some notes appearing in pairs or groups. The notation is written in a cursive, handwritten style.

Handwritten musical notation on a five-line staff. The notation consists of black dots (half notes) and open circles (quarter notes) placed on the lines and spaces. The notes are distributed across the staff, with some notes appearing in pairs or groups. The notation is written in a cursive, handwritten style.

Handwritten musical notation on a five-line staff. The notation consists of black dots (half notes) and open circles (quarter notes) placed on the lines and spaces. The notes are distributed across the staff, with some notes appearing in pairs or groups. The notation is written in a cursive, handwritten style.

Handwritten musical notation on a five-line staff. The notation consists of black dots (half notes) and open circles (quarter notes) placed on the lines and spaces. The notes are distributed across the staff, with some notes appearing in pairs or groups. The notation is written in a cursive, handwritten style.

Handwritten musical notation on a five-line staff. The notation consists of black dots (half notes) and open circles (quarter notes) placed on the lines and spaces. The notes are distributed across the staff, with some notes appearing in pairs or groups. The notation is written in a cursive, handwritten style.



The first system consists of two systems of three staves each. The top system has a light blue background for the first staff, a light green background for the second, and a light red background for the third. The bottom system has a light green background for the first staff, a light blue background for the second, and a light red background for the third. Notes are placed on the staves, with some notes being black dots and others being white circles with black outlines. The notes are arranged in a sequence that suggests a melodic line across the systems.

The second system consists of two systems of three staves each. The top system has a light blue background for the first staff, a light green background for the second, and a light red background for the third. The bottom system has a light green background for the first staff, a light blue background for the second, and a light red background for the third. Notes are placed on the staves, with some notes being black dots and others being white circles with black outlines. The notes are arranged in a sequence that suggests a melodic line across the systems.

The third system consists of two systems of three staves each. The top system has a light blue background for the first staff, a light green background for the second, and a light red background for the third. The bottom system has a light green background for the first staff, a light blue background for the second, and a light red background for the third. Notes are placed on the staves, with some notes being black dots and others being white circles with black outlines. The notes are arranged in a sequence that suggests a melodic line across the systems.

The fourth system consists of two systems of three staves each. The top system has a light blue background for the first staff, a light green background for the second, and a light red background for the third. The bottom system has a light green background for the first staff, a light blue background for the second, and a light red background for the third. Notes are placed on the staves, with some notes being black dots and others being white circles with black outlines. The notes are arranged in a sequence that suggests a melodic line across the systems.