

Coffee Sales Performance YTD 2025

\$302.5

Total Revenue

50

Total Orders

Order Date

1/5/2024



5/20/2024

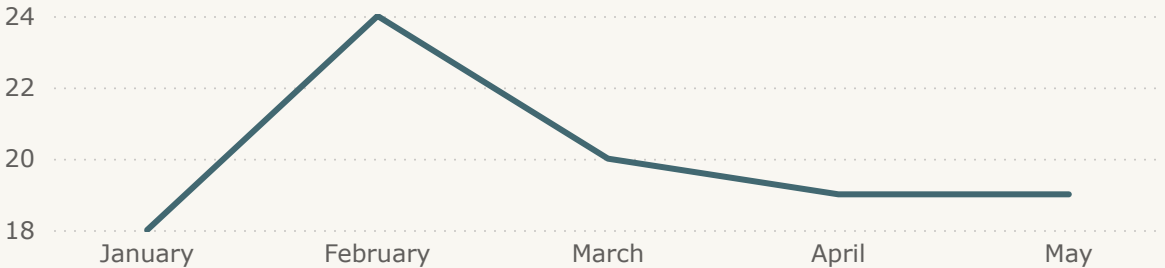


Category

☐ Coffee

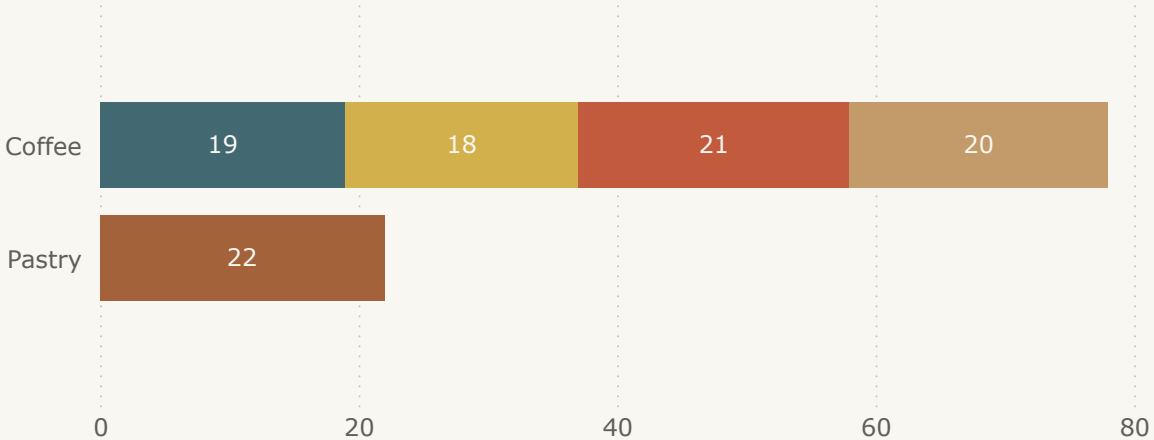
☐ Pastry

Sum of Quantity by Month



Total Order by Type

Product Name ●Americano ●Cappuccino ●Croissant ●Espresso ●Latte



Category

Coffee

Product Name



Customer Name	Email	Sum of Quantity	Sum of Total Price
Chris Johnson	chris@example.com	19	59.00
Emily White	emily@example.com	20	62.50
Jane Smith	jane@example.com	16	43.00
John Doe	john@example.com	24	73.00
Michael Brown	michael@example.com	21	65.00
Total		100	302.50

Customers' Reviews YTD 2025

5

Number of Feedbacks

4

Average of Rating

Order Date

1/5/2024

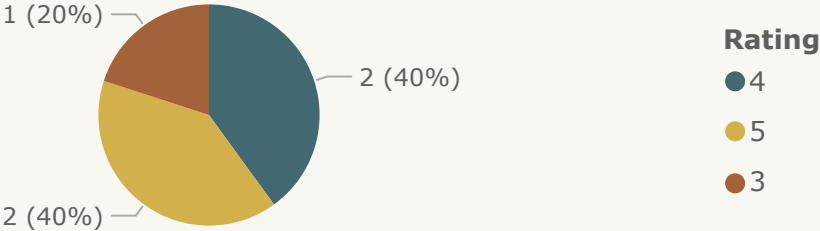
5/20/2024

Category

☐ Coffee

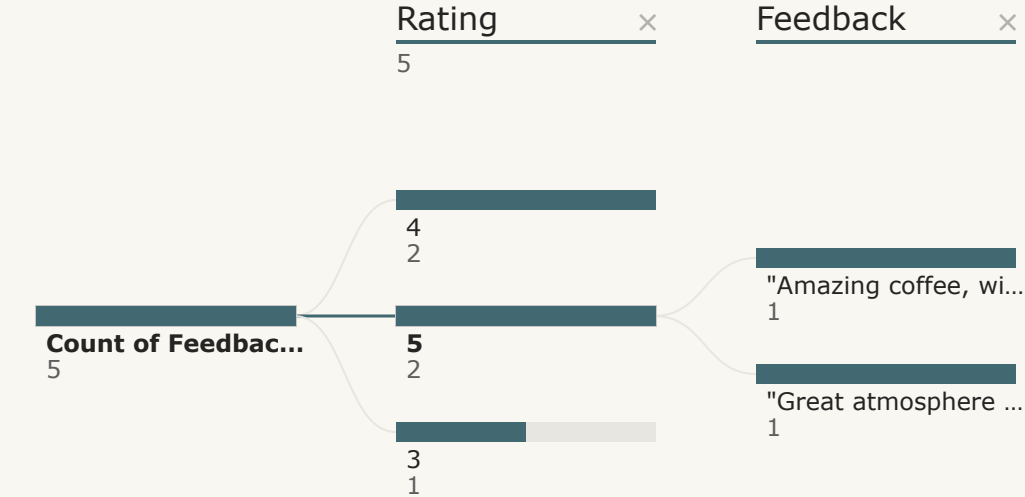
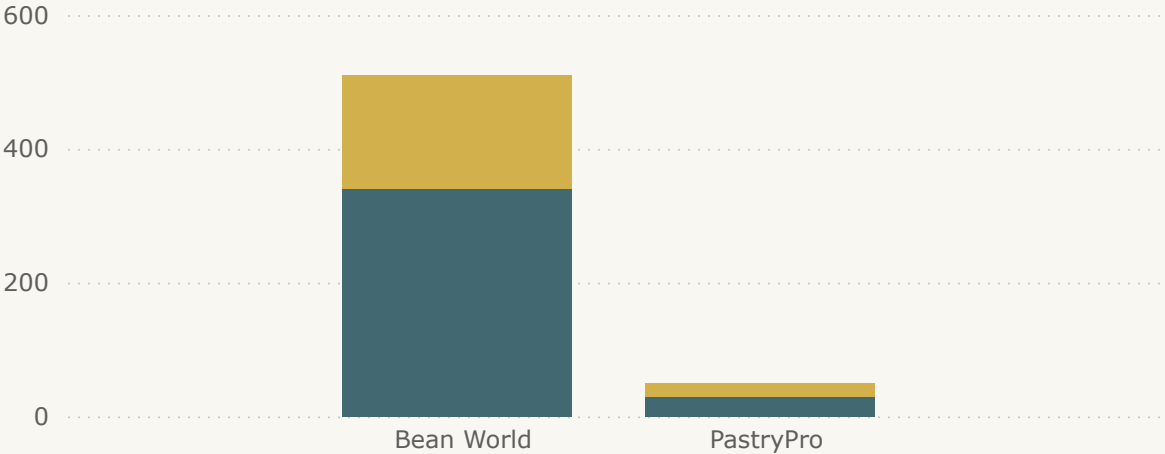
☐ Pastry

Count by Rating



Stock and Reorder Level by Supplier

● Sum of Stock Level ● Sum of Reorder Level



Customer Name	Feedback	Year	Quarter	Month
Chris Johnson	"Great place, though it was a bit crowded."	2024	Qtr 3	September
Emily White	"Amazing coffee, will come back for sure!"	2024	Qtr 3	September
Jane Smith	"Lovely place, but the coffee was a bit cold."	2024	Qtr 3	September
John Doe	"Great atmosphere and excellent service!"	2024	Qtr 3	September
Michael Brown	"Pastry was not as fresh as expected."	2024	Qtr 3	September