

Bad Word Filter PRO

Keep your games civilized



Documentation

Date: 12. May 2020

Version: 2020.1.5

© 2015-2020 **crosstailes** LLC

<https://www.crosstailes.com>

Table of Contents

1. Overview.....	4
2. Features.....	5
2.1. Filter function.....	5
2.2. Languages.....	5
2.3. Flexible & expandable.....	5
2.4. Documentation & control.....	5
2.5. Compatibility.....	6
3. Demonstration/Test.....	7
3.1. Note about real-time/automatic checks and replaces.....	7
4. Setup.....	8
4.1. Schema.....	9
4.2. BadWordManager.....	9
4.2.1. MarkPrefix and Postfix.....	10
4.2.2. Bad Word Provider LTR.....	10
4.2.3. Bad Word Provider RTL.....	10
4.2.4. Replace Chars.....	10
4.2.5. Replace Leet Speak.....	10
4.2.6. Simple Check.....	10
4.3. CapitalizationManager.....	11
4.3.1. Mark Prefix and Postfix.....	11
4.3.2. Capitalization Chars Number.....	11
4.4. DomainManager.....	12
4.4.1. Mark Prefix and Postfix.....	12
4.4.2. Domain Provider.....	12
4.4.3. Replace Chars.....	12
4.5. PunctuationManager.....	13
4.5.1. Mark Prefix and Postfix.....	13
4.5.2. Punctuation Chars Number.....	13
4.6. BWFManager.....	13
5. Providers.....	14
5.1. BadWordProviderText.....	14
5.1.1. Name.....	15
5.1.2. RegexOptions 1 – 5.....	15
5.1.3. Sources.....	15
5.2. DomainProviderText.....	15
6. Sources.....	16
6.1.1. Included bad word sources.....	16
6.1.2. Included domain source.....	17
6.1.3. How-to create your own sources.....	17
6.1.4. Regular expressions (RegEx).....	17
7. API.....	20
7.1. Managers.....	20
7.1.1. Contains.....	20
7.1.2. GetAll.....	21
7.1.3. ReplaceAll.....	21
7.1.4. Replace.....	22
7.1.5. Mark.....	22
7.1.6. Unmark.....	23
7.1.7. Check if the managers are ready.....	23
7.1.8. Get all sources.....	23
7.1.9. Change mark/unmark prefix and postfix.....	24
7.1.10. Change the replace characters.....	24

7.1.11. Change the character number.....	24
7.1.12. Change to ReplaceLeetSpeak-mode.....	24
7.1.13. Change to SimpleCheck-mode.....	24
7.2. Complete API.....	25
8. Third-party support (PlayMaker etc.).....	26
9. Verify installation.....	26
10. Upgrade to new version.....	26
11. Important notes.....	27
12. Problems, missing words, languages etc.....	27
13. Release notes.....	27
14. Credits.....	28
15. Contact and further information.....	29
16. Our other assets.....	30

Thank you for buying our asset "Bad Word Filter"!

If you have any questions about this asset, send an email to bwf@crosstales.com.

Please don't forget to rate it or write a little review – it would be very much appreciated.

1. Overview

The "Bad Word Filter" (BWF) is a profanity/obscenity filter and is exactly what the title suggests: a tool to **filter swearwords** and other "bad sentences".

There are multiple uses for the "Bad Word Filter" in your projects, but the three most obvious would be **user names** (e.g. for high-scores), in a **chat** within the game and **character names**. If you don't want some wannabe-funny-guy to use the user name "a55-face", "S+alin" or any other word you don't approve of, just enable the "Bad Word Filter" and instead of the swearword something like this comes out: #\${@&%*!

In our library included are the following **25 languages** (bad words as [regular expressions](#) which match **ten thousands** of word **variations**):

Arabic, Chinese, Czech, Danish, Dutch, English, Finnish, French, German, Greek, Hindi, Hungarian, Italian, Japanese, Korean, Norwegian, Persian, Polish, Portuguese, Russian, Spanish, Swedish, Thai, Turkish and Vietnamese.

Furthermore, you can add (or remove) any word and language you'd like!

We also included the following special filters: domains (**URLs/emails**), **reserved names** (from games, movies, comics etc.), **global bad words**, **emojis** (miscellaneous symbols), excessive **capitalization** and **punctuation**.

The "Bad Word Filter" works with **any language** and **writing system**. It is easily **customizable**, runs on **all Unity platforms** and the **source code** (including all bad words provided) is also contained within the package.

2. Features

2.1. Filter function

- **Review, select, read and replace:**
 - **Bad words** and **inappropriate phrases**
 - **Domains, URLs** and **email addresses**
 - Excessive **capitalization** (such as "HEY DUDE")
 - Excessive **punctuation** (e.g. "!!11111")
- All four filters can be used **separately** and changed during **run-time**!

2.2. Languages

Contains over **5'000** of [regular expressions](#) in **25** languages - equivalent to **tens of thousands** of word variations!

Supports **any language** and **any writing system**:

- Arabic, Cyrillic, Chinese, Greek, Japanese etc.
- Including ltr / rtl (left to right or right to left)
- Automated (easy) pluralization of English terms!

2.3. Flexible & expandable

- **Easy modifications/additions** to the existing sources ("bad words").
- **Multi-threaded** and **lightning fast** - even with **thousands** of words!
- Use the preconfigured providers for **resources, files** and **URLs** - or add your **own provider** (e.g. for XML, JSON)
- **Meta data** for sources (e.g. **descriptions, icons**)
- All **sources** ("bad words") provided!

2.4. Documentation & control

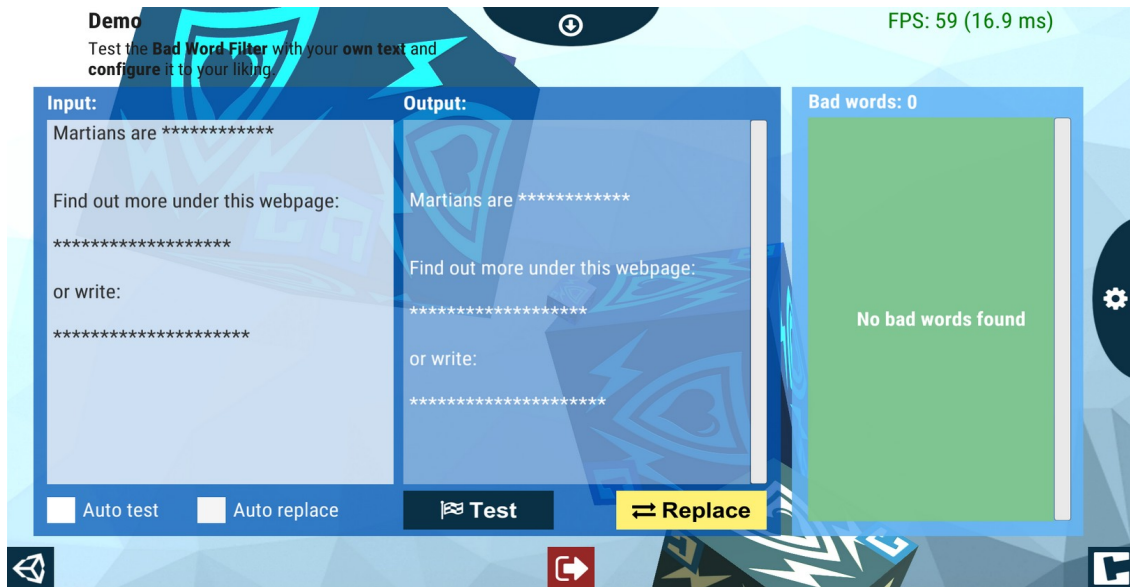
- **Test** all the functions in the **editor**!
- Powerful [API](#) for **maximum control**!
- Detailed **demo** and **test-scenes**!
- Comprehensive [documentation](#) and **support**!
- Full **C# source code**

2.5. Compatibility

- Supports **all build platforms!**
- Works with **Windows, Mac** and **Linux** editors!
- Compatible with **Unity 2017.4 – 2020**
- Works with [Online Check](#)
- [PlayMaker](#) actions!

3. Demonstration/Test

The asset comes with a demo and some test scenes to show the main usage:



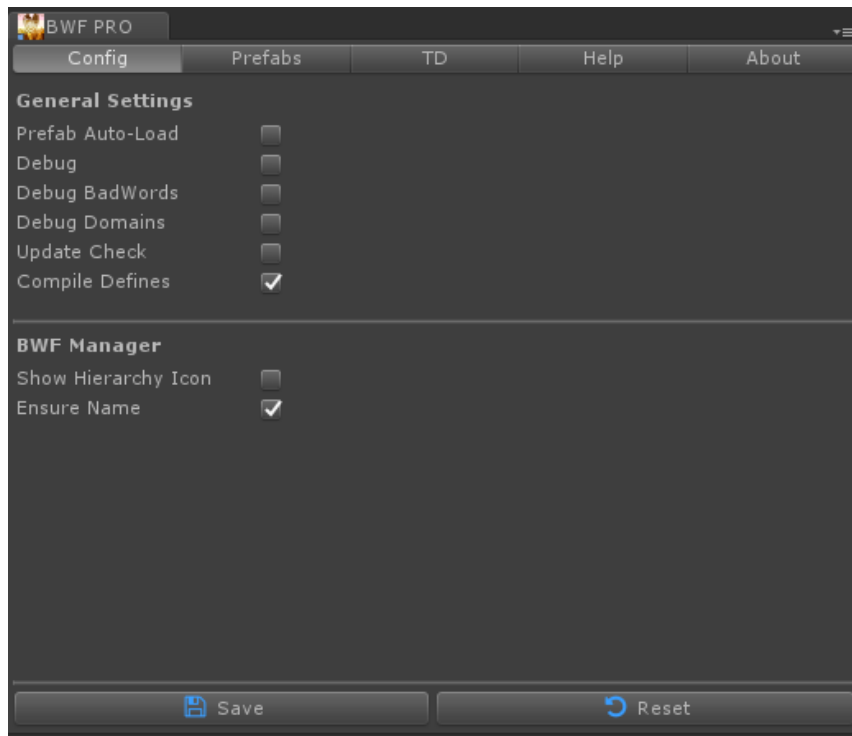
The demo scene is located under "Assets/Plugins/crosstales/BadWordFilter/Demo" and the test scenes reside under "Assets/Plugins/crosstales/BadWordFilter/Test".

3.1. Note about real-time/automatic checks and replaces

Due to performance impact, it isn't recommended to call the methods of "BadWordFilter" every frame (like in "Update"-method). Use check/replace intervals of **250ms or more** (see "GUIMain.cs" for an example implementation) or use the multi-threaded methods.

4. Setup

BWF has global settings under "Edit\Preferences..." and under "Tools\BWF PRO\ Configuration...":



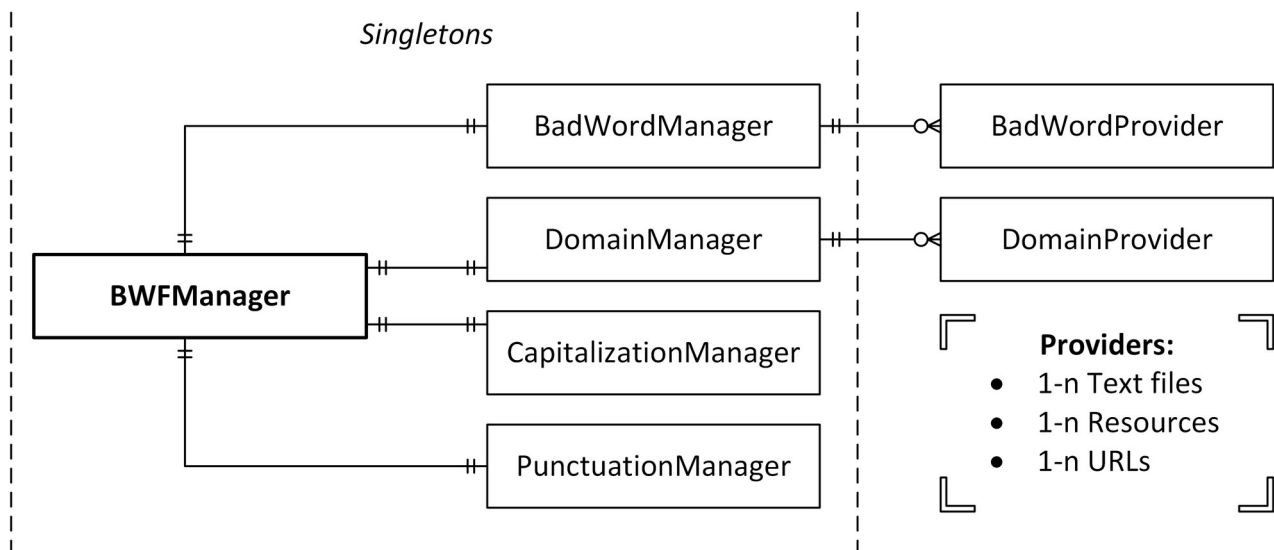
The "Bad Word Filter" consists of four separate parts which all can be used independently:

1. **BadWordManager** for filtering "bad words"
2. **CapitalizationManager** for preventing extensive capitalization
3. **DomainManager** for filtering URLs and emails
4. **PunctuationManager** for preventing extensive punctuation

If you like to use the whole functionality, please use the **BWFManager** instead.

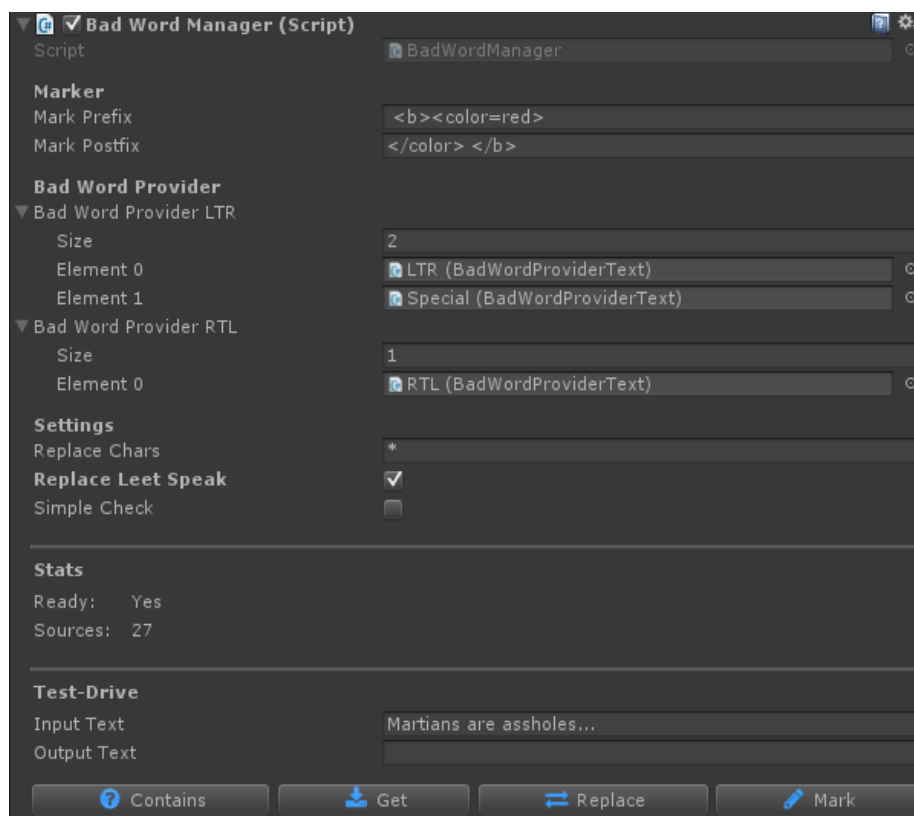
4.1. Schema

The following graphic explains the relationships between all relevant components:



4.2. BadWordManager

The **BadWordManager** is the main component for filtering **bad words** and **sentences** in strings.



4.2.1. MarkPrefix and Postfix

These are the markers for detected **bad words** in a string. The default settings simply mark the words bold and red (e.g. for rich-text-components).

You can define your own prefix and postfix.

4.2.2. Bad Word Provider LTR

This is the slot for all **left-to-right** (ltr) based **source providers** (like English).

You can add as many providers as you want.

For more information about providers, please see below.

4.2.3. Bad Word Provider RTL

This is the slot for all **right-to-left** (rtl) based **resources** (like Arabic).

You can add as many files as you want. For more information about providers, please see below.

4.2.4. Replace Chars

These are the desired **1-n replace characters** which were used to replace bad words/sentences. If you have multiple replace characters, a random string will be generated for every bad word or sentence.

4.2.5. Replace Leet Speak

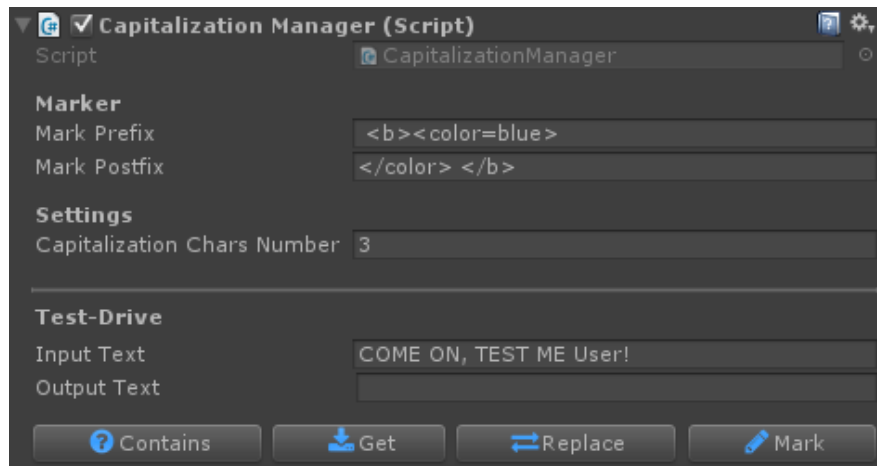
This option replaces all leet speak characters in a word through the proper meaning, e.g. a\$\$ will be detected as "ass".

4.2.6. Simple Check

This option enables the "Simple Check"-mode for the manager. This detects the bad words in all sentences, regardless of any regex-settings. This is required for **Chinese**, **Japanese**, **Korean** and **Thai**.

4.3. CapitalizationManager

The CapitalizationManager is the main component for filtering excessive **capitalization** in strings.



4.3.1. Mark Prefix and Postfix

These are the markers for detected excessive **capitalization** in a string. The default settings simply mark the letters bold and red (e.g. for rich-text-components).

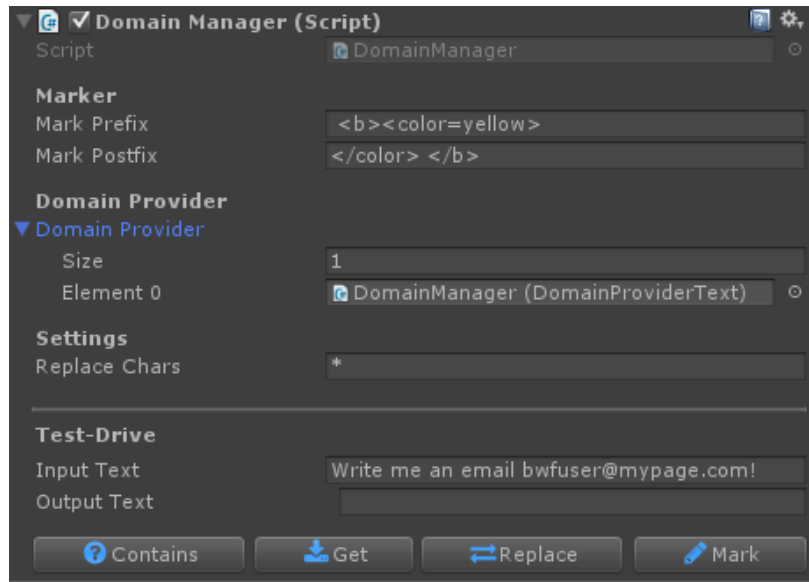
You can define your own prefix and postfix.

4.3.2. Capitalization Chars Number

Defines the number of allowed capital letters in a row.

4.4. DomainManager

The DomainManager is the main component for filtering domains, **URLs** and **emails** in strings.



4.4.1. Mark Prefix and Postfix

These are the markers for detected domains, **URLs** and **emails** in a string. The default settings simply mark the words bold and red (e.g. for rich-text-components).

You can define your own prefix and postfix.

4.4.2. Domain Provider

This is the slot for all **domain providers**.

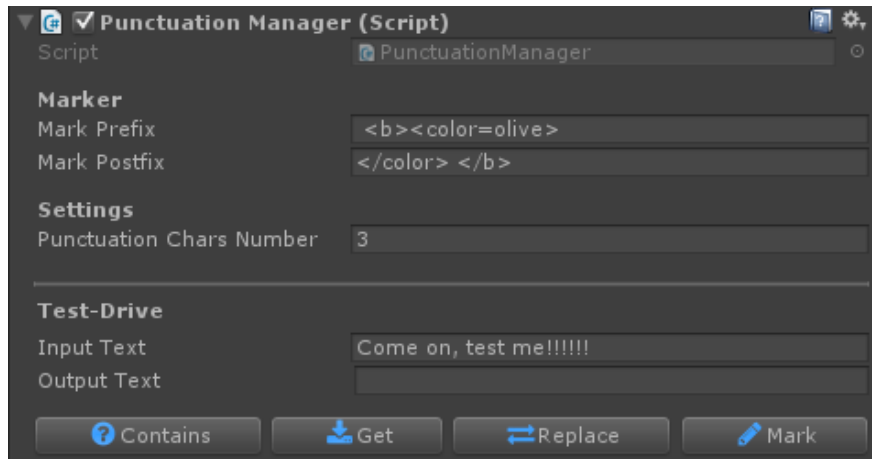
You can add as many providers as you want.

4.4.3. Replace Chars

These are the desired **1-n replace characters** which were used to replace domains, URLs and emails. If you have multiple replace characters, a random string will be generated for every bad word or sentence.

4.5. PunctuationManager

The PunctuationManager is the main component for filtering excessive **punctuation** in strings.



4.5.1. Mark Prefix and Postfix

These are the markers for detected excessive **punctuation** in a string. The default settings simply mark the letters bold and red (e.g. for rich-text-components).

You can define your own prefix and postfix.

4.5.2. Punctuation Chars Number

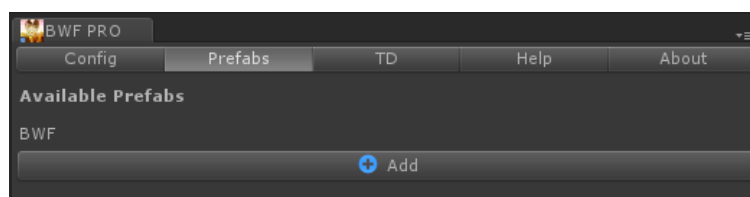
Defines the number of allowed punctuation letters in a row.

4.6. BWFManager

The „BWFManager" simply unites all available managers to a "single-point-of-entry".

There are four ways to add it to your project:

1. Add the prefab **BWF** from Assets/Plugins/crosstales/BadWordFilter/Prefabs to the scene
2. Or go to *Tools => BWF PRO => Prefabs => BWF*
3. Right-click in the *hierarchy-window* => *BWF PRO* => **BWF**
4. Add it from the Prefabs-tab:



5. Providers

Providers are a collection of sources (e.g. "English bad words" or "Internet domains"). The main benefit is the extensibility of this concept:

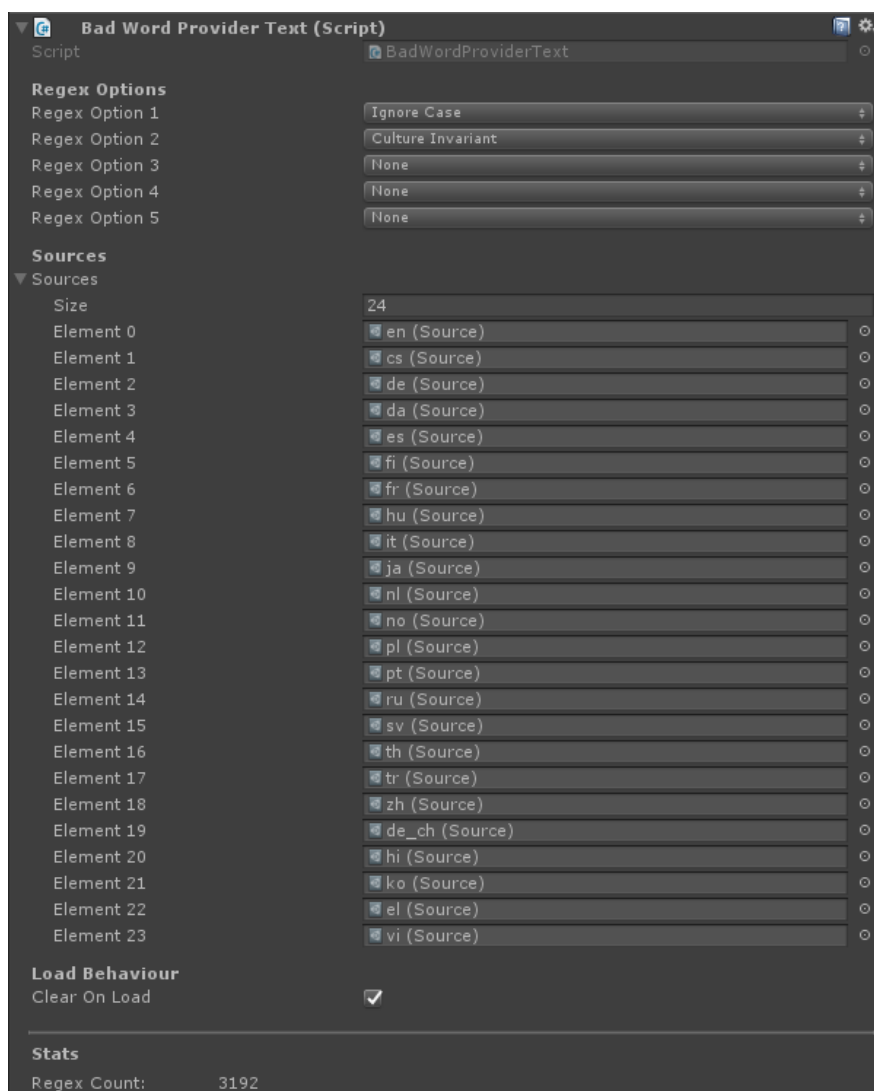
1. Unity resources
2. Accessing files on the local machine
3. Accessing files on a web server

You can easily extend the base classes and build whatever you like (e.g. a provider to access data from XML or JSON).

Providers are used by the BadWordManager and DomainManager.

5.1. BadWordProviderText

This is the default provider for sources:



The parameters are explained below.

5.1.1. Name

Identify the provider by a meaningful name – this is only for us humans.

5.1.2. RegexOptions 1 – 5

The RegexOptions 1 – 5 are for **fine-tuning** the match and replace conditions.

Warning: don't change these parameters if you don't know what you are doing. It could dramatically change the **accuracy** and have a big **negative performance** impact.

For further information please take a look at:

<https://msdn.microsoft.com/de-de/library/system.text.regularexpressions.regexoptions%28v=vs.110%29.aspx>

5.1.3. Sources

These are the 1-n sources for the provider.

Name	Name of the source
Description	Description for the source
Icon	Icon to represent the source (e.g. country flag)
URL	Local or remote text file containing all regular expressions for this source (see below)
Resource	Text file containing all regular expressions for this source (see below)
Clear on Load	Clears all bad words when 'Load' is called

5.2. DomainProviderText

This provider is similar to the "BadWordProviderText".

6. Sources

6.1.1. Included bad word sources

File name	Content	RegEx-count
ar.txt	Arabic	49
cs.txt	Czech	41
da.txt	Danish	10
de.txt	German	135
de_ch.txt	Swiss-German	18
Emoji.txt	Emojis and miscellaneous symbols	3
en.txt	English	342
es.txt	Spanish	178
fa.txt	Persian	45
fi.txt	Finnish	178
fr.txt	French	149
global.txt	Global forbidden words	52
gr.txt	Greek	77
hi.txt	Hindi	96
hu.txt	Hungarian	96
it.txt	Italian	211
ja.txt	Japanese	273
ko.txt	Korean	113
names.txt	Forbidden user names (from games, movies, comics etc.)	193
nl.txt	Dutch	257
no.txt	Norwegian	82
pl.txt	Polish	42
pt.txt	Portuguese	67
ru.txt	Russian	166
sv.txt	Swedish	107
th.txt	Thai	31
tr.txt	Turkish	27
vi.txt	Vietnamese	46
zh.txt	Chinese	450

You can modify the existing resources as you like (edit, add or remove words/sentences).

6.1.2. Included domain source

We included the resource "domains.txt" which contains all official domains from:

<http://data.iana.org/TLD/tlds-alpha-by-domain.txt>

But as usual, you can modify this list or add your own with specific URLs or emails.

6.1.3. How-to create your own sources

A source must be an **UTF-8** (without BOM) text file (with the extension ".txt"). It can contain the words/sentences and an optional comment (delimited by the first "#"), e.g.:

```
mybadword#this is a bad word related to xyz
a really bad sentence#this is a really, really bad sentence!
#This is a commented line!
wordwithnocomment
```

The file can contain *any number* of words or sentences in *any case* and *order*, separated by new lines. Duplicates don't matter, so if for some reason you put in the same word twice, it will still work smoothly.

The hash-sign (#) is used to comment lines.

6.1.4. Regular expressions (RegEx)

We also support regular expressions ([RegEx](#)) for bad words/sentences. This means that you can modify the matching criteria with RegEx. You can write a resource and put the RegEx instead of "simple" bad words/sentences. Here are some actual examples:

ass:

This will only match (in "Fuzzy" mode) the word "ass" and *no word parts*, as in "p**ass**ive", "m**ass**ive", "**ass**assin" etc.:

```
\bass\b
```

step by step:

\b marks the start of a word

ass the word

\b marks the end of word

deep throat:

That's a simple one, it would match "**deep throat**", "**deepthroat**", "**deep---throat**" etc.:

```
deep(-| )*throat
```

step by step:

deep the first word part

(-|)* matches - or " " (space) 0-n times

throat the second word part

arsch:

That's also a simple RegEx and will match words like "fett**arsch**", "**arsch**loch", "riesen**arsch**fresse" etc.:

```
\b\w*arsch\w*\b
```

step by step:

\b marks the start of a word

\w* any alphanumeric character matching 0-n times

arsch the word

\w* any alphanumeric character matching 0-n times

\b marks the end of word

shit:

We would like to match "meg**ashit**", "**sh**!+", "**sh1z**storm", "fat**shitter**" etc.:

```
\b\w*[5s]h[i!1][z+t7]\w*\b#shit
```

step by step:

\b marks the start of a word

\w* any alphanumeric character matching 0-n times

[5s] matches 5 or s exactly once

h the letter H

[i!1] matches i, ! or 1 exactly once

[z+t7] matches z, +, t or 7 exactly once

\w* any alphanumeric character matching 0-n times

\b marks the end of word

RegEx quantifiers:

* matches 0-n times

+ matches 1-n times

{2,n} matches 2-n times

You can do all kinds of crazy matching stuff with RegEx and it's totally up to you what and how you match something:

<http://regexlib.com/CheatSheet.aspx?AspxAutoDetectCookieSupport=1>

7. API

The "Bad Word Filter" consists of a powerful API for run-time access.

Make sure to **include** the **name space** in your relevant source files:

```
using Crosstales.BWF;
```

7.1. Managers

These are the methods for the different managers.

7.1.1. Contains

Searches for bad words in a text and returns true if a bad word was found.

For example:

```
//check with all sources
```

```
bool isNotOk = BadwordManager.Contains("hello world");
```

```
//check with "english" and "german" as sources
```

```
bool isNotOk = BadwordManager.Contains("hello world", "english", "german");
```

Or check it with the BWFManager:

```
//check with all managers and sources
```

```
bool isNotOk = BWFManager.Contains("hello world");
```

```
//check with the BadwordManager and all sources
```

```
bool isNotOk = BWFManager.Contains("hello world", ManagerMask.BadWord);
```

```
//check with the BadwordManager and DomainManager and all sources
```

```
bool isNotOk = BWFManager.Contains("hello world", ManagerMask.BadWord |  
ManagerMask.Domain);
```

```
//check with the BadwordManager and "english" and "german" as sources
```

```
bool isNotOk = BWFManager.Contains("hello world", ManagerMask.BadWord,  
"english", "german");
```

7.1.2. GetAll

Searches for bad words in a text and returns a list with the found words.

For example:

```
//get with all sources
List<string> badwords = BadwordManager.GetAll("hello world");

//get with "english" and "german" as sources
List<string> badwords = BadwordManager.GetAll("hello world", "english",
"german");
```

Or get it from the BWFManager:

```
//get with all managers and sources
List<string> badwords = BWFManager.GetAll("hello world");

//get with the BadwordManager and all sources
List<string> badwords = BWFManager.GetAll("hello world", ManagerMask.BadWord);

//get with the BadwordManager and DomainManager and all sources
List<string> badwords = BWFManager.GetAll("hello world", ManagerMask.BadWord |
ManagerMask.Domain);

//get with the BadwordManager and "english" and "german" as sources
List<string> badwords = BWFManager.GetAll("hello world", ManagerMask.BadWord,
"english", "german");
```

7.1.3. ReplaceAll

Searches and replaces all bad words in a text.

For example:

```
//replace with all sources
string clean = BadwordManager.ReplaceAll("hello world");
//replace with "english" and "german" as sources
string clean = BadwordManager.ReplaceAll("hello world", "english", "german");
```

Or do it with the BWFManager:

```
//replace with all managers and sources
string clean = BWFManager.ReplaceAll("hello world");
```

```
//replace with the BadwordManager and all sources
string clean = BWFManager.ReplaceAll("hello world", ManagerMask.BadWord);
```

```
//replace with the BadwordManager and DomainManager and all sources
string clean = BWFManager.ReplaceAll("hello world", ManagerMask.BadWord |
ManagerMask.Domain);
```

```
//replace with the BadwordManager and "english" and "german" as sources
string clean = BWFManager.ReplaceAll("hello world", ManagerMask.BadWord,
"english", "german");
```

7.1.4. Replace

Replaces all bad words in a text.

Use this method if you already have a list of bad words (e.g. from the 'GetAll()' method):

```
//replace a list of bad words with the BadwordManager
string clean = BadwordManager.Replace("hello world", badwords);
```

Or do it with the BWFManager:

```
//replace a list of bad words with all managers
string clean = BWFManager.Replace("hello world", badwords);
```

```
//replace a list of bad words with the BadwordManager
string clean = BWFManager.Replace("hello world", badwords,
ManagerMask.BadWord);
```

7.1.5. Mark

Marks the text with a prefix and postfix from a list of bad words:

```
//mark a list of bad words with the BadwordManager and the editor settings
string marked = BadwordManager.Mark("hello world", badwords);
```

```
//mark a list of bad words with the BadwordManager as "bold"
string marked = BadwordManager.Mark("hello world", badwords, "<b>", "</b>");
```

Or do it with the BWFManager:

```
//mark a list of bad words with the BWFManager and the editor settings
string marked = BWFManager.Mark("hello world", badwords);
```

```
//mark a list of bad words with the BWFManager as "bold"  
string marked = BWFManager.Mark("hello world", badwords, "<b>", "</b>");
```

7.1.6. Unmark

Unmarks the text with a prefix and postfix.

For example:

```
//unmark a text with the BadwordManager and the editor settings  
string unmarked = BadwordManager.Unmark("hello world");
```

```
//unmark a text with the BadwordManager and "bold" markings  
string unmarked = BadwordManager.Unmark("hello world", "<b>", "</b>");
```

Or do it with the BWFManager:

```
// unmark a text with the BWFManager and the editor settings  
string marked = BWFManager.Unmark("hello world");
```

```
//unmark a text with the BWFManager and "bold" markings  
string marked = BWFManager.Unmark("hello world", "<b>", "</b>");
```

7.1.7. Check if the managers are ready

At the start-up of the "Bad Word Filter", all active managers must read and prepare the sources. This takes some time; to check if a manager is ready, all managers implement the `isReady`-property. Check it like this:

```
public IEnumerator myFunction() {  
    while(!BWFManager.isReady) {  
        yield return null;  
    }  
  
    //do your stuff  
}
```

7.1.8. Get all sources

To get an alphabetically ordered list of all sources from a manager, use it like this:

```
List<Source> src = BadwordManager.Sources;
```

Or get it the BWFManager:

```
List<Source> src = BWFManager.Sources(ManagerMask.BadWord);
```

7.1.9. Change mark/unmark prefix and postfix

To change the prefix and postfix for the mark/unmark function during run-time, do it like this (for any manager):

```
BadWordManager.MarkPrefix = "<color=blue>";
```

```
BadWordManager.MarkPostfix = "</color>";
```

7.1.10. Change the replace characters

This is only available for *BadWordFilter* and *DomainFilter*. To change the replace characters during run-time, do it like this:

```
BadWordManager.ReplaceCharacters = "?#@*&%!$";
```

```
DomainManager.ReplaceCharacters = "?#@*&%!$";
```

7.1.11. Change the character number

This is only available for *CapitalizationFilter* and *PunctuationFilter*. To change the character number during run-time, do it like this:

```
CapitalizationManager.CharacterNumber = 5;
```

```
PunctuationManager.CharacterNumber = 6;
```

7.1.12. Change to ReplaceLeetSpeak-mode

This is only available for *BadWordManager*. To change the ReplaceLeet-mode during run-time, do it like this:

```
BadWordManager.isReplaceLeetSpeak = true;
```

7.1.13. Change to SimpleCheck-mode

This is only available for *BadWordManager*. To change the SimpleCheck-mode during run-time, do it like this:

```
BadWordManager.isSimpleCheck = true; //Chinese, Japanese, Korean or Thai
```


7.2. Complete API

For more details, please see the [BadWordFilter-api.pdf](#)

8. Third-party support (PlayMaker etc.)

"Bad Word Filter" supports various assets from other publishers. Please import the desired packages from "Assets/Plugins/crosstales/BadWordFilter/3rd party".

9. Verify installation

Check if BWF is installed:

```
#if CT_BWF
    Debug.Log("BWF installed: " + Util.Constants.ASSET_VERSION);
#else
    Debug.LogWarning("BWF NOT installed!");
#endif
```

10. Upgrade to new version

Follow this steps to upgrade your version of "Bad Word Filter PRO":

1. Update "Bad Word Filter PRO" to the latest version from the "Unity AssetStore"
2. Inside your project in Unity, go to menu "File" => "New Scene"
3. Delete the "Assets/Plugins/crosstales/BadWordFilter" folder from the Project-view
4. Import the latest version downloaded from the "Unity AssetStore"

11. Important notes

After this setup, the "Bad Word Filter" is ready to use. It is important to know that it uses the **singleton**-pattern, which means that **once instantiated**, the "Bad Word Filter" will **live until** the application is **terminated**.

- **Instantiate** it inside your **first scene** or when you need it.
- Add only the **sources** you **need** (e.g. if you create a product for "English"-speaking users, only add "en" instead of all other unused languages).
- Perform only the **checks** you **need** (e.g. if excessive punctuation isn't an issue, don't check for it)

Remember: it must be instantiated before you try to access it! Otherwise it's not possible to test strings because no sources were loaded.

12. Problems, missing words, languages etc.

If you encounter any problems with this asset, just [send us an email](#) with a problem description, the Unity version and the invoice number and we will try to solve it.

We will add more bad words, languages and features over time.

If you miss some words or even an entire language, feel free to send us the data. Unfortunately, we don't speak every language on this beautiful planet, but we want to build the best bad word filter available and appreciate your effort to help us approach this goal.

If you send us some additional bad words, we'd appreciate it if you'd also include a description (in English or in German) of what the word means.

13. Release notes

See "VERSIONS.txt" under "Assets/Plugins/crosstailes/BadWordFilter/Documentation" or online:

<https://crosstailes.com/media/data/assets/badwordfilter/VERSIONS.txt>

14. Credits

"Bad Word Filter" contains some words from the following sources:

Wikipedia	http://en.wikipedia.org/wiki/Category:Profanity_by_language
Shutterstock	https://github.com/shutterstock/List-of-Dirty-Naughty-Obscene-and-Otherwise-Bad-Words

The icons are based on:

[Open Icon Library](#)

[Font Awesome](#)

Special thanks to our contributing users:

Arabic:	Hadi Reda
Greek:	Nikiforos Papagiannopoulos
Italian:	Alessio Romagnolo
Japanese:	Yoko Vögeli
Russian:	Oleksandr Voropaiev
Spanish:	Sergio Silva
Swedish:	Christian Engväll
Vietnamese:	Tuan Nguyen

15. Contact and further information

crosstales LLC

Schanzeneggstrasse 1

CH-8002 Zürich

Homepage: <https://www.crosstales.com/en/portfolio/badwordfilter/>

Email: bwf@crosstales.com

AssetStore: <https://assetstore.unity.com/lists/crosstales-42213>










Forum: <https://forum.unity.com/threads/bad-word-filter-pro-solution-against-profanity-and-obscenity.289960/>

Documentation: <https://www.crosstales.com/media/data/assets/badwordfilter/BadWordFilter-doc.pdf>

API: <http://www.crosstales.com/en/assets/badwordfilter/api>

WebGL-Demo: <https://www.crosstales.com/media/data/assets/badwordfilter/webgl/>

16. Our other assets

 <p>3D Skybox</p>	<p>Those beautiful packages contain professional 8k, HDR, stereoscopic 360° real-world skyboxes for your projects.</p>
 <p>DJ</p>	<p>DJ is a player for external music-files. It allows a user to play his own sound inside any Unity-app. It can also read ID3-tags.</p>
 <p>File Browser</p>	<p>File Browser is a wrapper for native file dialogs on Windows, macOS, Linux and UWP (WSA).</p>
 <p>Online Check</p>	<p>You need a reliable solution to check for Internet availability? Here it is!</p>
 <p>Radio</p>	<p>Radio allows implementing free music from Internet radio stations into your project..</p>
 <p>RT-Voice</p>	<p>RT-Voice uses the computer's (already implemented) TTS (text-to-speech) voices to turn the written lines into speech and dialogue at run-time! Therefore, all text in your game/app can be spoken out loud to the player.</p>
 <p>True Random</p>	<p>True Random can generate "true random" numbers for you and your application. The randomness comes from atmospheric noise, which for many purposes is better than the pseudo-random number algorithms typically used in computer programs.</p>
 <p>Turbo Backup</p>	<p>Turbo Backup is the fastest and safest way to backup your Unity project. It only stores the difference between the last backup, this makes it incredible fast.</p>
 <p>Turbo Builder</p>	<p>Turbo Builder creates builds for multiple platforms in one click. It works together with Turbo Switch to offer an incredible fast build pipeline.</p>



[Turbo Switch](#)

Turbo Switch is a Unity editor extension to reduce the time for assets to import during platform switches. We measured speed improvements up to 100x faster than the built-in switch in Unity.