

Run

- ⌘R Run
- ⌘U Test
- ⌘I Profile
- ⇧⌘B Analyze
- ⌘. Stop

Navigators

- ⌘1 Project
- ⌘2 Symbol
- ⌘3 Search
- ⌘4 Issue
- ⌘5 Debug
- ⌘6 Breakpoint
- ⌘7 Log

Debug

- ⇧⌘Y Pause
- F6 Step Over
- F7 Step Into
- F8 Step Out

Tabs

- ⌘T New Tab
- ⌘W Close Tab
- ⇧⌘} Next Tab
- ⇧⌘{ Previous Tab

Editor (segmented)

- ⌘↩ Standard
- ⌘↶ Assistant
- ⇧⌘↷ Version

View (toggle)

- ⌘0 Navigator
- ⇧⌘Y Debug
- ⌘U Utilities



Inspectors

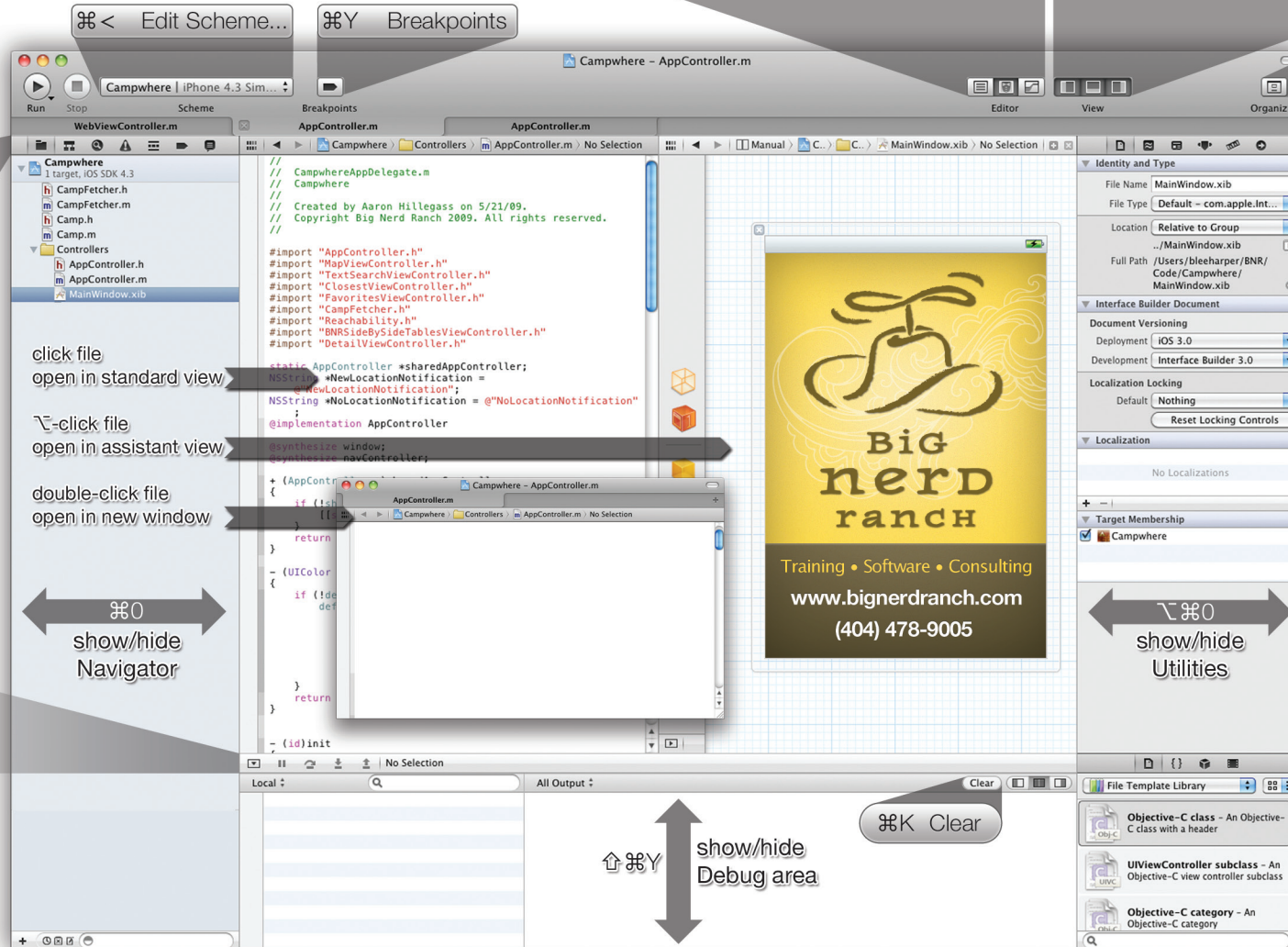
- ⌘1 File
- ⌘2 Quick Help
- ⌘3 Identity
- ⌘4 Attributes
- ⌘5 Size
- ⌘6 Connections

Libraries

- ⇧⌘1 File Template
- ⇧⌘2 Code Snippet
- ⇧⌘3 Object
- ⇧⌘4 Media

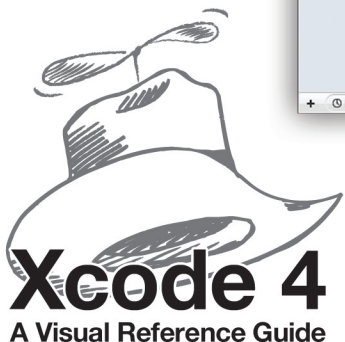
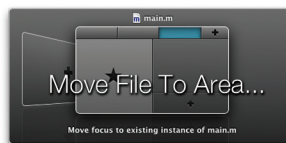
KEY

- ⌘ command
- ⇧ shift
- ⌥ option
- ⌘ control
- ↩ return



Focus

- ⌥. Move Focus To Next Area
- ⇧⌥. Move Focus To Previous Area



Xcode 4

Text Commands

KEY

⌘ command
⇧ shift

⌥ option
⌘ control
⌘ escape

Basics

⌘C Copy
⌘X Cut
⌘V Paste
⌘Z Undo

Find

⌘F Find...
⌥⌘F Find & Replace...
⌘G Find Next
⇧⌘G Find Previous

Line (or selection)

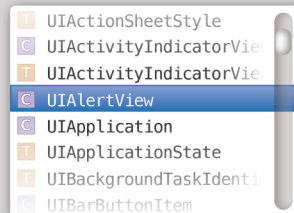
⌘] → Shift Right
⌘[← Shift Left
⌘⌥ Re-Indent
⌘/ //Comment

Jump to...

→ Next Character `|return sampleClass;`
^→ Next Subword `return |sampleClass;`
⌥→ Next Word `|return sampleClass;`
⌘→ End of Line `|return sampleClass;`

Hold ⇧ to **Highlight** Use ← to move backwards

⌘ Show Completion List
^ Next Completion
^> Previous Completion



⌘⇧ Counterpart

⌘+click OR ⌘D

Definition in Standard Window



⌥⌘+click OR ⌥⌘D

Definition in Assistant Window



⌘+double-click

Definition in New Window



⌘/ Next Placeholder

`initWithTitle:(NSString *) message:(NSString *)`

⌘? Previous Placeholder

`initWithTitle:(NSString *) message:(NSString *)`

Training • Software • Consulting

www.bignerdranch.com

(404) 478-9005



Big
nerd
ranch