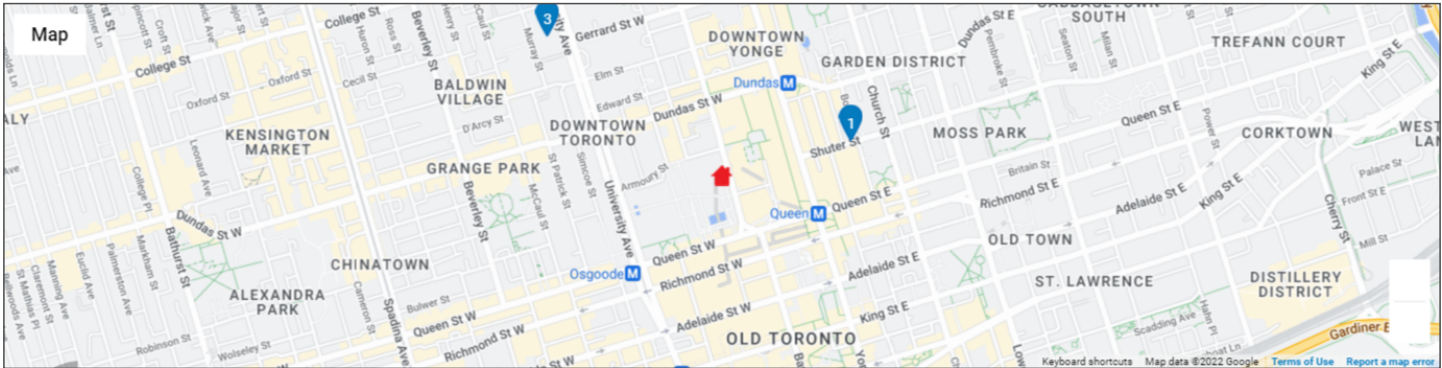


# Wait Times | Hip Replacement

Time from Referral to First Clinician Appointment (Wait 1)

Reporting Period: May 2022

Results returned are based on hospitals reporting completed surgical volumes using your search criteria entered.



**Note:** Please check travel times before starting your trip. Distances are measured in a straight line and may not reflect the best travel route.

Patients with emergency conditions (Priority 1) are seen immediately and are not included in wait times data. Priority levels 2, 3, and 4 and target times are set by surgeons, specialists, and health care administrators, based on clinical evidence, to guide treatment decisions and improve patient access and outcomes.

Priority 4 Patients	Priority 3 Patients	Priority 2 Patients
Patients who should be treated within a target time of <b>182 Days</b>	Patients who should be treated within a target time of <b>90 Days</b>	Patients who should be treated within a target time of <b>30 Days</b>

Ontario Provincial Average

Overall Wait 1

86%

0%100%

Patients seen within the target time

Priority 4 Patients

Waited on average **67 Days**

Priority 3 Patients

Waited on average **66 Days**

Priority 2 Patients

Waited on average **70 Days**

1

St. Michael's Hospital

30 Bond Street  
Toronto, ON M5B1W8

Distance: 0.9 km

Overall Wait 1

97%

0%100%

Patients seen within the target time

Priority 4 Patients

Waited on average **55 Days**

Priority 3 Patients

No surgeries in reporting period

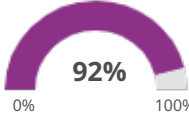
Priority 2 Patients

No surgeries in reporting period

2

**Women's College Hospital**  
76 Grenville Street  
Toronto, ON M5S1B2  
  
**Distance:** 1.0 km

Overall Wait 1



92%

0% 100%

Patients seen within the target time

Priority 4 Patients

Waited on average  
**45 Days**

Priority 3 Patients

Number too small to report

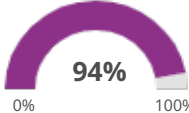
Priority 2 Patients

No surgeries in reporting period

3

**Sinai Health System - Mount Sinai Hospital**  
600 University Avenue  
Toronto, ON M5G1X5  
  
**Distance:** 1.1 km

Overall Wait 1



94%

0% 100%

Patients seen within the target time

Priority 4 Patients

Waited on average  
**56 Days**

Priority 3 Patients

Number too small to report

Priority 2 Patients

No surgeries in reporting period

**Learn why some data is not available.**

<https://www.hqontario.ca/System-Performance/Measuring-System-Performance/When-and-Why-Data-is-Not-Reported>