



Net and Credit Summary (Total)

€ 144.00

Total NET Sales

€ 31.49

Total VAT Sales

55.50

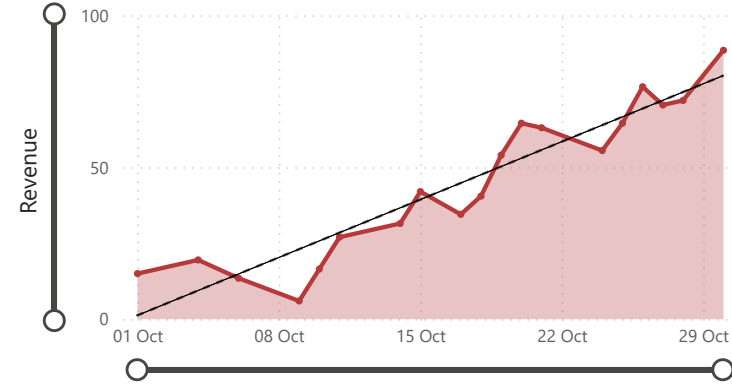
Total NET Credits

€ 11.46

Total VAT Credits

Global Revenue (Trending)

Trend across all markets.



Net and Credit Summary (Balance)

88.50

Sales Balance

€ 20.03

VAT Balance

Top 5 Markets by Revenue

	Transactions	NET	VAT	Rate
Portugal	3	€ 27.00	€ 6.21	23.0%
Ireland	2	€ 19.50	€ 4.49	23.0%
Czechia	1	€ 13.50	€ 2.84	21.0%
Finland	1	€ 10.50	€ 2.52	24.0%
Slovenia	1	€ 9.00	€ 1.98	22.0%
Total	8	€ 79.50	€ 18.03	

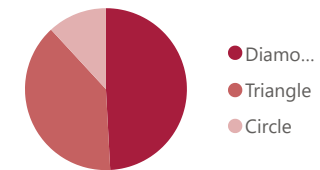
Credits/Sales Ratio

Total credit notes should be less than 10% of original orders.



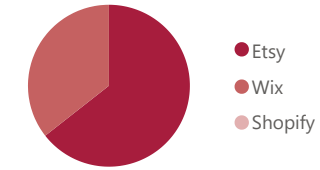
Product by Revenue

Hover over chart for more detail.



Marketplace by Revenue

Hover over chart for more detail.



Build a visual ... >>

Visual types



Off Suggest a type

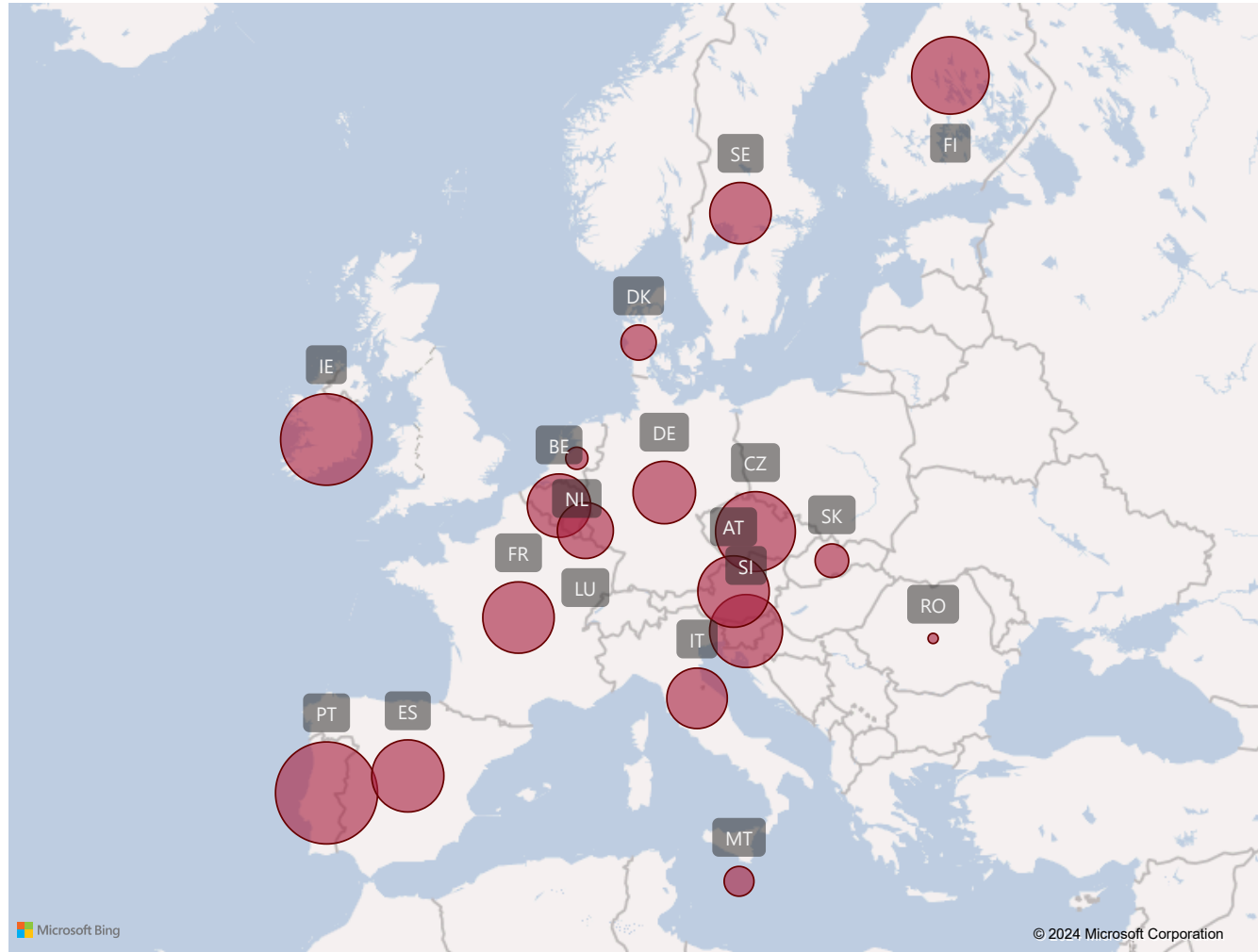
Data

+Add data



## VAT by Country

Breakdown of VAT position for each market. Hover over bubbles for more detail.



## Country

Select all	AT	BE	CZ
DE	DK	ES	FI
FR	IE	IT	LU
MT	NL	PT	RO
SE	SI	SK	

## Build a visual



Visual types



☐ Off Suggest a type

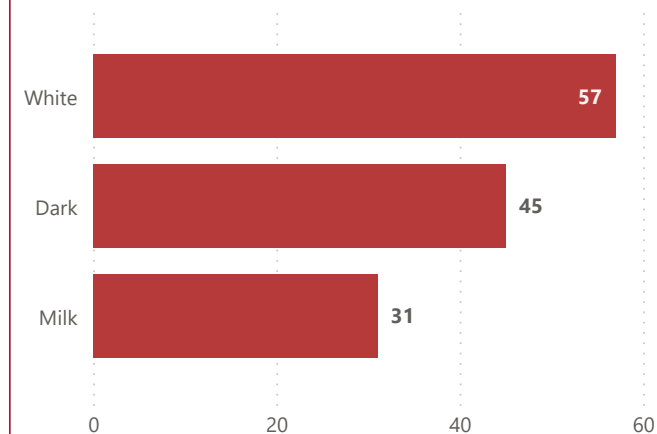
Data

+Add data



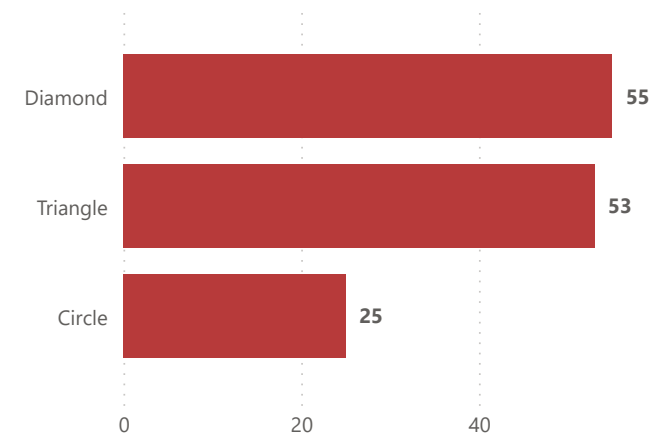
### Orders by Product Type

Hover over chart for more detail.



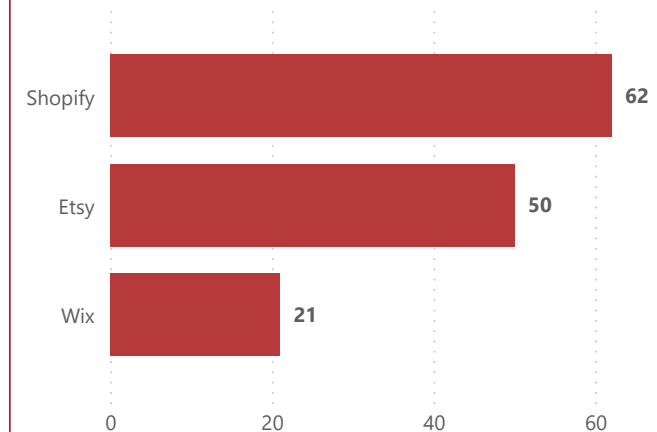
### Orders by Product Shape

Hover over chart for more detail.



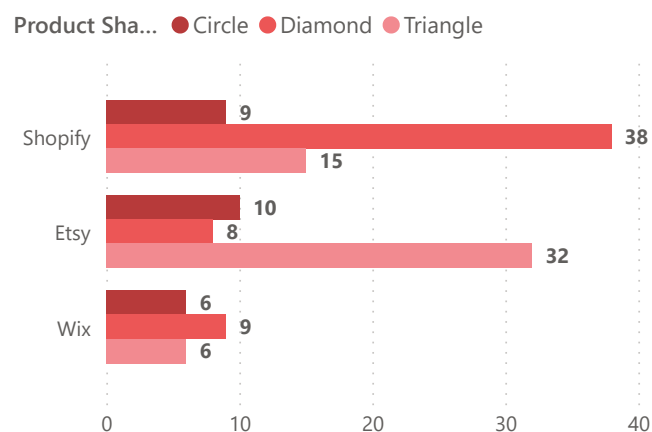
### Orders by Market Platform

Hover over chart for more detail.




### Orders by Combined Details

Hover over chart for more detail.



### Country



## Build a visual



Visual types



☐ Off Suggest a type

Data

+Add data



## Key Influencer Analysis

Key influencers   Top segments



What influences Platform to be Etsy ?

When...

....the likelihood of  
Platform being Etsy  
increases by

NET goes up 6.88

1.88x

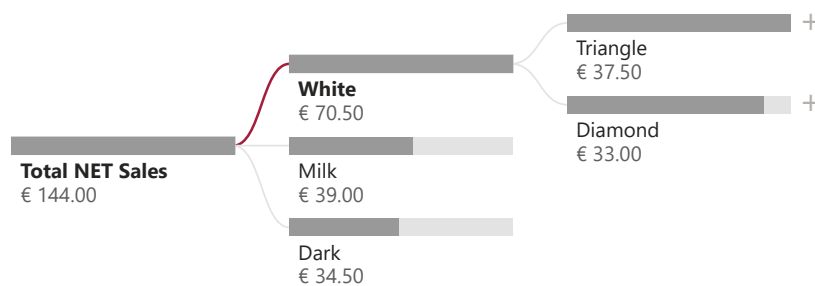
Sum of Quantity goes up  
2.29

1.39x

## Sales Decomposition Tree

**Chocolate** x

**Shape** x



## Build a visual



Visual types



☐ Off   Suggest a type

Data

+ Add data