

TOP 10 COIN MARKET CAP VISUALIZATION ANALYSIS

Bitcoin
\$1,270,000,000,000

BNB
\$86,800,000,000

Cardano
\$13,770,000,000

Dogecoin
\$16,700,000,000

Ethereum
\$316,490,000,000


Solana
\$70,940,000,000

Tether
\$119,270,000,000

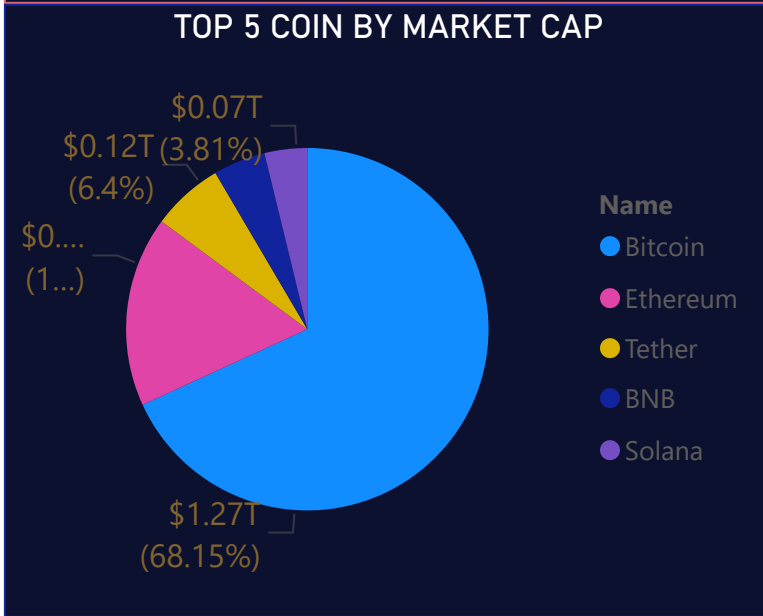
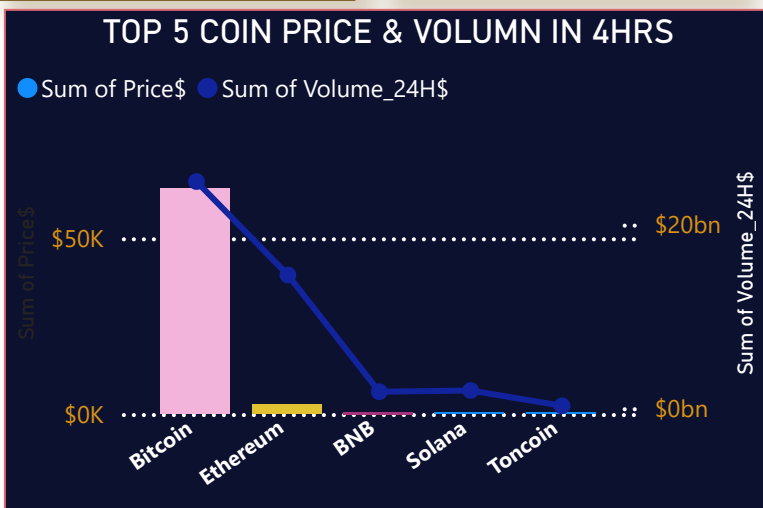
Toncoin
\$14,730,000,000

USDC
\$36,080,000,000

XRP
\$33,280,000,000



% CHANGE IN 1HR	% CHANGE IN 24HRS	% CHANGE IN 7DAYS	SUM OF VOLUME IN 24HRS	SUM OF AMRKET CAP
35.40%	186.50%	443.10%	\$101.5...	\$1.98T



Name	Sum of Percent_Change_1H	Sum of Percent_Change_24H	Sum of Percent_Change_7D
USDC	0.00%	1.00%	0.00%
Tether	1.00%	0.00%	0.00%
Toncoin	23.00%	212.00%	109.00%
Cardano	24.00%	290.00%	1321.00%
BNB	26.00%	706.00%	0.00%
XRP	35.00%	13.00%	92.00%
Ethereum	49.00%	11.00%	818.00%
Solana	49.00%	69.00%	893.00%
Bitcoin	63.00%	71.00%	265.00%
Dogecoin	84.00%	492.00%	933.00%
Total	354.00%	1865.00%	4431.00%

