

Dashboard Control by Service Point

service_point_name	location_name
Alight - GSMA Bidi Bidi Zone 5	Bidi Bidi Zone 5
ANC/HIV - Mahama 1 Health Center	Mahama camp
ANC/PMTCT/HIV - Nyabiheke Health Centre	Nyabiheke camp
Bidi Bidi Zone 5: Food Pulse	Bidi Bidi Zone 5
Bidi Bidi Zone 5: Livelihoods Pulse	Bidi Bidi Zone 5
Bidi Bidi Zone 5: WASH Pulse	Bidi Bidi Zone 5
Community Pulse: Bidi Bidi Zone 5 - Phone Calling	Bidi Bidi Zone 5
Community Pulse: Laascaanood - Phone Calling	Laas Caanood

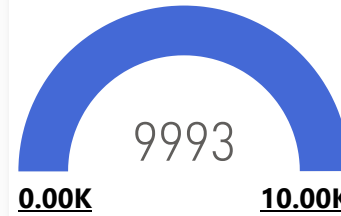
Suggestion

Ask a question about your data

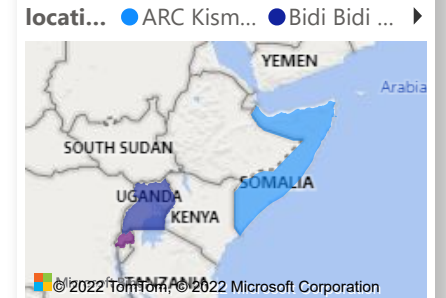
Try one of these to get started

count service types

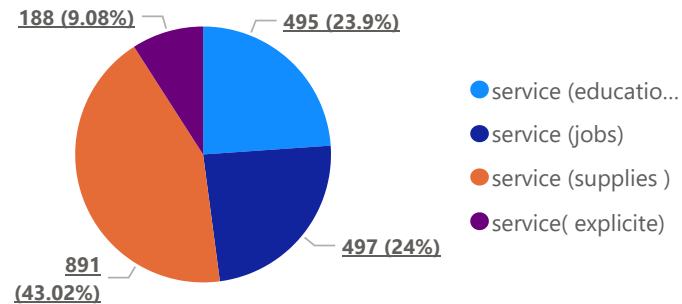
Count of Ideas



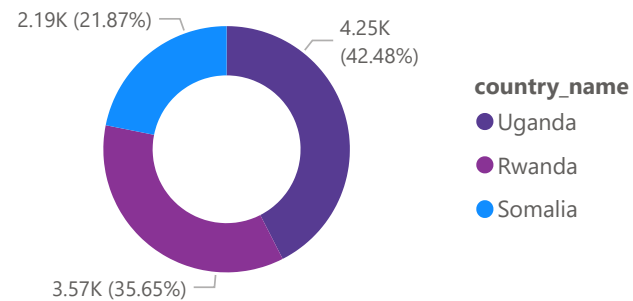
Location by Country



Desired Services by Ideas

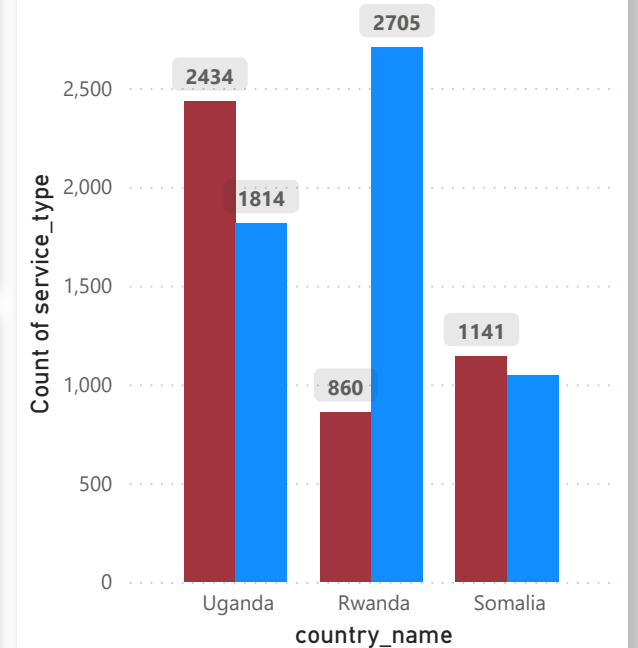


Percentage of Services by Country

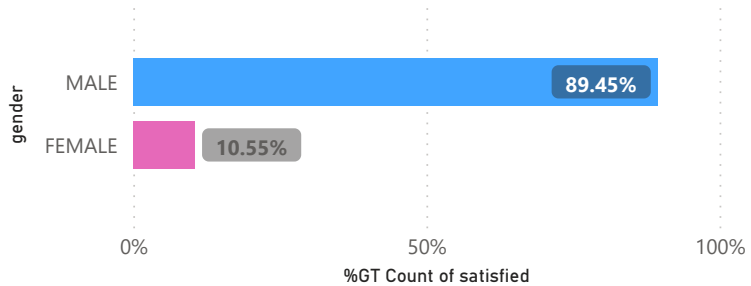


Services Satisfaction by Country

satisfied ● False ● True



Percentage of satisfied by gender



Percentage of Service Type by location

