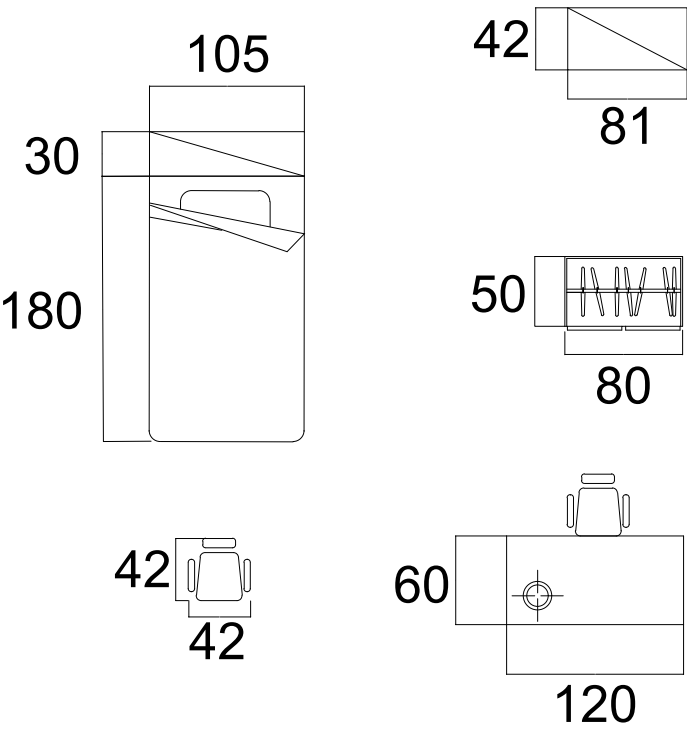


作業01_空間單元分析

M10632022

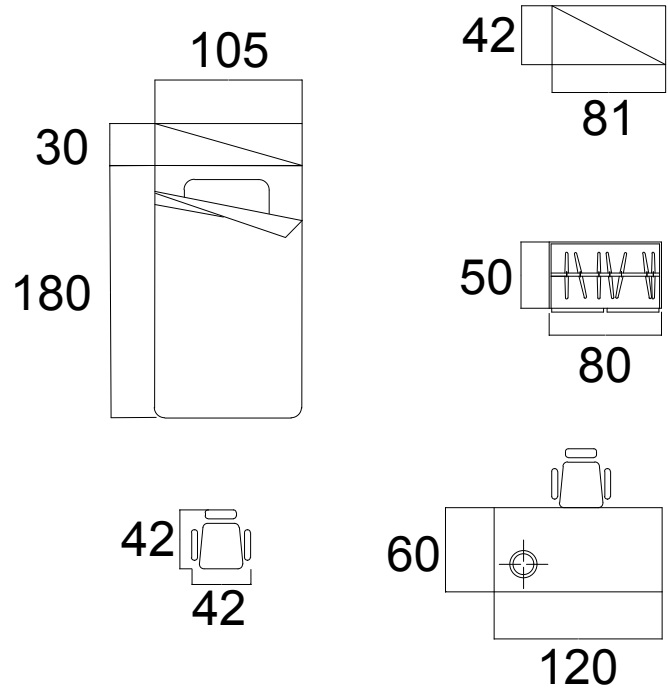
劉奕賢

臥房_單人床



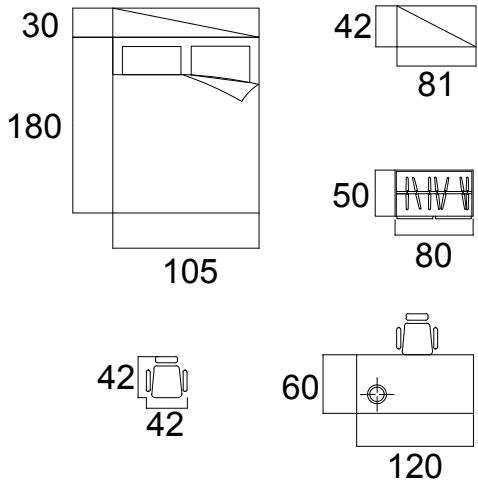
	180	210	240	270	300
180					
210					
240					
270					
300					

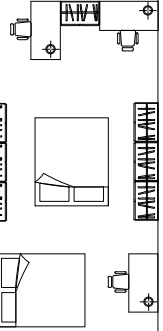
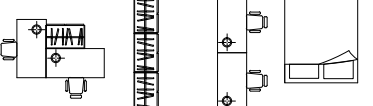
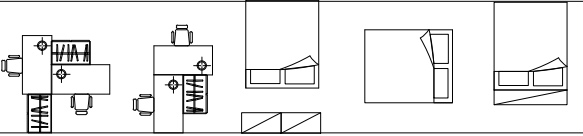
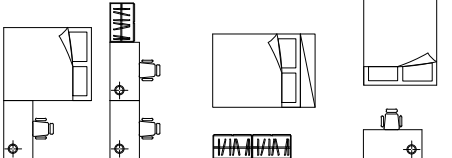
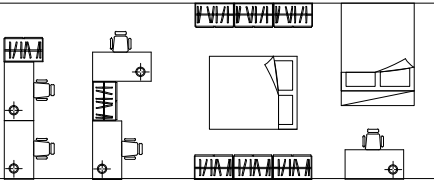
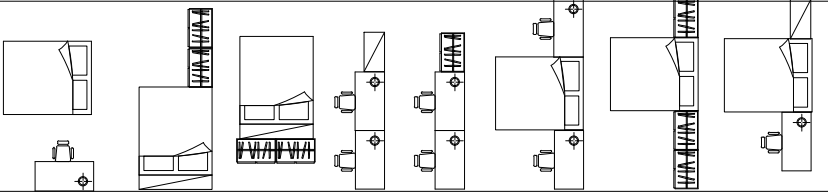
臥房_單人床X2



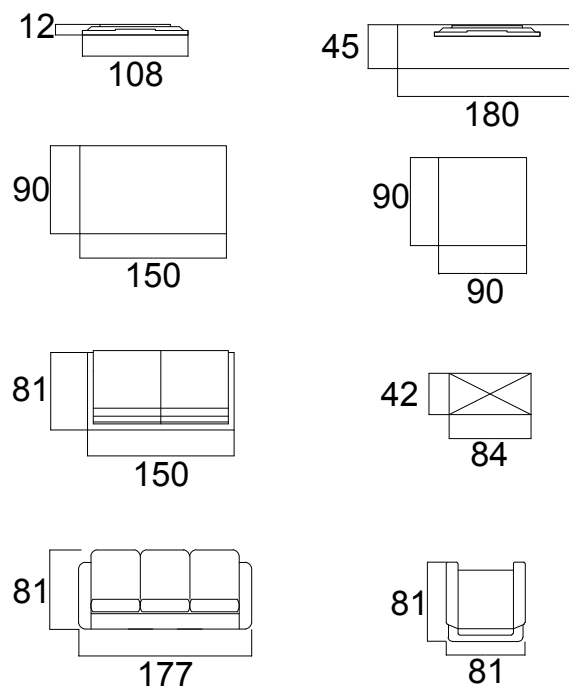
臥房_單人床X2					
	240	270	300	330	360
<p>105 81 30 180 42 50 80 60 120</p>					
240					
270					
300					
330					
360					

臥房_雙人床



 210	 240	 270	 300	 330	 360	 390
 210	 240	 270	 300	 330	 360	 390

客廳



客廳

12
108

45
180

90
150

90
90

81
150

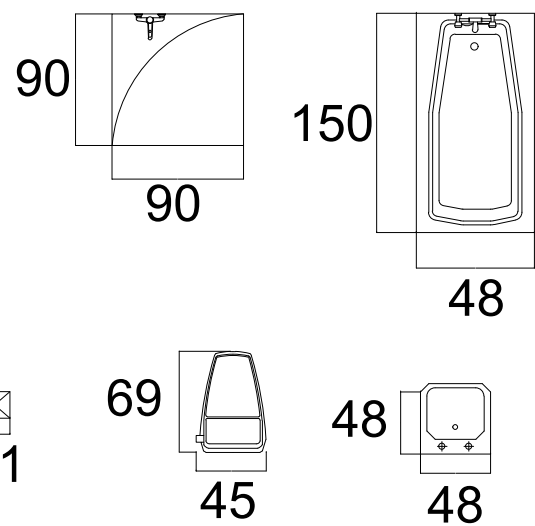
42
84

81
177

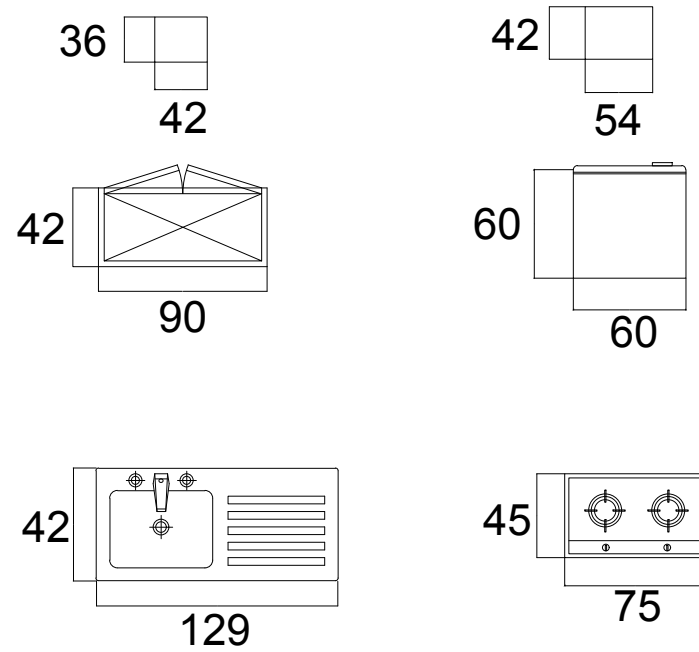
81
81

		210	240	270	300	330	360	390
	210							
	240							
	270							
	300							
	330							
	360							
	390							

浴室

[illegible]

廚房



廚房

36

42

42

90

42

129

42

54

60

60

45

75

180

210

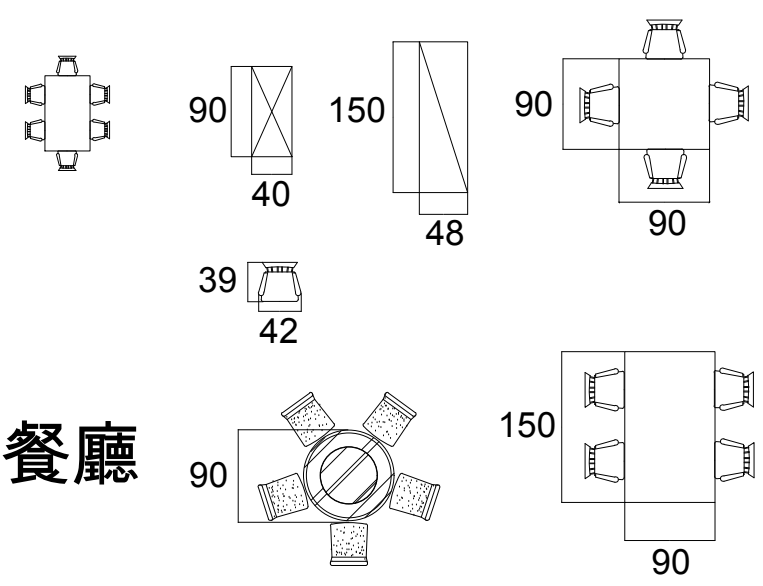
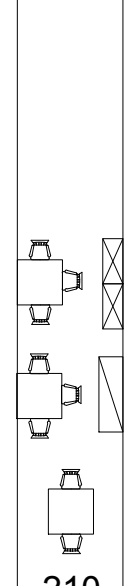
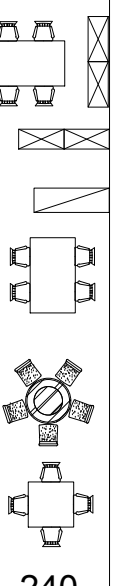
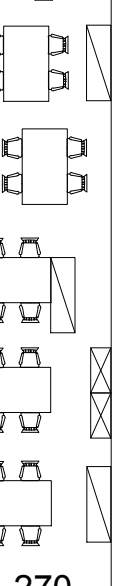
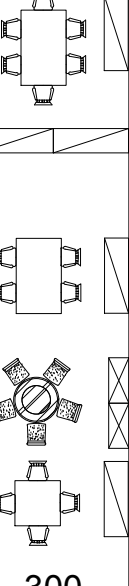
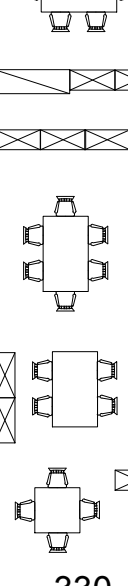
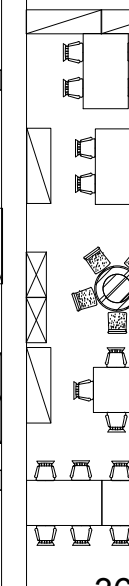
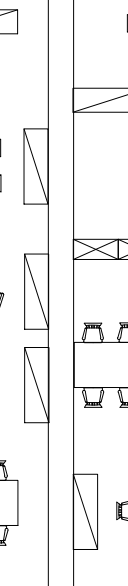
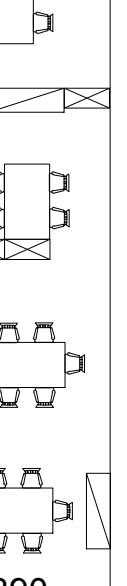



240

270

300

330

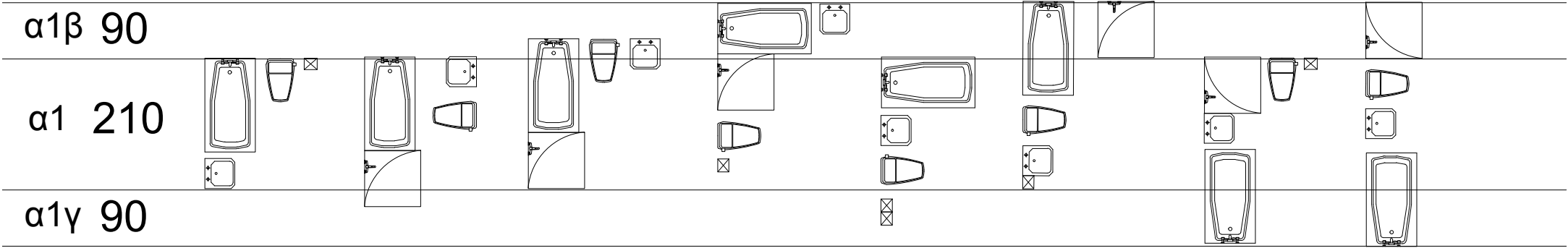
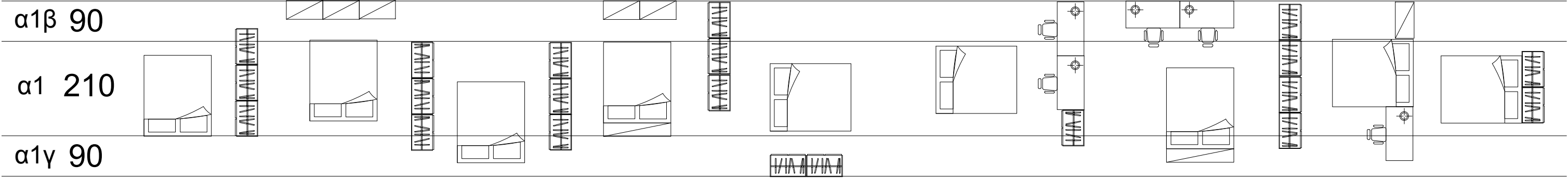
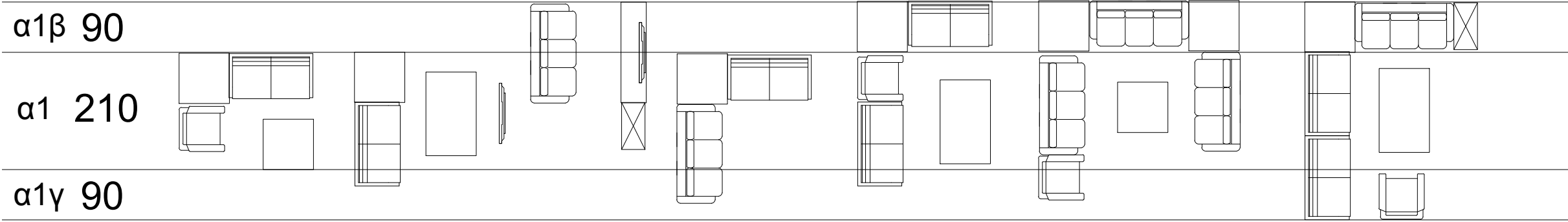
	180
	210
	240
	270
	300
	330

<div>餐廳</div> <div></div>					210
					240
					270
					300
					330
					360
					390
					210
					240
					270
					300
					330
					360
					390

$\alpha1\beta$ 90						
$\alpha1$ 210	Lmin	Lmax	NBmin	NBmax	BAmin	BAmax
$\alpha1\gamma$ 90						

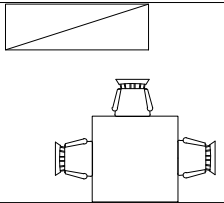
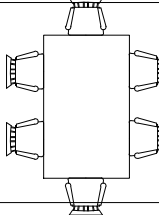
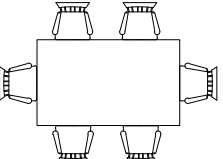
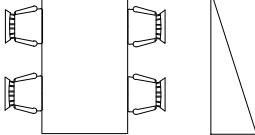
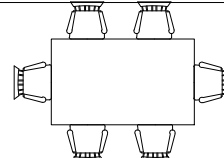

作業02_
 區帶組成

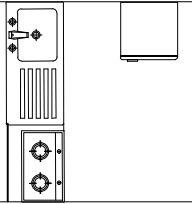
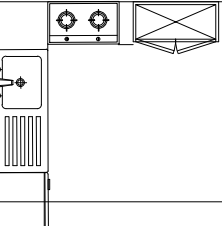
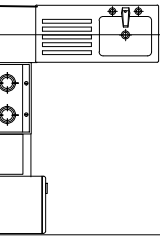
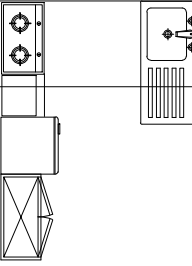
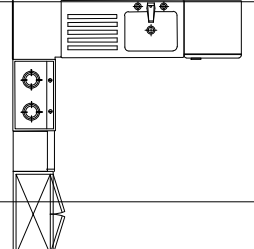
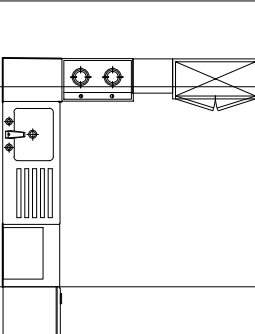
$\alpha1$

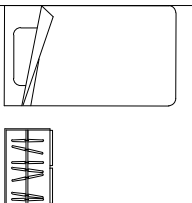
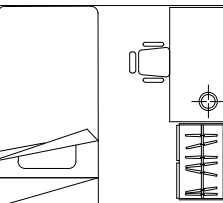
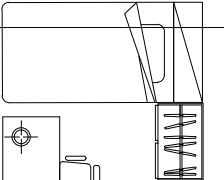
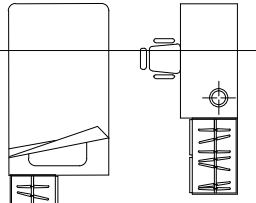

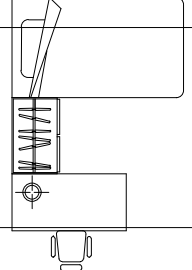


$\alpha 2 \gamma \ 90$						
$\alpha 2 \ 210$	Dmin	Dmax	Kmin	Kmax	Bmin	Bmax
$\alpha 2 \beta \ 60$						

$\alpha 2$

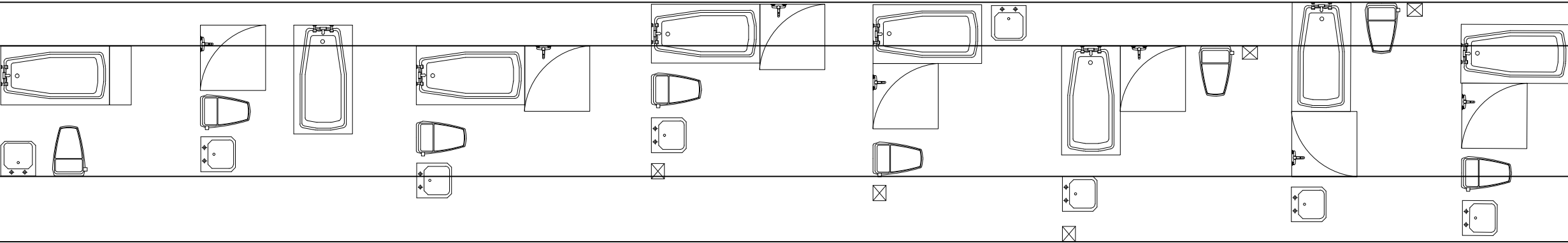
$\alpha 2 \gamma \ 90$						
$\alpha 2 \ 210$						
$\alpha 2 \beta \ 60$						

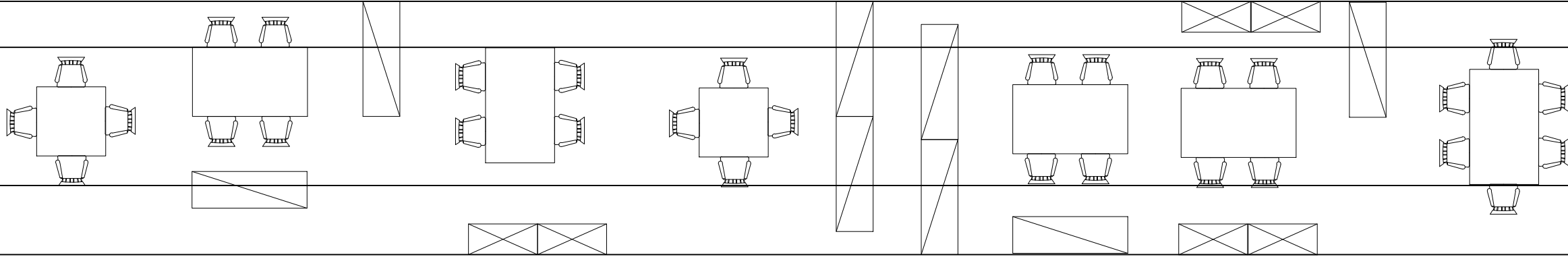
$\alpha 2 \gamma \ 90$						
$\alpha 2 \ 210$						
$\alpha 2 \beta \ 60$						

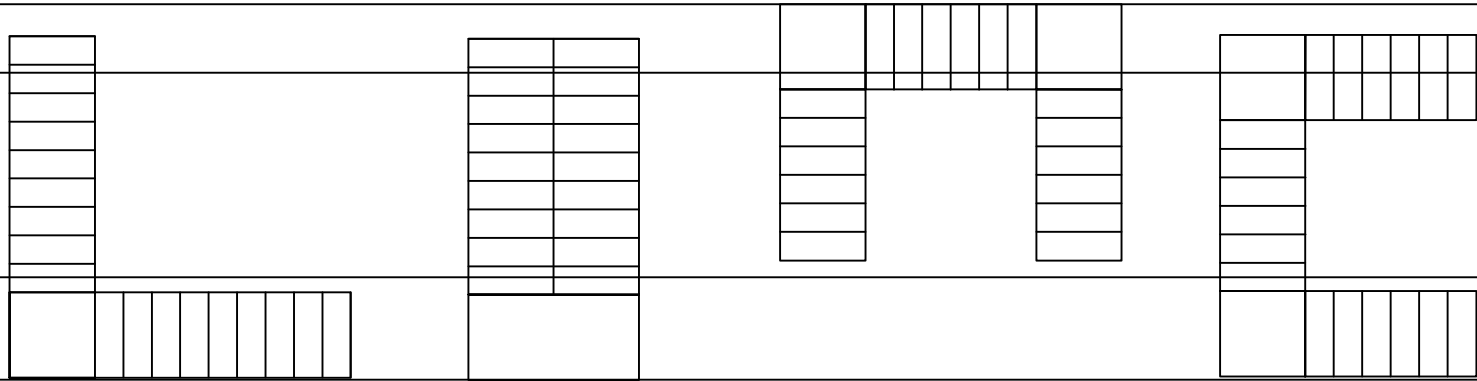
$\alpha 2 \gamma \ 90$						
$\alpha 2 \ 210$						
$\alpha 2 \beta \ 60$						

$\alpha 2\beta$ 60				
β 180	BAmin	BAmax	Dmin	Dmax
$\alpha 1\beta$ 90				

β

$\alpha 2\beta$ 60				
β 180				
$\alpha 1\beta$ 90				

$\alpha 2\beta$ 60				
β 180				
$\alpha 1\beta$ 90				

$\alpha 2\beta$ 60				
β 180				
$\alpha 1\beta$ 90				

$\alpha 2\gamma$ 90								
$\alpha 2$ 210	D							
$\alpha 2\beta$ 90								
	300	90						
$\alpha 2\gamma$ 90								
$\alpha 2$ 210	B	A						
$\alpha 2\beta$ 90								
	300	90						
$\alpha 2\gamma$ 90								
$\alpha 2$ 210	D	A						
$\alpha 2\beta$ 90								
	300	90					300 90	
$\alpha 2\gamma$ 90								
$\alpha 2$ 210	K	A					樓梯 A	
$\alpha 2\beta$ 90								
	270	120					270 120	
$\alpha 2\gamma$ 90								
$\alpha 2$ 210	B	A					D A	
$\alpha 2\beta$ 90								
	270	120					240 150	
$\alpha 2\gamma$ 90								
$\alpha 2$ 210	K	A					K 樓梯	
$\alpha 2\beta$ 90								
	240	150					240 150	
$\alpha 2\gamma$ 90								
$\alpha 2$ 210	B	樓梯					D 樓梯	
$\alpha 2\beta$ 90								
	210	180					210 180	
$\alpha 2\gamma$ 90								
$\alpha 2$ 210	B	K					K B	
$\alpha 2\beta$ 90								

[illegible]

ß