

Diversity & Inclusion

Department

All



Job Level

All



Age Group

All



Region Group

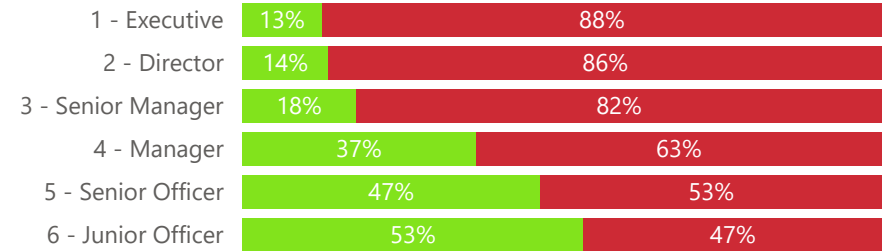
All



Hiring - KP1

Count of Employee ID by Job Level

Gender ■ Female ■ Male



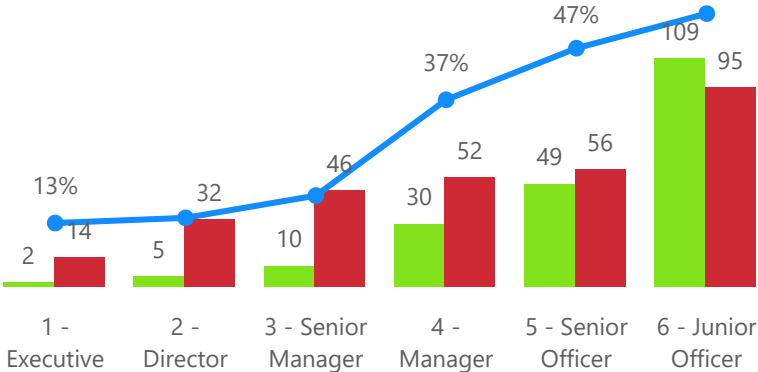
41%

% Female

59%

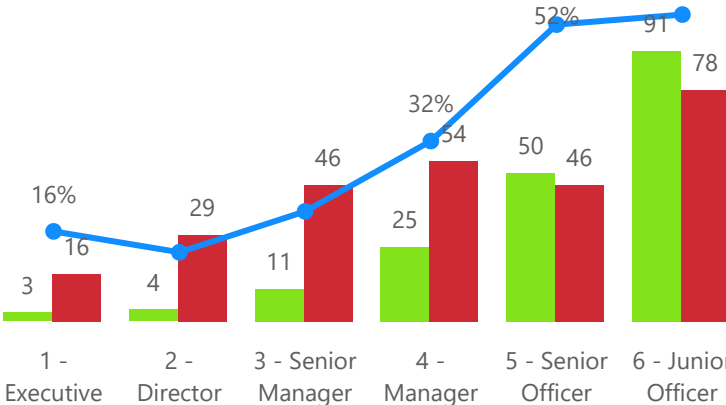
% Male

Gender ■ Female ■ Male ● % Female



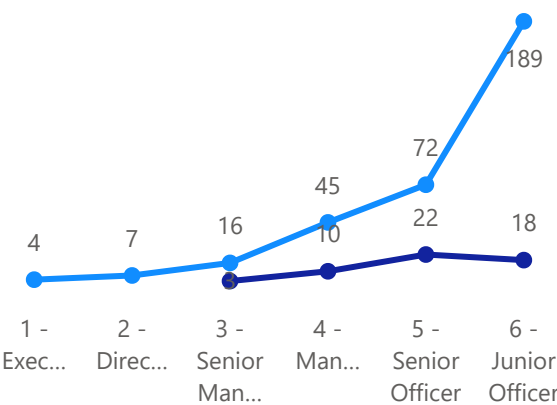
Promotions (this year) - KP2

Gender ■ Female ■ Male ● % Female



Turnover Rate (FY20 leaver - KP3)

FY20 leaver? ● No ● Yes



FY20 leaver? ● No ● Yes

