

Olympic Dataset Analysis



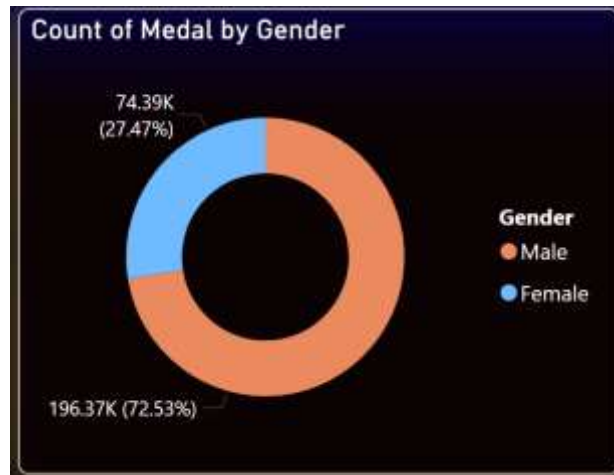
Problem Statements:

Analyze the dataset and review the following problem statements.

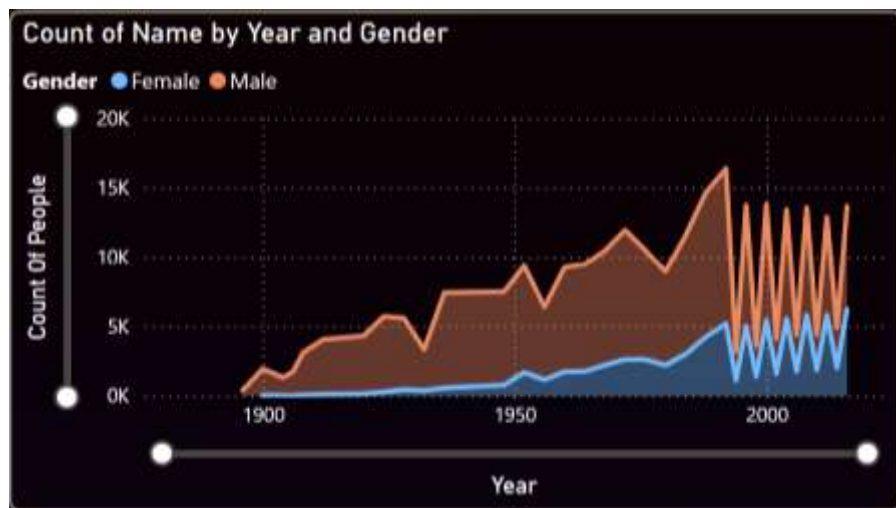
1. Medals Won by Gender%
2. Male and Female Ratios by Year
3. Top 10 Countries by Medals
4. Top Olympic Medalists by Total Medals
5. Total Number of Participating Countries
6. Total Number of Sports

Solutions:

1. Medals Won by Gender%



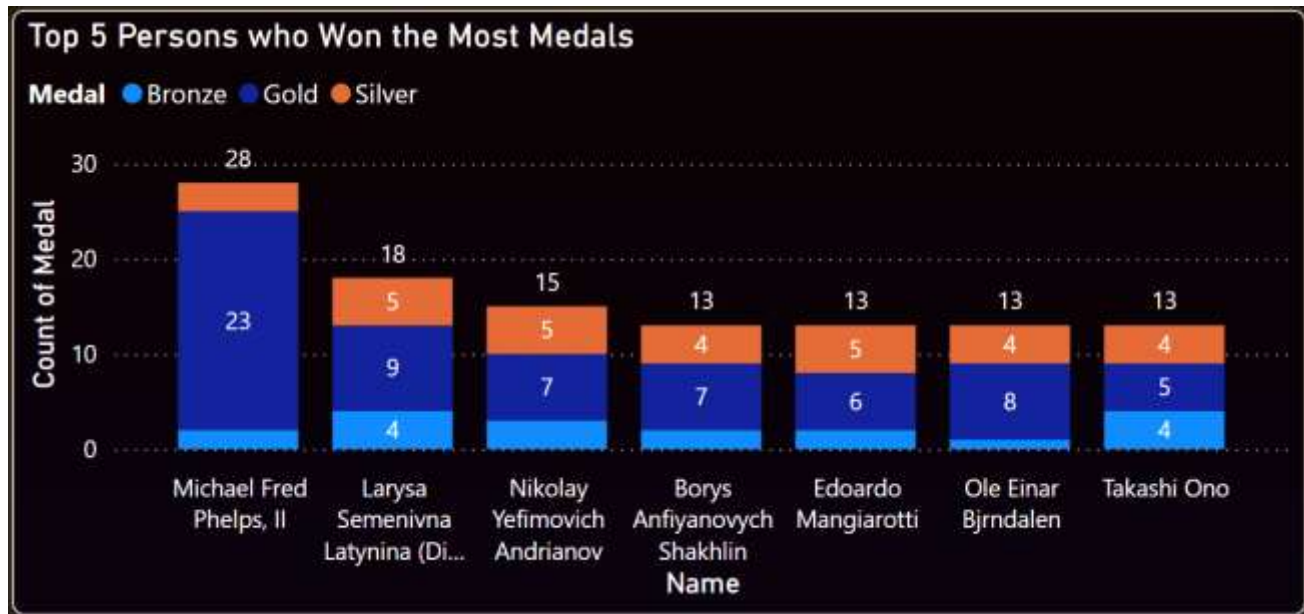
2. Male and Female Ratios by Year



3. Top 5 Countries by Medals

Country	Bronze	Gold	Silver	Total
Australia	522	368	459	1349
Canada	451	463	438	1352
France	666	501	610	1777
Germany	1260	1301	1195	3756
Hungary	371	432	332	1135
Italy	531	575	531	1637
Russia	1178	1599	1170	3947
Sweden	535	479	522	1536
UK	651	678	739	2068
USA	1358	2638	1641	5637
Total	7523	9034	7637	24194

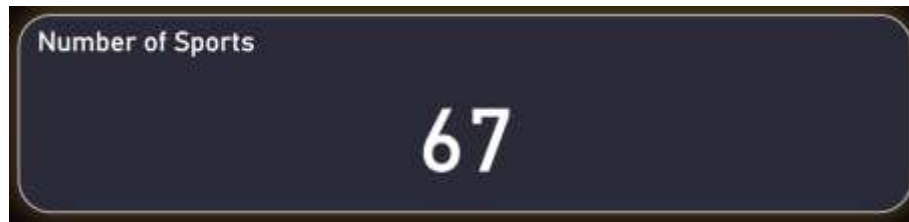
4. Top Olympic Medalists by Total Medals



5. Total Number of Medal Winning Participating Countries



6. Total Number of Sports



Link to the GitHub Repository: <https://github.com/hrishinthecoder/Olympic-Dashboard-PowerBI->

Link to the PowerBI Report: https://app.powerbi.com/links/cBPsV0G4r0?ctid=6ef33993-a22d-4072-84ca-afc10ca48665&pbj_source=linkShare