

# Credit Card Transaction Report

Revenue

57M

Total Interest

8M

Trans Amount

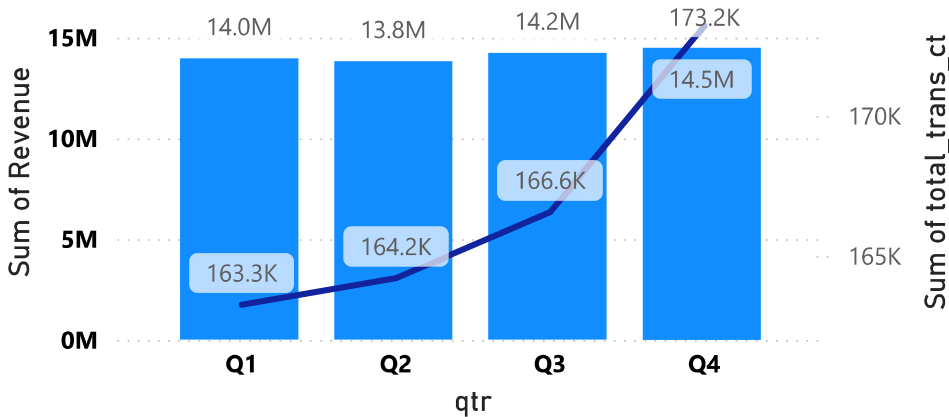
46M

Trans Count

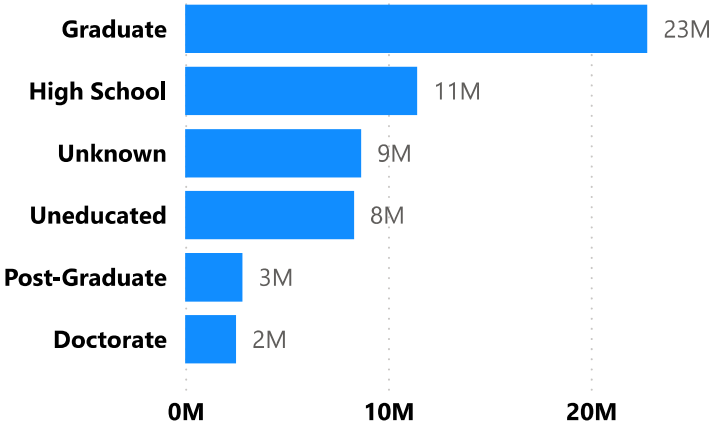
667K

QTR revenue and total Transactions Count

● Sum of Revenue ● Sum of total\_trans\_ct



Revenue by Education Level



Card Type

Blue

Gold

Platinum

Silver

Income Group

High

Low

Med

Gender

F

M

card_category	Sum of Revenue	Sum of total_trans_amt	Sum of interest_earned
Blue	47188612	37840749	6614173
Gold	2533682	2091362	384755
Platinum	1135608	953314	161629
Silver	5659109	4647596	821923
Total	56517011	45533021	7982480

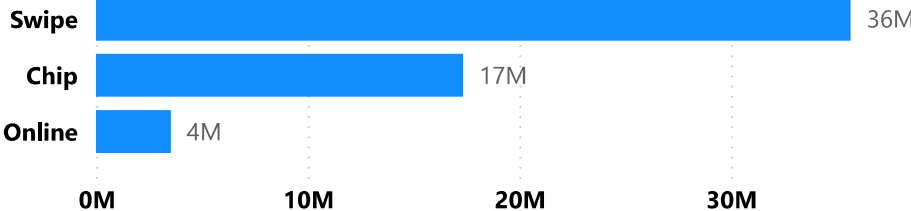
week\_start\_date

All

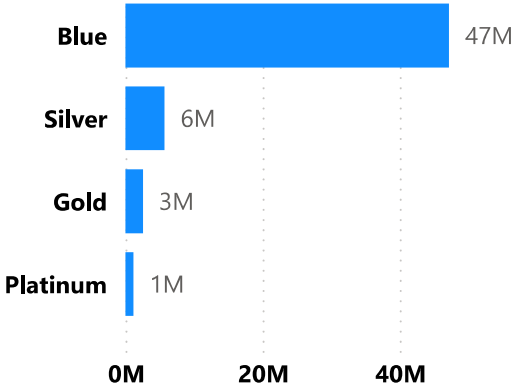
Quarter

All

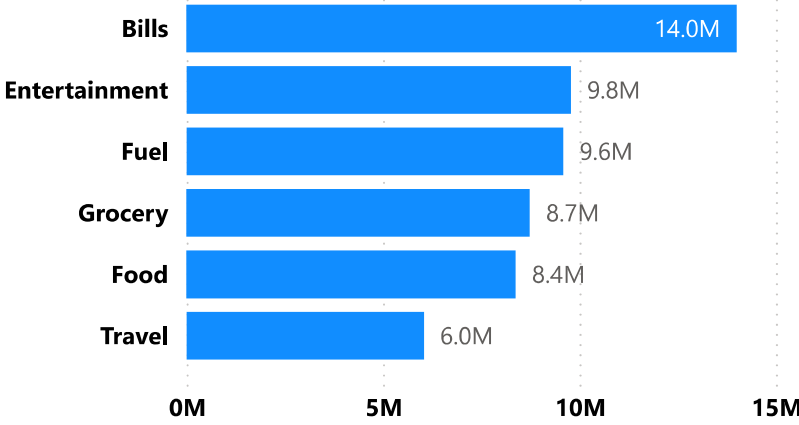
Revenue by Transaction Channel



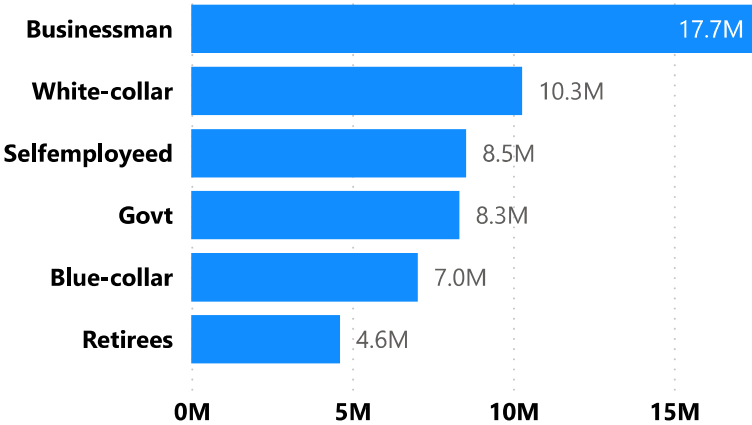
Revenue by Card Category



Revenue by Expense Category



Revenue by Customer Job



# Credit Card Customer Report

Revenue

57M

Total Interest

8M

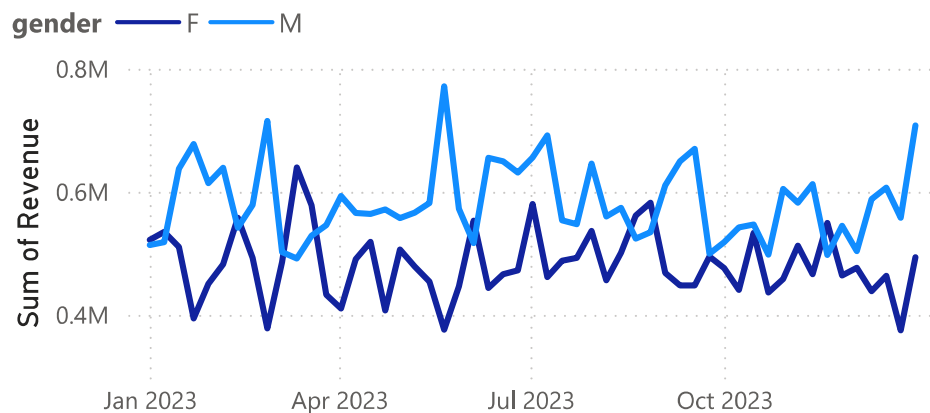
Total Income

588M

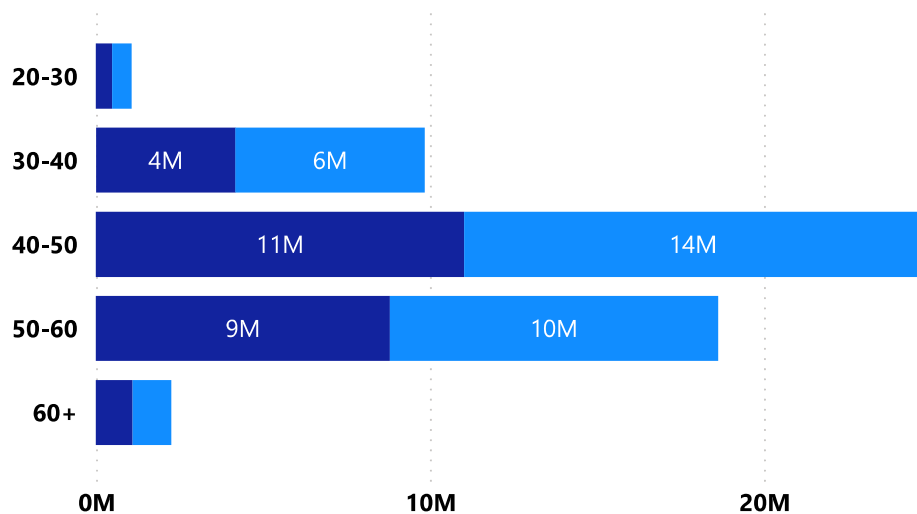
CSS

3.19

Revenue by Week



Revenue by Age Group



Card Type

Blue

Gold

Platinum

Silver

week\_start\_date

All

Quarter

All

Gender

M

F

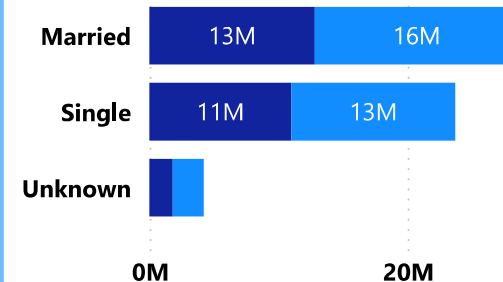
31M

26M

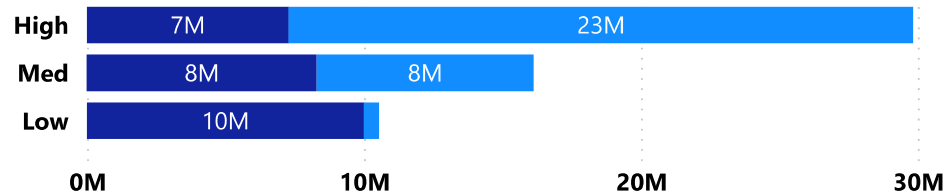
customer_job	Sum of Revenue	Sum of interest_earned	Sum of income
Blue-collar	7040606	967751	73516911
Businessman	17697472	2584604	190350431
Govt	8335534	1182231	90834727
Retirees	4617448	641692	49619308
Selfemployed	8542826	1141510	77659931
White-collar	10283124	1464691	105618475
Total	56517011	7982480	587599783

delinquent_acc	%GT Count of delinquent_acc
0	93.94%
1	6.06%
Total	100.00%

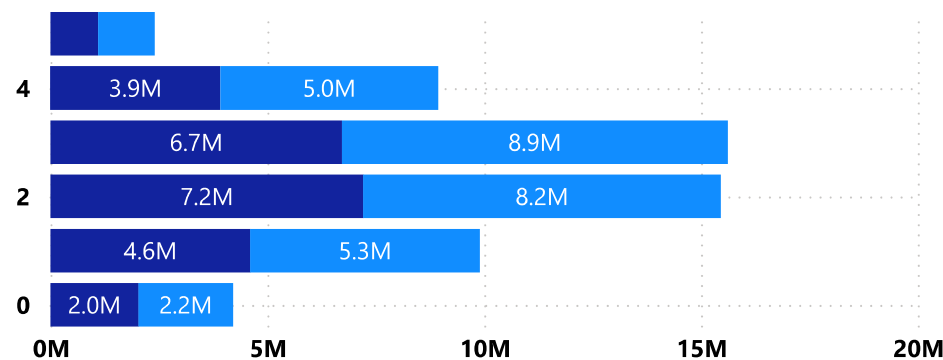
Revenue by Marital Status



Revenue by Income Category



Revenue by Dependent Count



Revenue of Top 5 States

