

Biogas Data- Analytics Dashboard

Month

All

41K

Sum of Feeding (kg)

46K

Sum of Food Received (kg)


178

Sum of Generator Actual (hr)

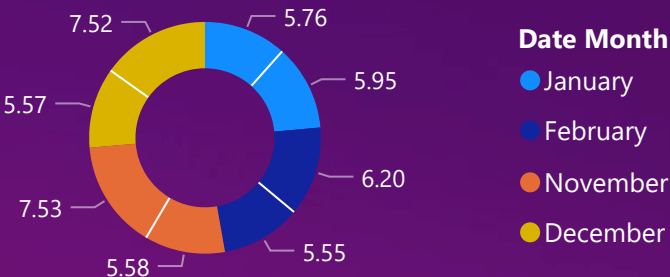
200

Sum of Power Generated Actual (kWh)

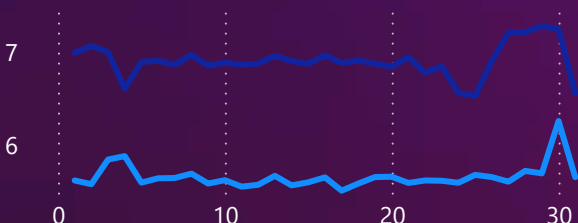
Sum of Feeding (kg) by Month



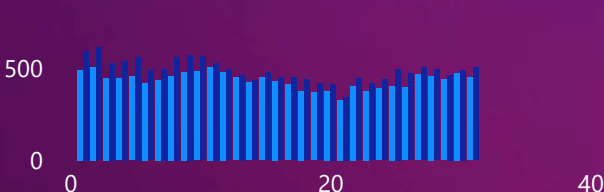
Average of Food pH / Slurry pH by Month



Food pH / Slurry pH by Day



Food Recieved (kg) / Feeding (kg) per Day



Generator running (hr) / Power generated (kWh)

