

Predicting Arrest in Chicago Sexual Assault Cases

...

By Heather Robbins

Sexual Assault In A Big City: Is There A Lack Of Priority?

March 26, 2015 1:45 PM By Mason Johnson

170 People Stand In Silence Against Sexual Assault

April 28, 2017 4:29 PM

Filed Under: Daley Plaza, Lisa Fielding, rape, Rape Victim Advocates, sexual assault, Silence



CHICAGO (CBS) — An unusual sight at Daley Plaza in Chicago during the lunch hour Friday as 170 men and women stood in silence in front of the 50-foot Picasso. WBBM's Lisa Fielding [reports](#).

UNIVERSITY OF CHICAGO AMONG COLLEGES INVESTIGATED FOR MISHANDLING CAMPUS SEXUAL ASSAULT CASES



Why aren't we taking rape seriously?

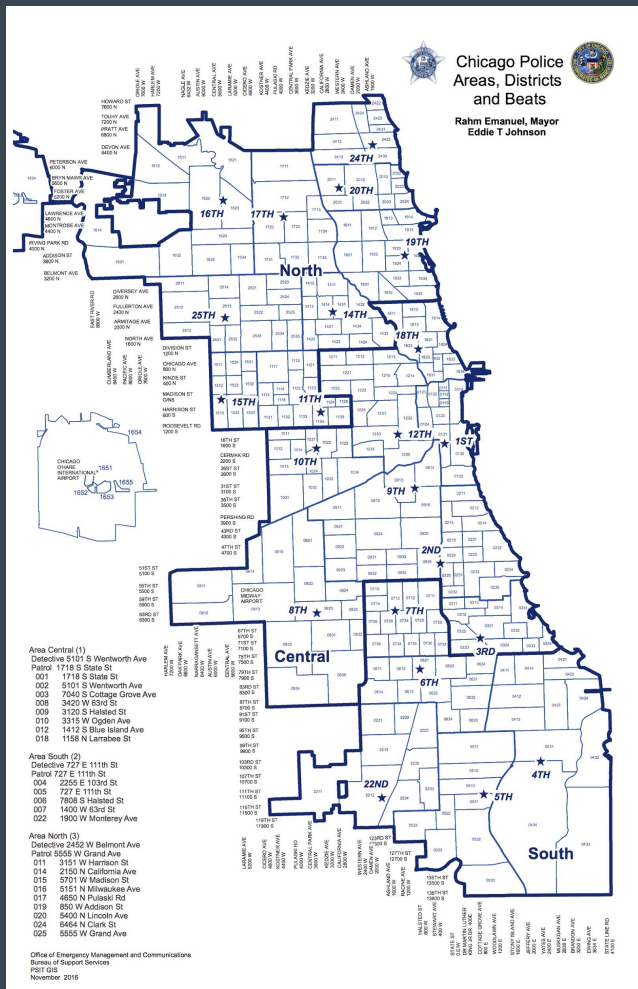
by Ashe Schow | Apr 2, 2015, 5:00 AM



Federal authorities investigating sexual violence complaints at several area colleges

**Can a model predict if an
arrest will be made when
sexual assault is reported
in Chicago?**

Data Acquisition



City of Chicago Data Portal:

- Crimes 2001-Present
- Police Station Locations



College/University Data:

- Criteria:
 - Must have over 3500 students
 - Must have residence halls
- Colleges/Universities Included:
 - Loyola University
 - Northeastern Illinois University
 - DePaul University
 - University of Illinois at Chicago (East & West)
 - Illinois Institute of Technology
 - Columbia College
 - School of The Art Institute Chicago
 - University of Chicago
 - Chicago State University
- Locations:
 - Addresses chosen are central to the residence halls

Data:

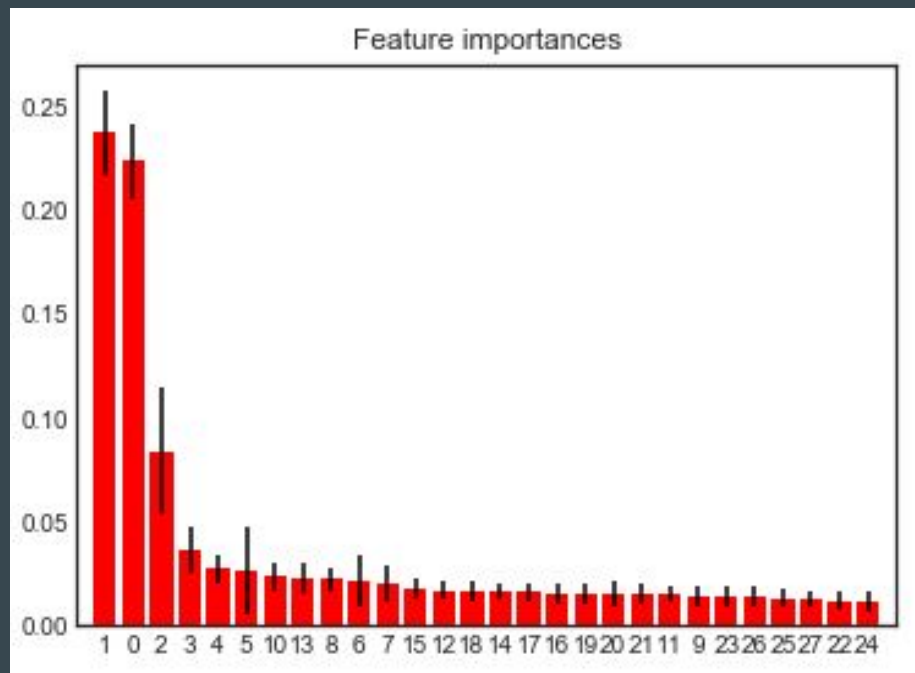
- **Location:**
 - Latitude & Longitude of crime scene
 - Beat, Community Area, District, Ward
 - General Description of Location (Residence, Public Property, Vehicle Place of Business, etc)
 - Distance from Nearest Campus and Distance from Nearest Police Station
- **Date/Time:**
 - Year, Month, Day of the Month, Day of the Week, Hour of the Day, Time of Day (Early Morning, Morning, Afternoon, Evening)
- **Domestic**
 - If it was related to a domestic dispute/domestic violence
- **Type of Assault:**
 - Aggravated, non-aggravated, predatory, attempted-aggravated and attempted-nonaggravated

Modeling: Random Forest Classifier

Round 1: 2001-2016

Rows/Reports: 22, 450

	Importance
Nearest Campus	0.237101
Nearest Police Station	0.223773
NON-AGGRAVATED	0.084154
Residential Property	0.036227
Domestic	0.027212
PREDATORY	0.026917
Early Morning	0.023382
Evening	0.023236
2016	0.022270
AGGRAVATED	0.021523
Public	0.020481



Tuning:

- Before tuning:
 - Mean Accuracy: 0.832, but was classifying everything as a non-arrest
- Used Grid Search and set to optimize Recall scores
- After Tuning:
 - Mean Accuracy: 0.670, but a much better Recall score

	predicted_no_arrest	predicted_arrest
no_arrest_actual	3145	1596
arrest_actual	437	510

	precision	recall	f1-score	support
0	0.89	0.69	0.78	4769
1	0.26	0.55	0.35	919
avg / total	0.79	0.67	0.71	5688

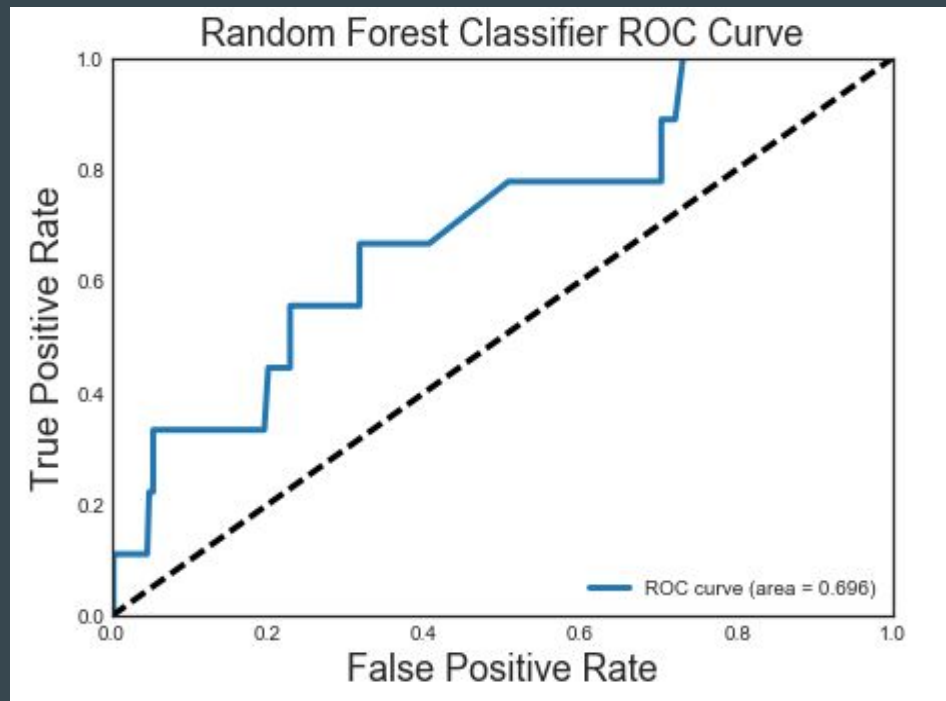
Round 2: 2017 Data

Rows/Reports: 403

Mean Accuracy: 0.720

	predicted_no_arrest	predicted_arrest
no_arrest_actual	285	109
arrest_actual	4	5

	precision	recall	f1-score	support
0	0.99	0.72	0.83	394
1	0.04	0.56	0.08	9
avg / total	0.97	0.72	0.82	403



How Can This Data Be Used?:

- This model/information is just one small piece of a much bigger puzzle, so this isn't intended to be immediately actionable.
 - EXCEPT:
 - Keep the conversation going
 - Chi Hack Night

Future Steps/Improvements:

- Try to find more data:
 - Demographics
 - How each geographical area is staffed
 - Police training & salaries
 - Amount of time between incident and filing a report
 - Overall crime
 - Population density
- Look more closely at the relationship between distance from campuses and distance from police stations

THANK YOU!

Richard, Linda & Chris

Fellow classmates

Chicago Data Portal

The Data Gods

Frontlines