



TATA
CONSULTANCY
SERVICES

Tata Open

3.28M

Tata Close

3.28M

Tata High

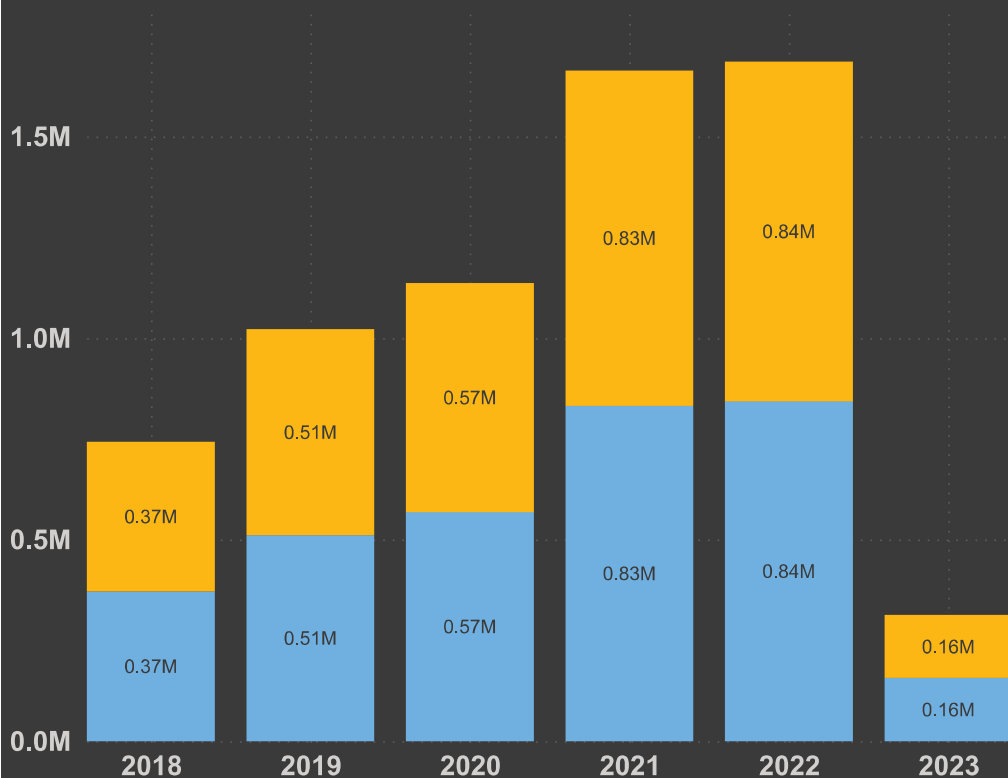
3.32M

Tata Low

3.25M

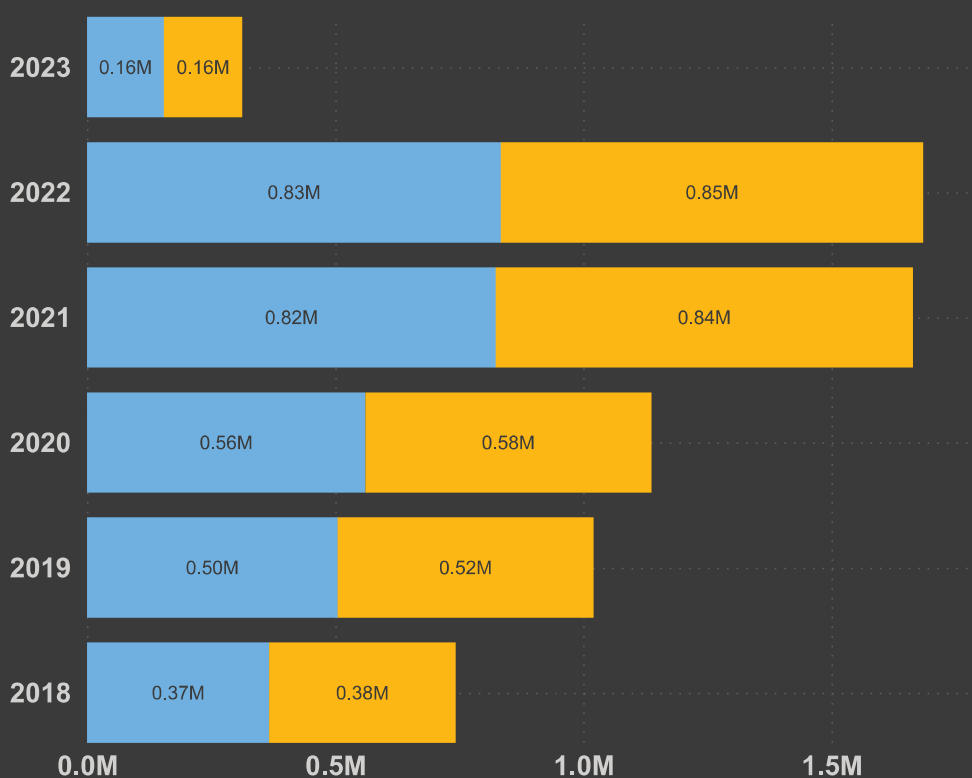
Tata Consultancy Market Summary

● Sum of Tata Open ● Sum of Tata Close

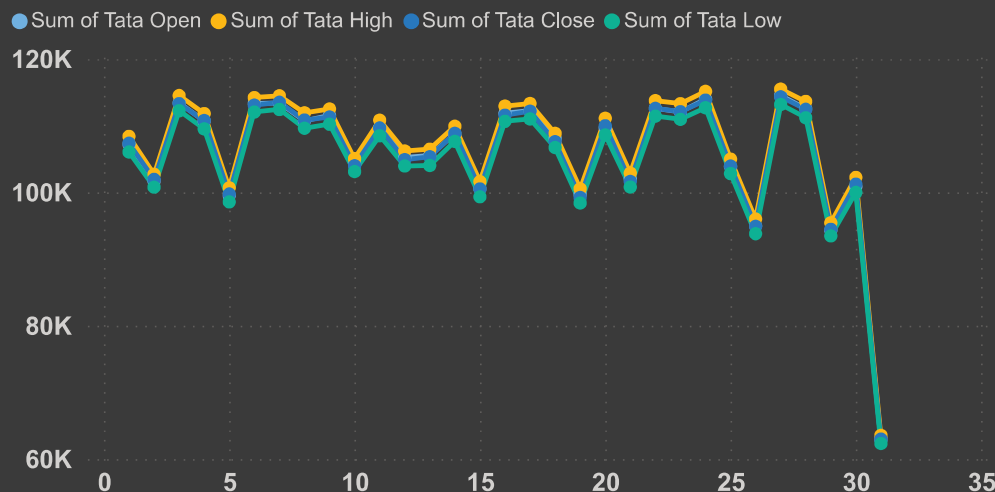


Tata Consultancy Market Summary

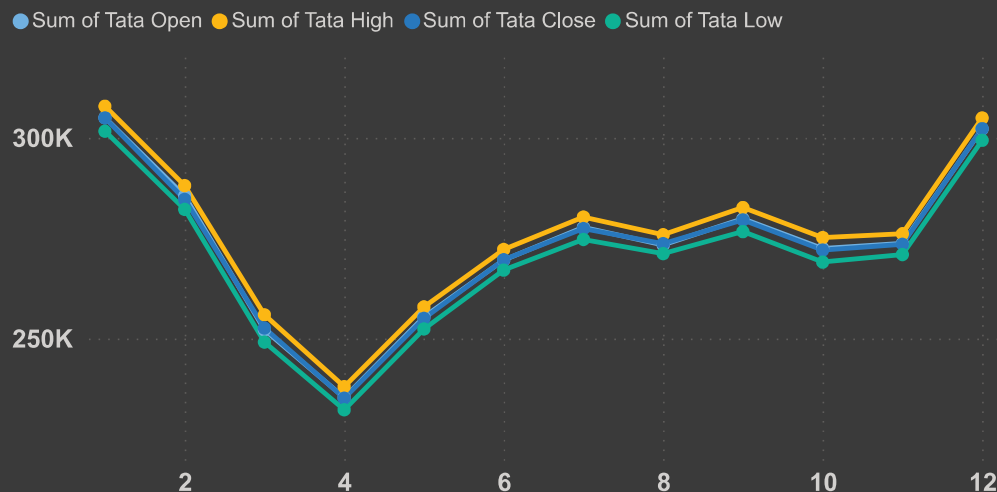
● Sum of Tata Low ● Sum of Tata High



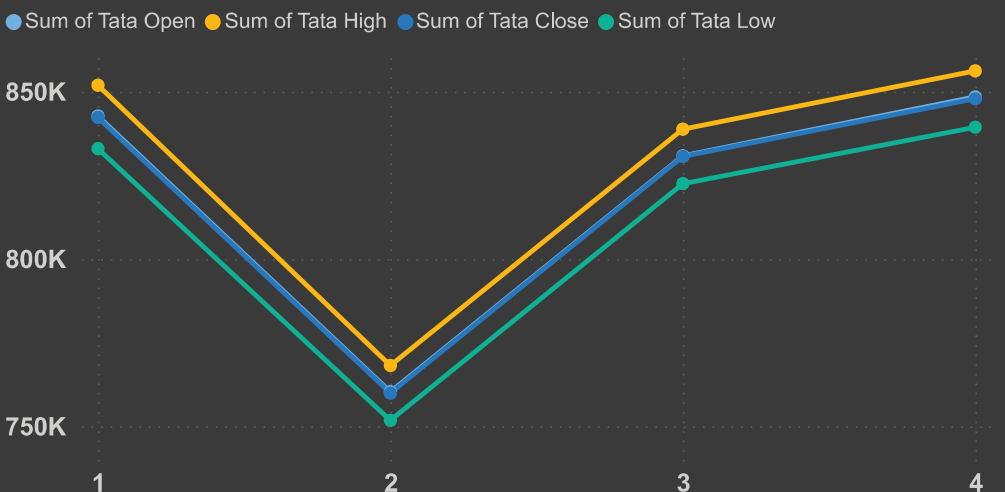
TCS Stock Day



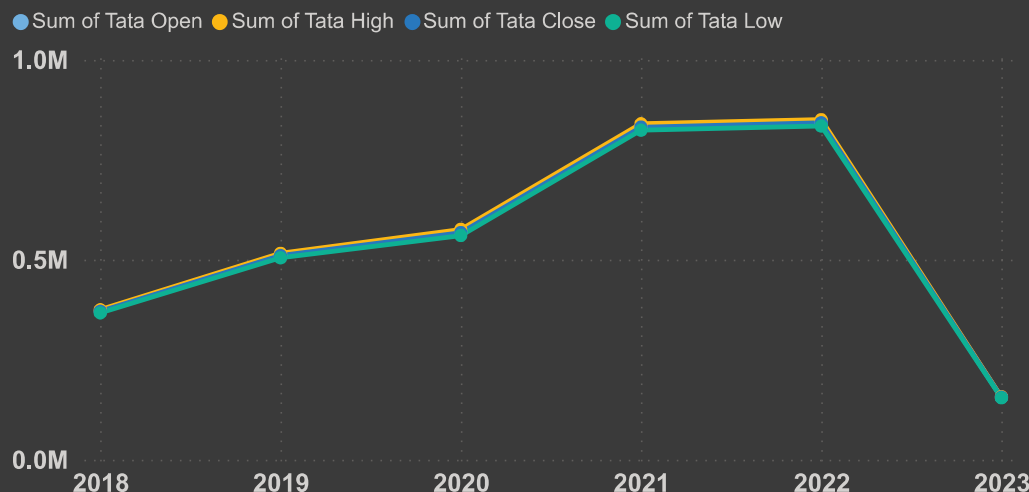
TCS Stock Month



TCS Stock Quarter



TCS Stock Year



Year	Quarter	Month	Day	Sum of Tata Open	Sum of Tata High	Sum of Tata Low	Sum of Tata
2022	Qtr 1	January	18	4,033.95	4,041.70	3,980.00	3,9
2022	Qtr 1	January	17	3,992.70	4,043.00	3,962.30	4,0
2022	Qtr 1	January	19	4,012.00	4,012.00	3,910.50	3,9
2021	Qtr 4	October	8	3,925.00	3,989.90	3,900.00	3,9
2021	Qtr 3	September	16	3,930.00	3,981.75	3,892.10	3,9
2021	Qtr 3	September	15	3,882.10	3,980.00	3,866.00	3,9
2022	Qtr 1	January	10	3,978.00	3,978.00	3,861.00	3,8
2022	Qtr 1	January	14	3,877.85	3,977.00	3,860.05	3,9
2022	Qtr 1	January	13	3,918.00	3,923.00	3,857.00	3,8
2022	Qtr 1	January	11	3,856.00	3,925.00	3,856.00	3,9
2021	Qtr 3	September	24	3,890.00	3,944.40	3,855.00	3,8
2021	Qtr 3	September	22	3,862.50	3,896.85	3,852.45	3,8
2022	Qtr 1	January	12	3,925.00	3,929.00	3,836.55	3,8
2021	Qtr 3	September	23	3,870.00	3,879.00	3,835.00	3,8
2021	Qtr 3	September	14	3,849.95	3,896.50	3,825.00	3,8
Total				32,82,408.75	33,15,146.94	32,46,703.48	32,80,6