




Supply Chain Analytics



Multiple

Select Year

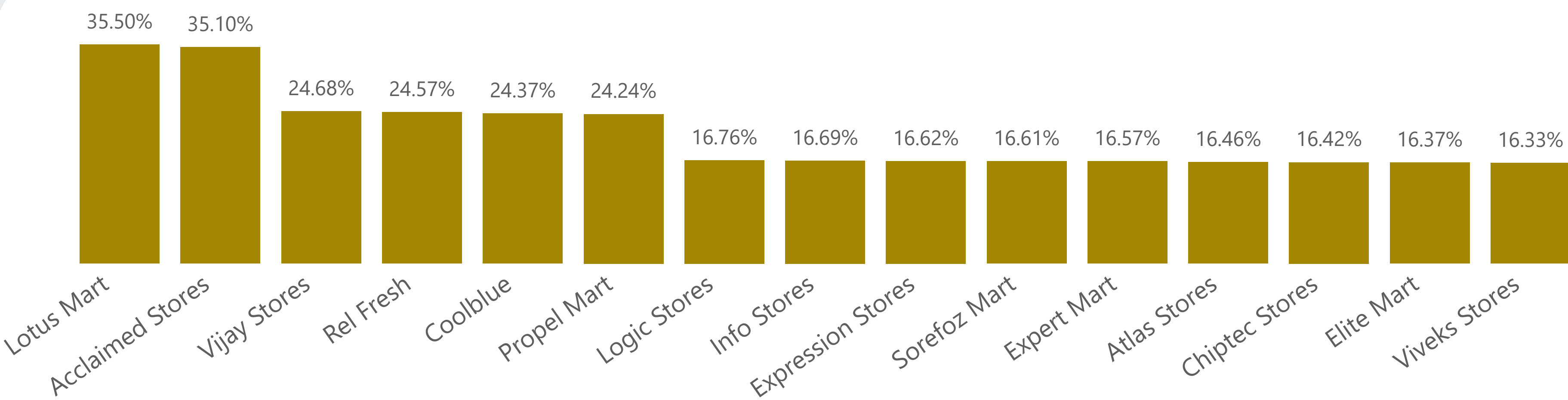
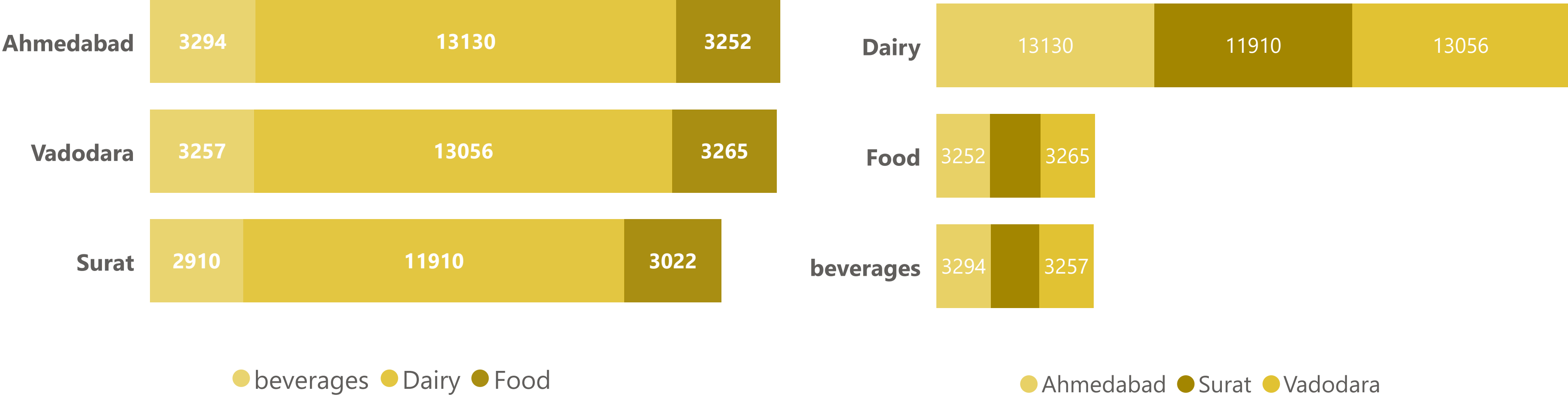
All

Select Month

All

52.78% | 59.03% | 29.02% | 66.37% | 96.91%

IR % | OT % | OTIF % | LFR % | VORF %



Product Insights

Product Name	Order Qty	LFR %	LFR % by Month	VOFR %	VOFR % by Month
AM Biscuits 750	557K	68.05%		96.85%	
AM Curd 250	1099K	67.05%		96.72%	
AM Milk 500	1254K	67.51%		96.71%	
AM Ghee 150	194K	66.72%		96.69%	
AM Curd 100	1105K	66.73%		96.62%	
AM Curd 50	1119K	65.55%		96.62%	
AM Milk 250	1279K	65.91%		96.61%	
AM Butter 100	943K	66.66%		96.59%	
AM Tea 100	395K	65.32%		96.59%	
AM Ghee 100	186K	65.75%		96.59%	
AM Biscuits 250	563K	65.16%		96.58%	
AM Milk 100	1276K	65.55%		96.54%	
AM Ghee 250	191K	65.25%		96.53%	
AM Tea 250	392K	65.16%		96.52%	
AM Tea 500	397K	66.14%		96.52%	
AM Biscuits 500	558K	66.10%		96.40%	
Total	13427K	65.96%		96.59%	

Customer Insights

Customer Name	OTIF %	IF %	OT %	LFR %	VFR %	Total orders
Lotus Mart	16.34%	53.35%	28.11%	60.08%	96.01%	3550
Acclaimed Stores	15.47%	52.36%	29.43%	58.93%	95.85%	3510
Vijay Stores	28.28%	44.98%	72.45%	59.23%	95.87%	2468
Rel Fresh	38.18%	58.69%	72.32%	74.54%	97.43%	2457
Coolblue	13.75%	44.73%	29.13%	51.53%	95.08%	2437
Propel Mart	40.92%	59.74%	73.64%	75.62%	97.70%	2424
Logic Stores	38.78%	60.14%	70.82%	74.39%	97.45%	1676
Info Stores	25.52%	41.16%	70.94%	53.05%	95.24%	1669
Expression Stores	38.39%	60.83%	69.92%	75.28%	97.54%	1662
Sorefoz Mart	25.89%	39.19%	72.67%	53.40%	95.33%	1661
Expert Mart	39.11%	59.81%	72.54%	75.48%	97.44%	1657
Atlas Stores	39.55%	59.78%	71.81%	75.48%	97.58%	1646
Chiptec Stores	38.73%	60.35%	71.62%	75.61%	97.58%	1642
Elite Mart	24.37%	37.94%	72.45%	52.74%	95.29%	1637
Viveks Stores	39.44%	60.07%	70.61%	75.06%	97.57%	1633
Total	29.02%	52.78%	59.03%	65.96%	96.59%	31729

IF% Performance Trend

IF %

OT%

OTIF%

LFR%

VOFR%

