




MAE (Baseline)  
(0.449, 0.057, 0.269)




DSSIM+MAE  $\alpha=0.005$   
(0.473, 0.056, 0.252)




$\alpha=0.01$   
(0.449, 0.057, 0.269)




$\alpha=0.1$   
(0.46369, 0.0581, 0.199)




$\alpha=0.5$   
(0.726, 0.106, 0.368)



$\alpha=0.9$   
(0.517, 0.0506, 0.256)



$\alpha=0.999$   
(0.491, 0.0502, 0.248)



DSSIM  
(0.484, 0.056, 0.247)

