

271K

Total EVs

216K

BEV Count

55K

PHEV Count

39.89

Average Range

36.99%

CAFV Eligibilit...

100K

CAFV Eligible

337

Max Range

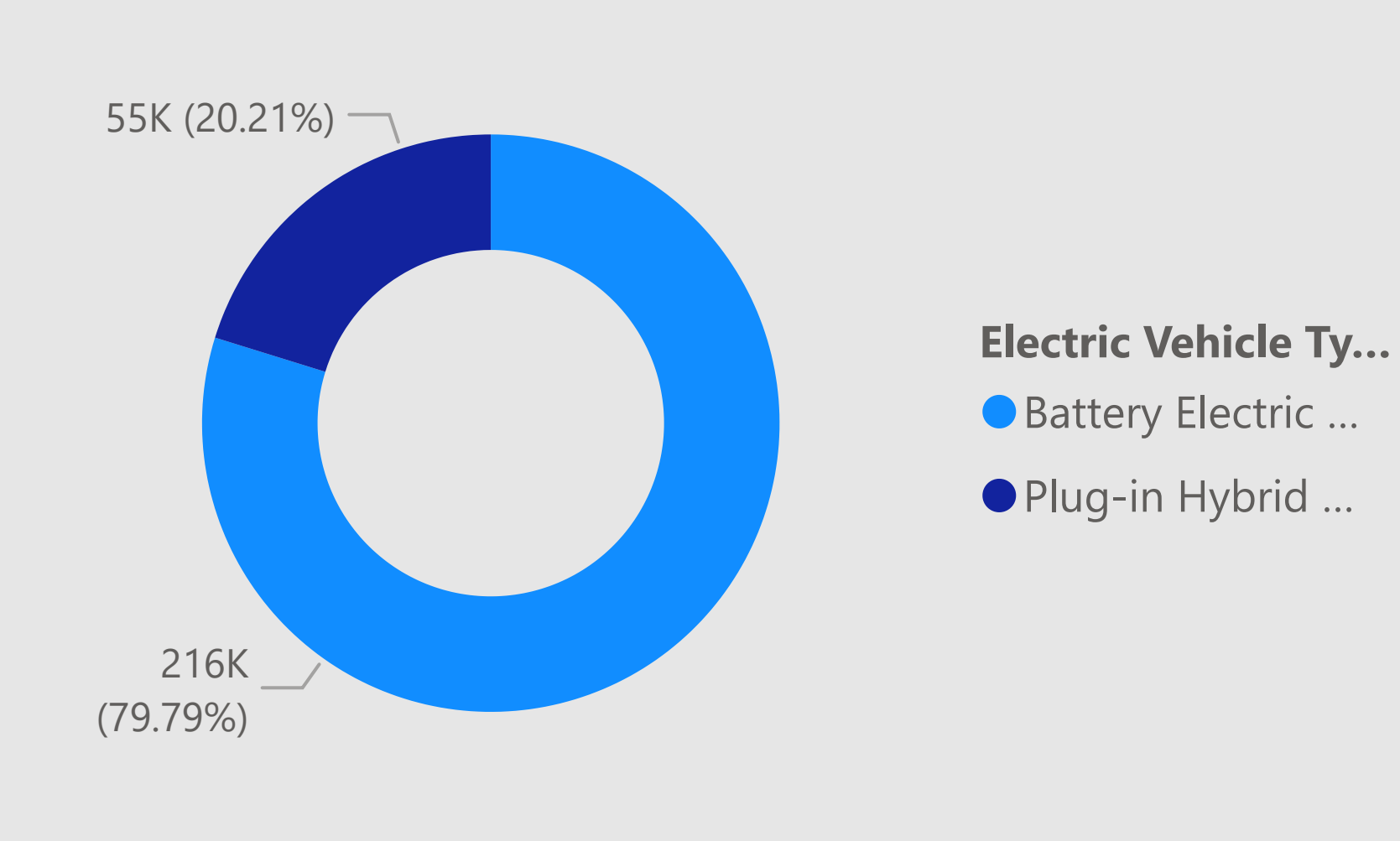
79.79%

BEV %

Total EVs by Model Year



Total EVs by Electric Vehicle Type



County, Model Year, Electric Vehicle Type

^ (Blank)

✓ 2014

✓ 2017

✓ 2018

^ 2021

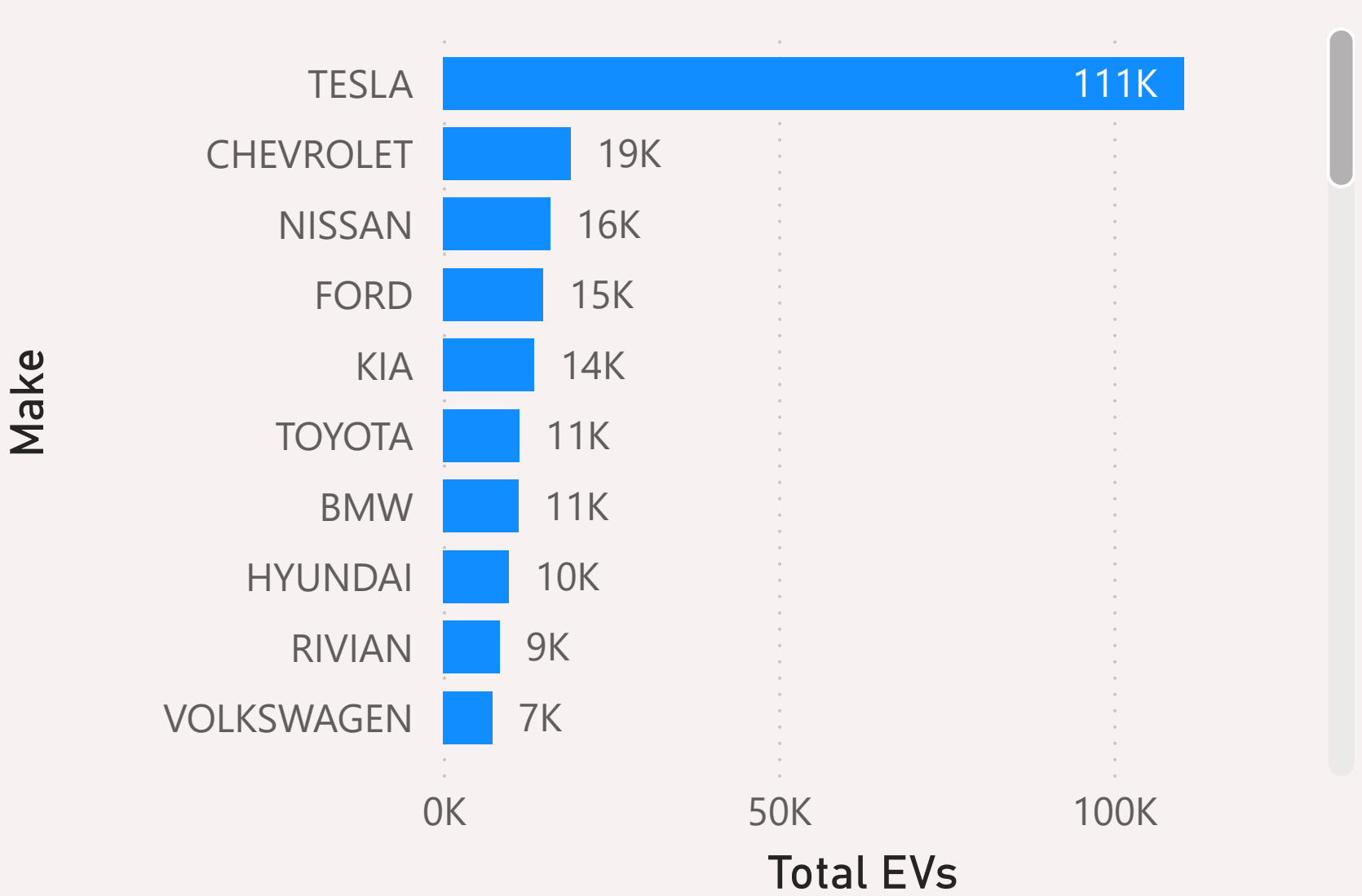
□ Battery Electric Vehicle (BEV)

✓ 2022

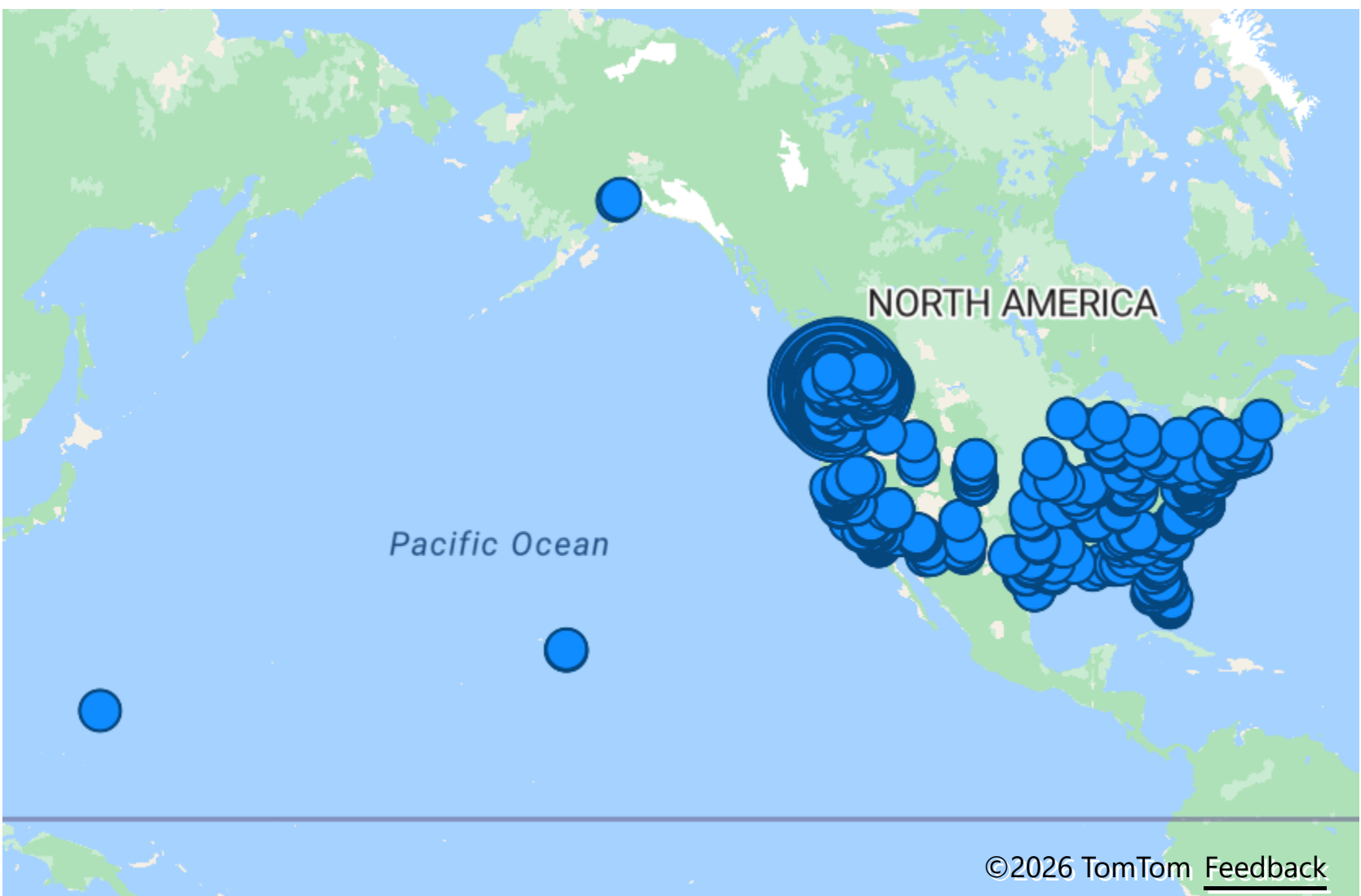
✓ 2023

✓ 2024

Total EVs by Make



Total EVs by Vehicle Location



VIN	Make	Model	Sum of Model Year	Electric
1C4JJXN60P	JEEP	WRANGLER	48552	Plug-in
1C4JJXN61P	JEEP	WRANGLER	56644	Plug-in
1C4JJXN62P	JEEP	WRANGLER	50575	Plug-in
1C4JJXN63P	JEEP	WRANGLER	56644	Plug-in
1C4JJXN64P	JEEP	WRANGLER	44506	Plug-in
1C4JJXN65P	JEEP	WRANGLER	52598	Plug-in
1C4JJXN66P	JEEP	WRANGLER	52598	Plug-in
1C4JJXN67P	JEEP	WRANGLER	38437	Plug-in
1C4JJXN68P	JEEP	WRANGLER	54621	Plug-in
1C4JJXN69P	JEEP	WRANGLER	56644	Plug-in
1C4JJXN6XP	JEEP	WRANGLER	60690	Plug-in
Total			548189149	