

CRC

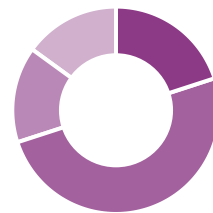
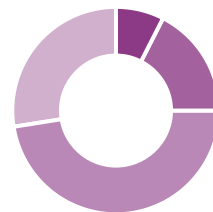
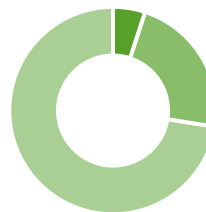
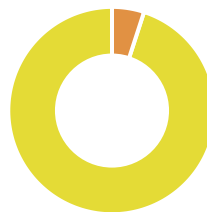
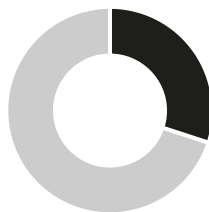
Status

Stage

M

N

T

High  
(n = 100)Low  
(n = 200) $p = 2.4e-06$  $p = 7.8e-15$  $p = 6.2e-14$  $p = 2.8e-08$  $p = 2.1e-12$ 

■ Alive ■ Dead ■ I

■ II ■ III ■ IV

■ M0 ■ M1

■ N0 ■ N1 ■ N2

■ T1 ■ T2 ■ T3

■ T4