


pg 2
signup



whichever API we use will need to authorize w/ an acct. We will do this here!

house = 1

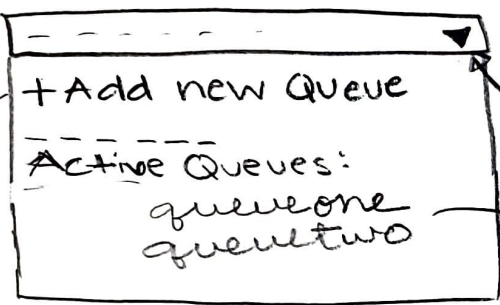
if user doesn't want to auth, they can sign in as guest and set a temporary username

Welcome, Guest 01

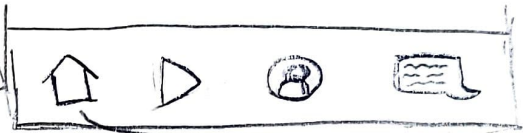
will allow name edit.

name will be filled with username and CANNOT be changed

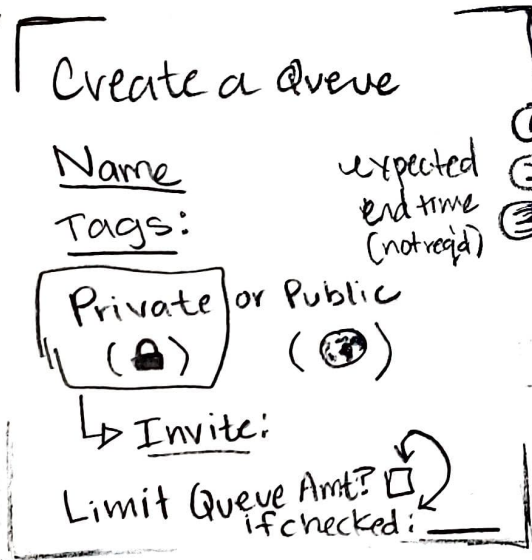
+ Create new queue or join an active queue to begin




change queues



Bottom Nav. will be on every page except Login





- 1 change queues
- 2 cast to device
- 3 logout




Stats Page of Queue


+ add to Q
♥ like
X dislike
? info



Queue Ratings: if a song is X'd a # of times during play, it will be skipped

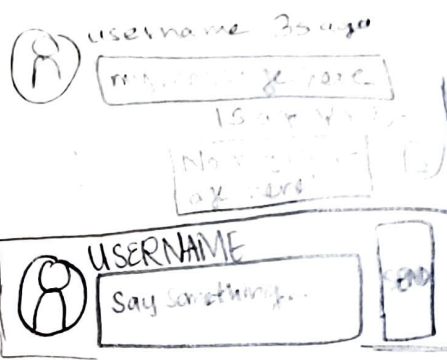



Curr Song w/Info
♥# X#



(NO INPUT ON THIS PAGE)
ALLOW SCROLLING
(IN QUEUE)


HERE



⊗ = 1 (logged in)

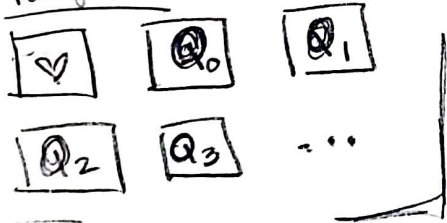


⊗ = 2 (not logged in)




API App Username
of Queues owned: —

Playlists:




Quest 01



Save My Stuff! Create

Signup



User Screen Name
Current/active Queues: —
Friends

Sign Me Up

Playlists



Change Queue


Add new or active Q

Cast to device

(has to be on the same Wifi network)

Logout

- exit api app
- delete guest
- Save and close AcctSession.



album

(Name of Artist)

[YYYY] [...]

+ add to queue

+ add to (liked) songs or any playlist

As a guest, you cannot own a queue.