

JEN KRAMER • HARVARD UNIVERSITY EXTENSION SCHOOL  
@JEN4WEB

# RESPONSIVE WEB DESIGN WITH FLEXBOX AND CSS GRID

DAY 2: CSS GRID

## 2.1. CSS Levels

Cascading Style Sheets does not have versions in the traditional sense; instead it has **levels**. Each level of CSS builds on the previous, refining definitions and adding features. The feature set of each higher level is a superset of any lower level, and the behavior allowed for a given feature in a higher level is a subset of that allowed in the lower levels. A user agent conforming to a higher level of CSS is thus also conformant to all lower levels.

### **CSS Level 1**

The CSS Working Group considers the CSS1 specification to be obsolete. CSS Level 1 is defined as all the features defined in the CSS1 specification (properties, values, at-rules, etc), but using the syntax and definitions in the CSS2.1 specification. CSS Style Attributes defines its inclusion in element-specific style attributes.

### **CSS Level 2**

Although the CSS2 specification is technically a W3C Recommendation, it passed into the Recommendation stage before the W3C had defined the Candidate Recommendation stage. Over time implementation experience and further review has brought to light many problems in the CSS2 specification, so instead of expanding an already unwieldy errata list, the CSS Working Group chose to define *CSS Level 2 Revision 1* (CSS2.1). In case of any conflict between the two specs CSS2.1 contains the definitive definition.

Once CSS2.1 became Candidate Recommendation—effectively though not officially the same level of stability as CSS2—obsoleted the CSS2 Recommendation. Features in CSS2 that were dropped from CSS2.1 should be considered to be at the Candidate Recommendation stage, but note that many of these have been or will be pulled into a CSS Level 3 working draft, in which case that specification will, once it reaches CR, obsolete the definitions in CSS2.

The CSS2.1 specification defines CSS Level 2 and the CSS Style Attributes specification defines its inclusion in element-specific style attributes.

### **CSS Level 3**

CSS Level 3 builds on CSS Level 2 module by module, using the CSS2.1 specification as its core. Each module adds functionality and/or replaces part of the CSS2.1 specification. The CSS Working Group intends that the new CSS modules will not contradict the CSS2.1 specification: only that they will add functionality and refine definitions. As each module is completed, it will be plugged in to the existing system of CSS2.1 plus previously-completed modules.

From this level on modules are levelled independently: for example Selectors Level 4 may well be completed before CSS Line Module Level 3. Modules with no CSS Level 2 equivalent start at Level 1; modules that update features that existed in CSS Level 2 start at Level 3.

### **CSS Level 4 and beyond**


There is no CSS Level 4. Independent modules can reach level 4 or beyond, but CSS the language no longer has levels. ("CSS Level 3" as a term is used only to differentiate it from the previous monolithic versions.)

"There is no CSS Level 4... CSS the language no longer has levels."

<https://www.w3.org/TR/css-2015/#css-levels>

# WHY CSS GRID?

- Built into CSS specification (now a recommendation).
- No “row” markup required.
- Grid is designed to work in 2 dimensions.
- Use Flexbox for UI elements, but use Grid for major layout.



***Figure 1 Exemplary Flex Layout Example***



***Figure 2 Exemplary Grid Layout Example***

<https://drafts.csswg.org/css-grid/>

# BROWSER SUPPORT

- **Full support:** FF 52+, Chrome 57+, Safari 10.1+, Opera 44+ , iOS Safari 10.3+, Chrome for Android 59+, Firefox for Android 55+, Edge 16, Android Browser 56+, iOS Safari 10.3+
- **Partial support:** IE 10, IE 11, Edge 12-15, IE Mobile 10+ (these based on an older spec).
- **No support:** Mostly mobile browsers not listed above (Opera Mini, Opera Mobile, Blackberry, Samsung Internet, etc)
- <http://caniuse.com/#search=grid>

# POLYFILLS & FALLBACKS

- Old spec:  
<https://github.com/codler/Grid-Layout-Polyfill>
- New spec:  
<https://github.com/FremyCompany/css-grid-polyfill/>
- @supports may help with all but IE browsers:  
<https://developer.mozilla.org/en-US/docs/Web/CSS/@supports>
- Rachel Andrew: Grid "fallbacks" and overrides  
<https://rachelandrew.co.uk/css/cheatsheets/grid-fallbacks>

.WRAPPER

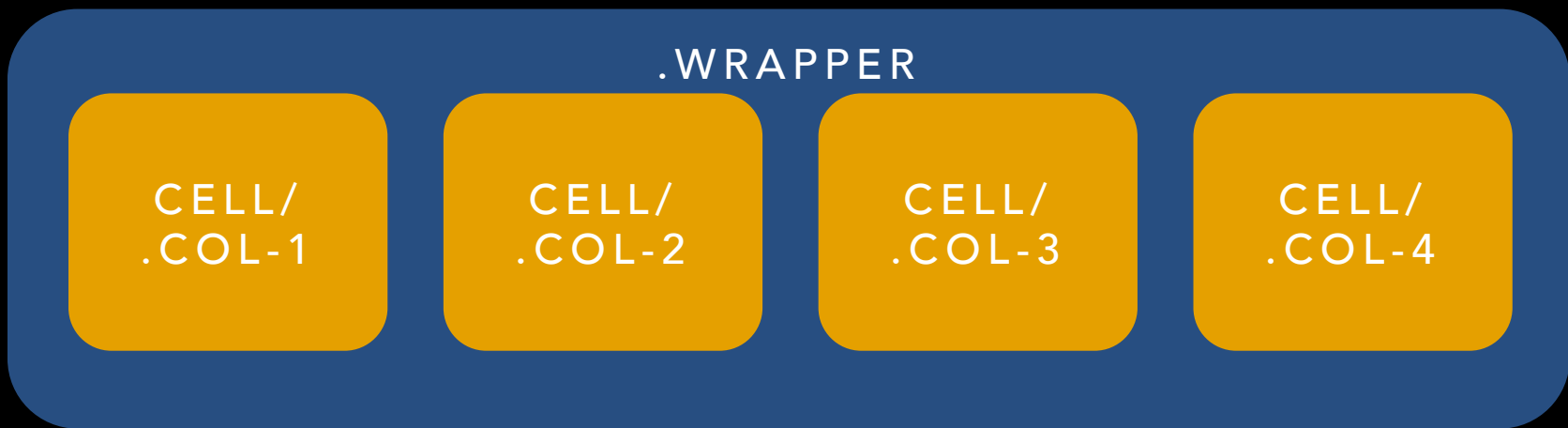
CELL/  
.COL-1

CELL/  
.COL-2

CELL/  
.COL-3

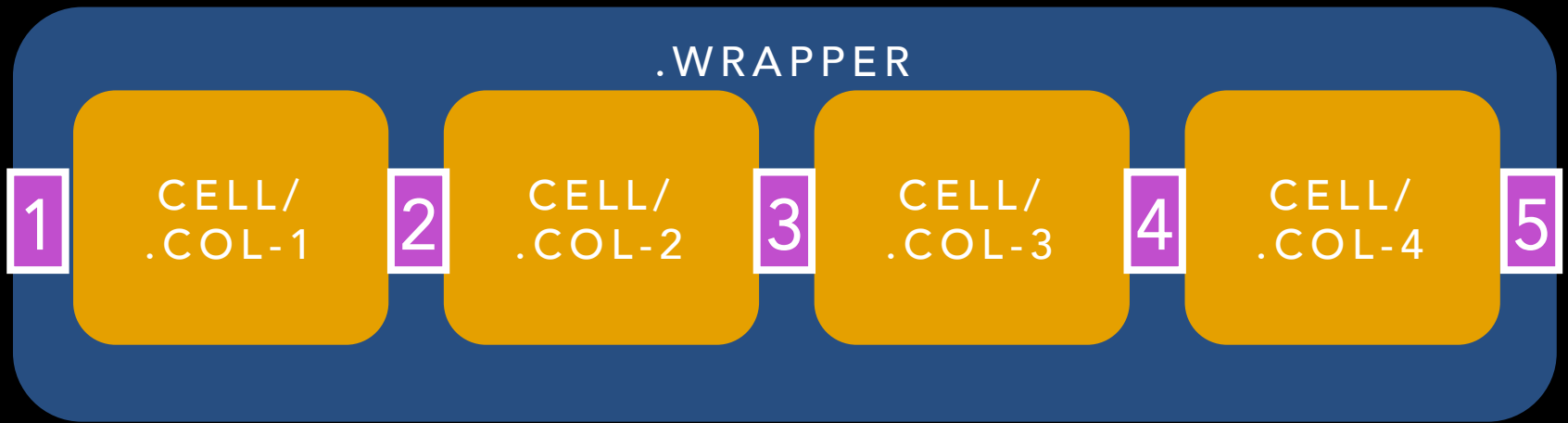
CELL/  
.COL-4

```
<div class="wrapper">  
  <div class="col-1"></div>  
  <div class="col-2"></div>  
  <div class="col-3"></div>  
  <div class="col-4"></div>  
</div>
```

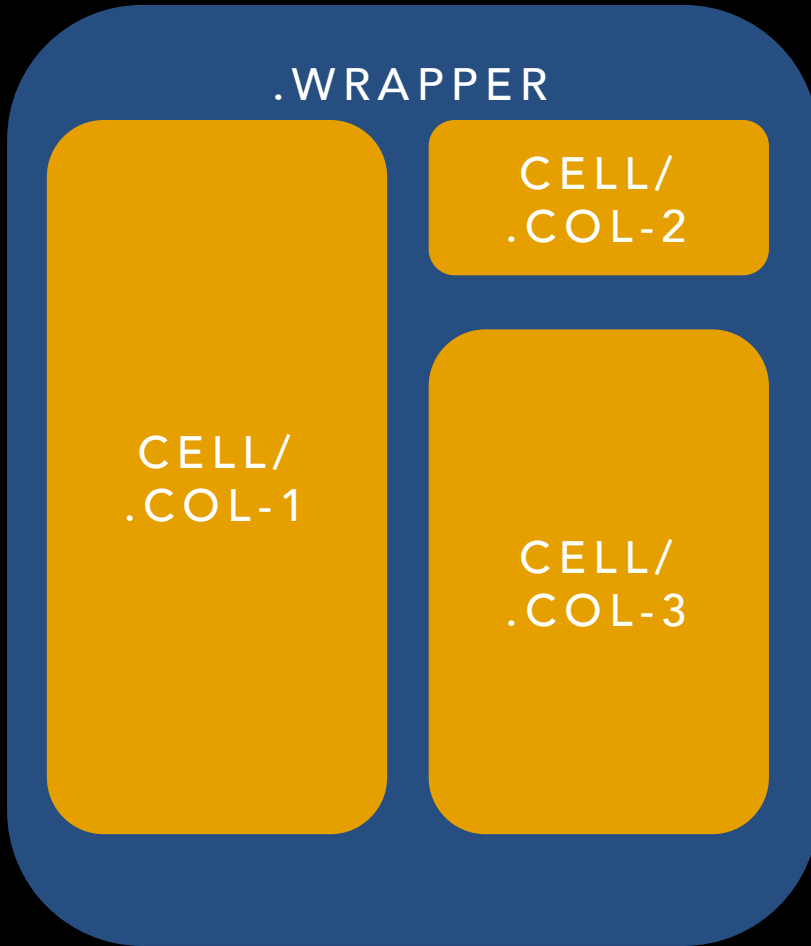


```
.wrapper {  
    display: grid;  
    grid-gap: 10px;  
}
```





```
.col-1 {  
    grid-column: 1 / 2;  
}  
.col-2 {  
    grid-column: 2 / 3;  
}  
.col-3 {  
    grid-column: 3 / 4;  
}
```



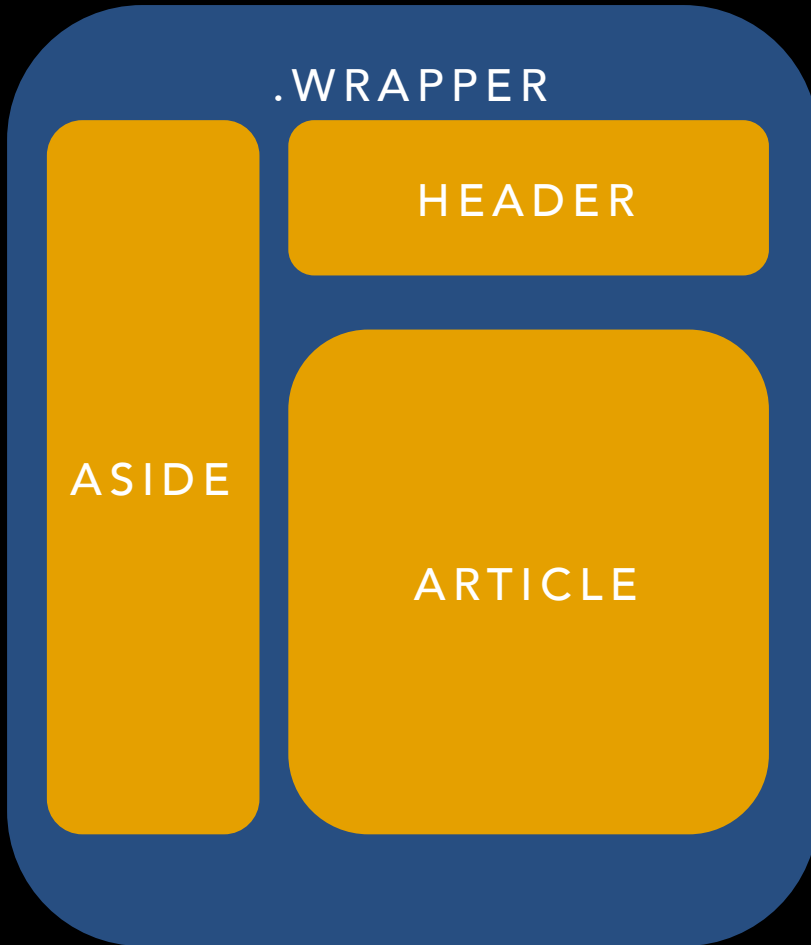
```
.col-1 {  
    grid-column: 1 / 2;  
    grid-row: 1 / 3;  
}  
.col-2 {  
    grid-column: 2 / 3;  
    grid-row: 1 / 2;  
}  
.col-3 {  
    grid-column: 2 / 3;  
    grid-row: 2 / 3;  
}
```

# ALTERNATE SYNTAX

- Named grid template areas (header, footer, etc):  
<http://gridbyexample.com/examples/#example11>
- You can also call out patterns (some number of rows and/or columns)
- We will cover this later in the day after we master this first type of syntax



# REORDERING




Show code in GitHub!

`reordering.html`

`reordering.css`

<https://github.com/jen4web/cssgrid>



# CODE EXAMPLE

9-mondrian-painting, 10-mondrian-you-try-it

# QUESTIONS?

Jen Kramer

Watertown, MA, USA

Phone: 802-257-2657

[jen@jenkramer.org](mailto:jen@jenkramer.org)

[www.jenkramer.org](http://www.jenkramer.org)

Twitter: @jen4web

Facebook: [facebook.com/webdesignjen](https://facebook.com/webdesignjen)

Code available at  
[www.github.com/jen4web/cssgrid](https://www.github.com/jen4web/cssgrid)

Slides available at  
[www.slideshare.net/jen4web](http://www.slideshare.net/jen4web)

CSS  
IS  
AWESOME