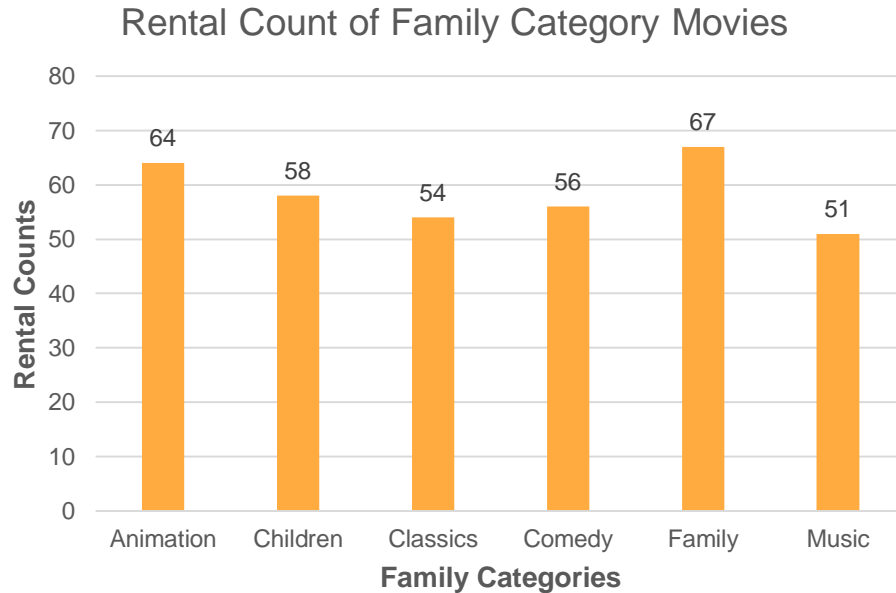
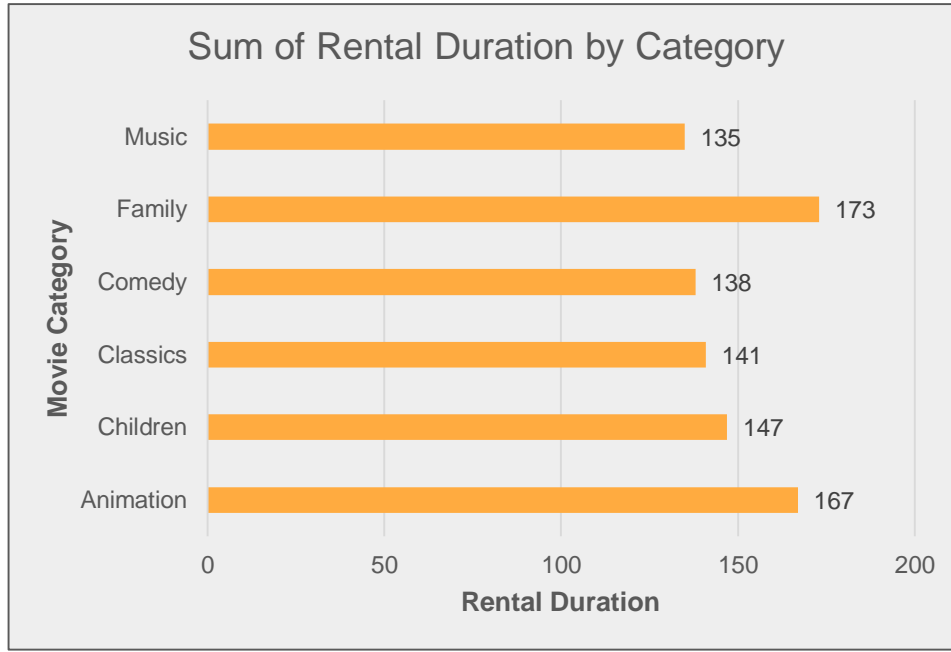


# S1Q1: Within family movie categories, which category is the most favourable given the rental count ?



We notice that 'Family' and 'Animation' categories are the most favourable respectively, with '67' total rentals for 'Family' category and '64' for 'Animation' category.

# S1Q2: Which of the family movie categories has the highest rental duration ?



**Animation** category has the highest rental duration of **173**.

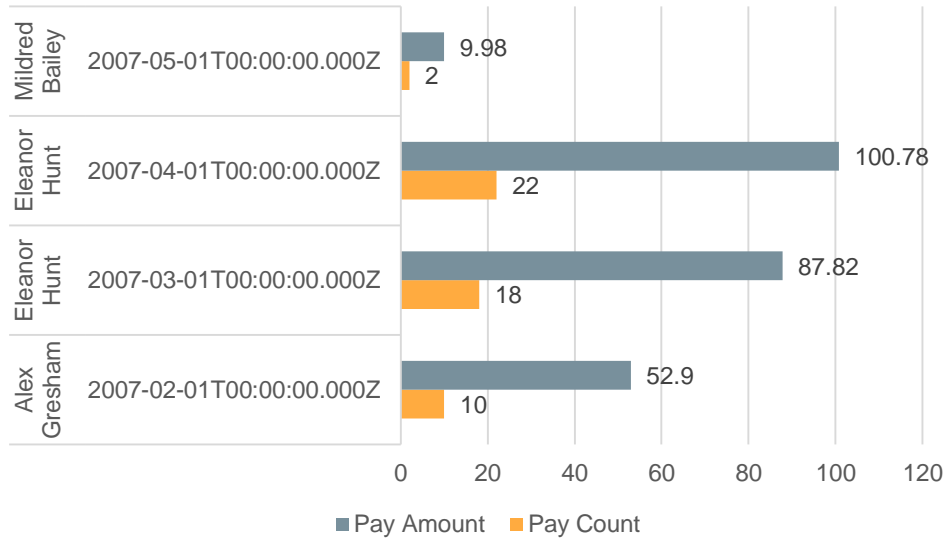
# S2Q1: Which month of the year has the most rentals for each store ?

Table showing rental counts and date for each store			
Store ID	Rental Month	Rental Year	Rental Count
1	5	2005	575
1	6	2005	1121
1	7	2005	3334
1	8	2005	2801
1	2	2006	92
2	5	2005	581
2	6	2005	1190
2	7	2005	3375
2	8	2005	2885
2	2	2006	90

Customers seem to be active the most during 'July' of each year in both of the stores, that can be related to vacations.

# S2Q2: Determine the highest paying customer for each month and the amount they paid for the given month.

Highest Paying Customers Per Month



Customer **Alex Gresham** is the highest paying customer for Feb-2017 with amount of **52.9**, **Eleanor Hunt** is the highest paying customer for both April and March 2017 with **100.78** and **87.82** amounts respectively, while **Mildred Bailey** is the highest for May-2017 with **9.98** amount.