

# Cucumber Report

Feb 27, 2023, 7:51:36 PM

Start : Feb 27, 7:51:17.826 PM

End : Feb 27, 7:51:35.324 PM

Duration : 17.498 s

Features

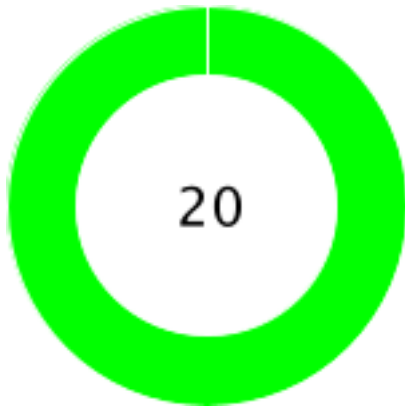
Scenarios

Steps

PASSED - 1  
FAILED - 0  
SKIPPED - 0

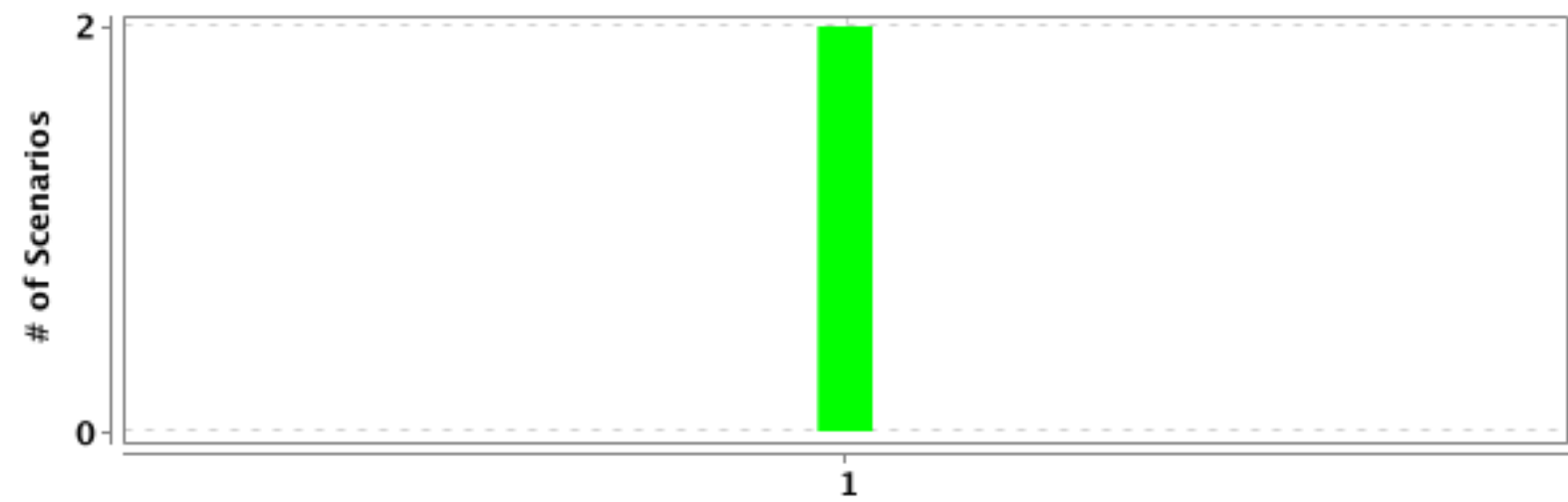
PASSED - 2  
FAILED - 0  
SKIPPED - 0

PASSED - 20  
FAILED - 0  
SKIPPED - 0

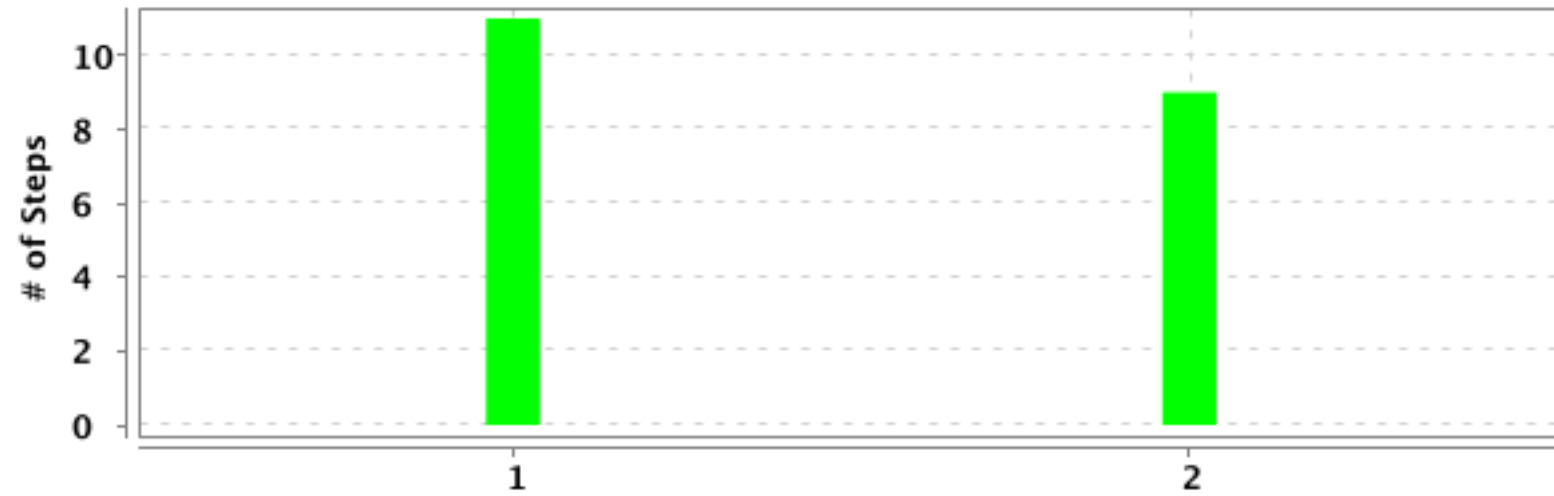


Feature		Scenario				Step			
Name	Duration	T	P	F	S	T	P	F	S
<u>Ui_Feature</u>	17.498 s	2	2	0	0	20	20	0	0

<b>Tag</b>	<b>Scenario</b>				<b>Feature</b>			
<b>Name</b>	<b>T</b>	<b>P</b>	<b>F</b>	<b>S</b>	<b>T</b>	<b>P</b>	<b>F</b>	<b>S</b>
@TC_01	1	1	0	0	1	1	0	0
@Ui_Dr_Appt	2	2	0	0	1	1	0	0
@TC_02	1	1	0	0	1	1	0	0





#	Feature Name	T	P	F	S	Duration
1	Ui_Feature	2	2	0	0	17.498 s

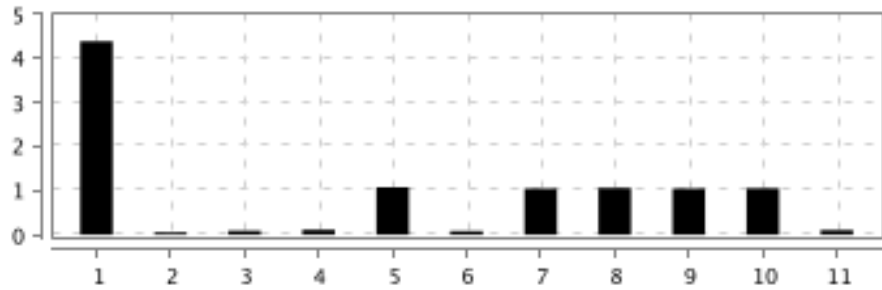



#	Feature Name	Scenario Name	T	P	F	S	Duration
1	<u>Ui_Feature</u>	<u>Doctor should be able to see his/her appointment list11</u>	11	11	0	0	10.137 s
2	<u>Ui_Feature</u>	<u>User(doctor) can see patient id, start date, end date, status...</u>	9	9	0	0	7.310 s

**Ui\_Feature**

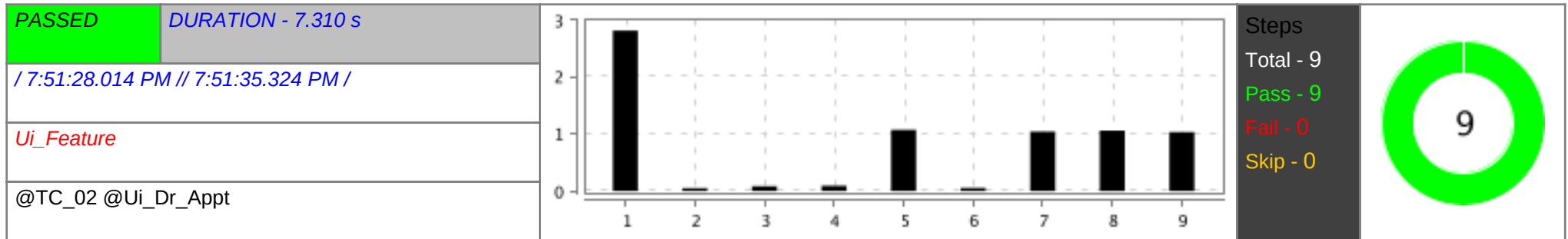
<b>PASSED</b>	<b>DURATION - 17.498 s</b>	Scenarios Total - 2 Pass - 2 Fail - 0 Skip - 0		Steps Total - 20 Pass - 20 Fail - 0 Skip - 0	
/ 7:51:17.826 PM // 7:51:35.324 PM /					

**Doctor should be able to see his/her appointment list11**

<div>PASSED</div> <div>DURATION - 10.137 s</div>	<div></div>	<div>Steps</div> <div>Total - 11</div> <div>Pass - 11</div> <div>Fail - 0</div> <div>Skip - 0</div>	<div></div>
<div>/ 7:51:17.829 PM // 7:51:27.966 PM /</div>			
<div>Ui_Feature</div>			
<div>@TC_01 @Ui_Dr_Appt</div>			

#	Step / Hook Details	Status	Duration
1	Given User navigate to "medunnaUrl"	PASSED	4.387 s
2	When Click Sign in icon11	PASSED	0.050 s
3	And Choose Sign in from dropdown11	PASSED	0.089 s
4	And Enter the username11	PASSED	0.113 s
5	And Enter the password11	PASSED	1.077 s
6	And Click the sign in button11	PASSED	0.083 s
7	And Click on MY PAGE11	PASSED	1.048 s
8	And Choose My Appointments from dropdown11	PASSED	1.060 s
9	Then Verify that their Appointments list on My Appointments page11	PASSED	1.045 s
10	Then Verify that their Appointments time slots on My Appointments page11	PASSED	1.052 s
11	Then close the application.1	PASSED	0.108 s

**User(doctor) can see patient id, start date, end date, status...**



#	Step / Hook Details	Status	Duration
1	Given User navigate to "medunnaUrl"	PASSED	2.815 s
2	When Click Sign in icon11	PASSED	0.047 s
3	And Choose Sign in from dropdown11	PASSED	0.083 s
4	And Enter the username11	PASSED	0.092 s
5	And Enter the password11	PASSED	1.074 s
6	And Click the sign in button11	PASSED	0.054 s
7	And Click on MY PAGE11	PASSED	1.044 s
8	And Choose My Appointments from dropdown11	PASSED	1.059 s
9	Then Verify that patient id, start date, end date, status	PASSED	1.033 s