

super store sales dashboard

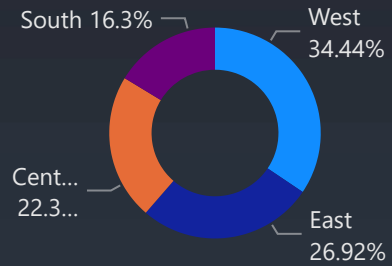
Central

East

South

West

Sum of Sales by Region



sales

621K

profit

70K

quantity

9K

avg delivery
days

103

Sales by ship-mode

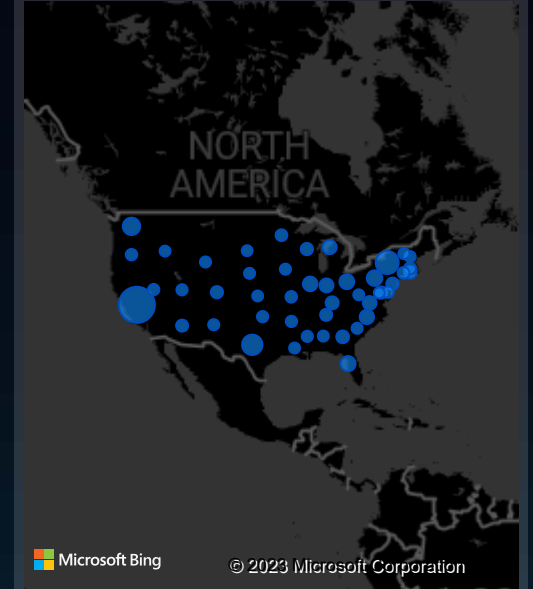
Standard Class

Second Class

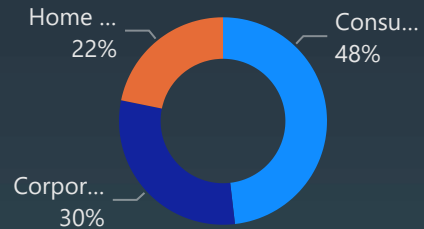
First Class

Same Day

Sales and Profit by State

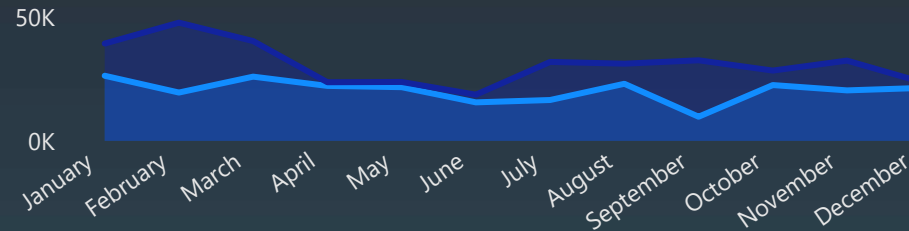


Sales by Segment

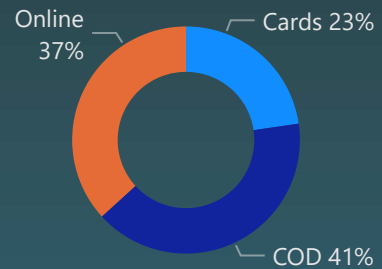


Sales by Month

Year ● 2019 ● 2020

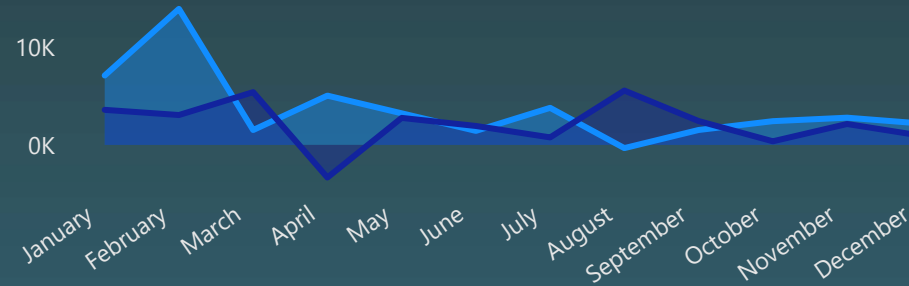


Sales by payment mode



profit by Month

Year ● 2019 ● 2020



Sales by Category

Office Supplies

Technology

Furniture

0.0M

0.2M

Sales by subk-category

Phones

Binders

Chairs

Tables

0K

50K