



PIZZA SALES REPORT

Total Revenue

817.86K



Avg Order Value

38.31



Total Pizza Sold

50K



Total Orders

21K

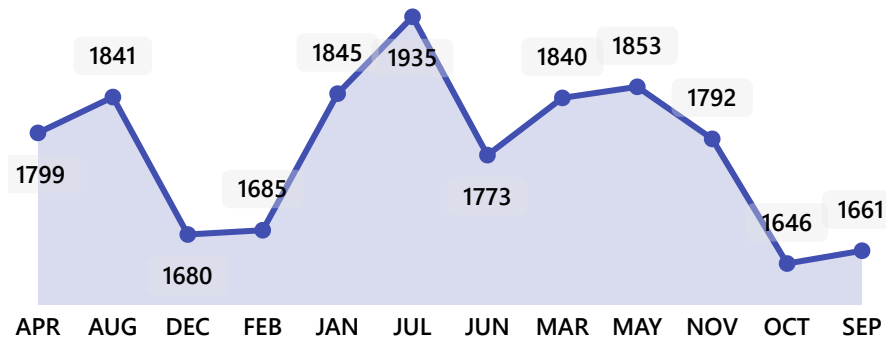


Avg Pizza Per Order

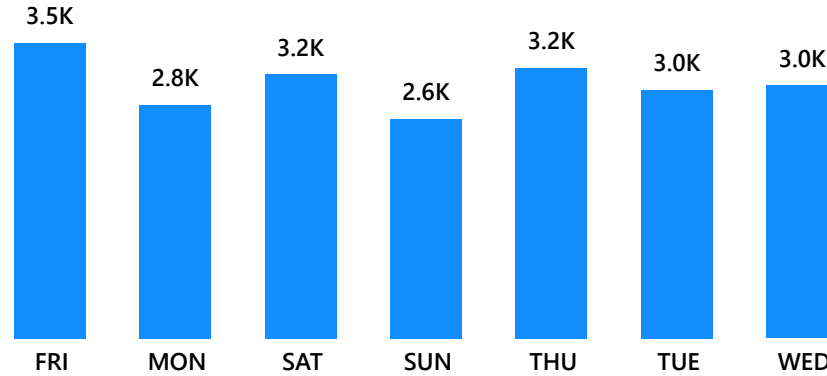
2.32



Monthly Trend for Total Orders



Daily Trend for Total Orders



Pizza Category

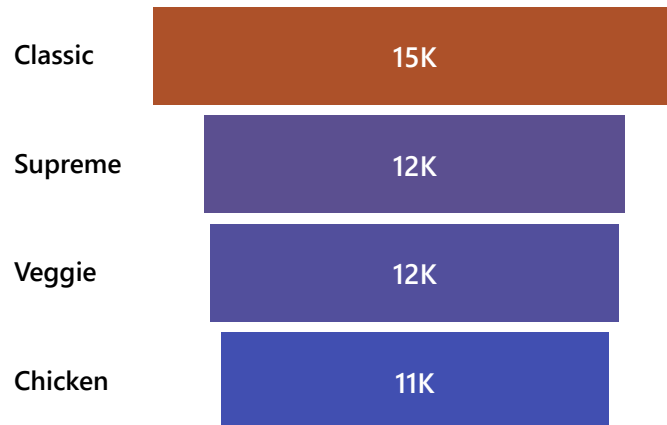
All

1/1/2015

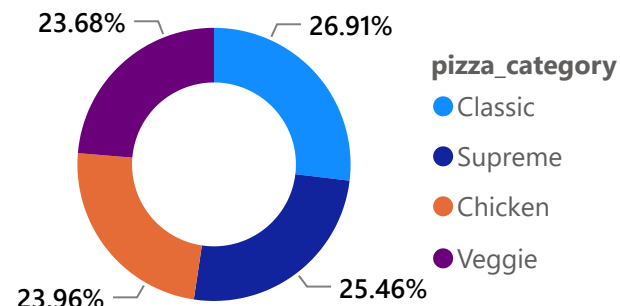
12/31/2015

BUSIEST DAYS & TIMES

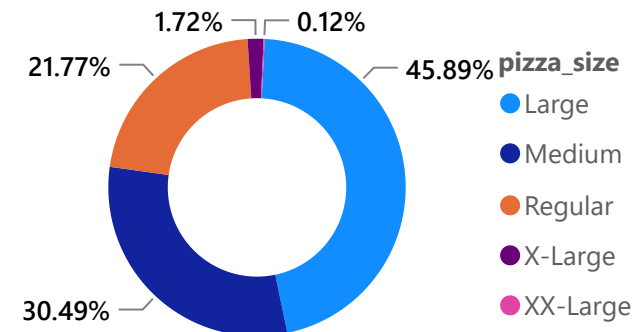
Total Pizza Sold by Pizza Category



% of Sales by Pizza Category



% of Sales by Pizza Size



DAYS

Order are **highest** on weekends, **Friday/Saturday** evening.

MONTHLY

There are **maximum** orders from month of **July** and **January**

[Home](#)[BestSeller](#)

PIZZA SALES REPORT

Total Revenue

137.84K



Avg Order Value

38.93



Total Pizza Sold

8K



Total Orders

4K




Avg Pizza Per Order

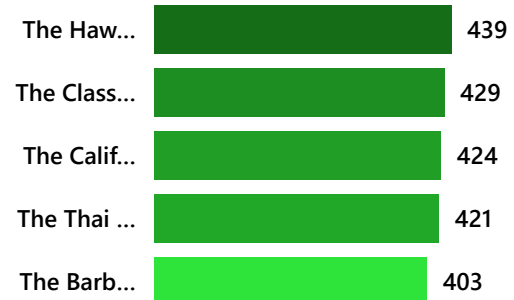
2.36



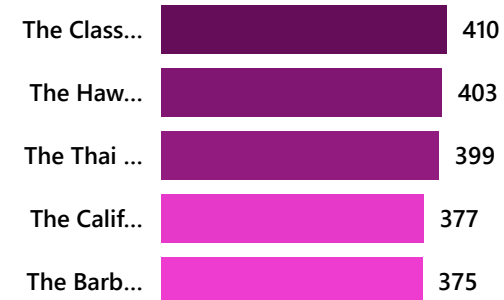
Top 5 Pizzas by Revenue



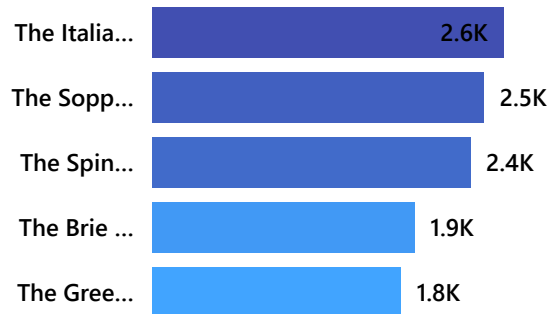
Top 5 Pizzas by Quantity



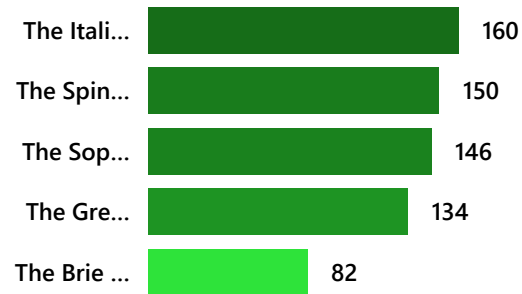
Top 5 Pizzas by Total Orders



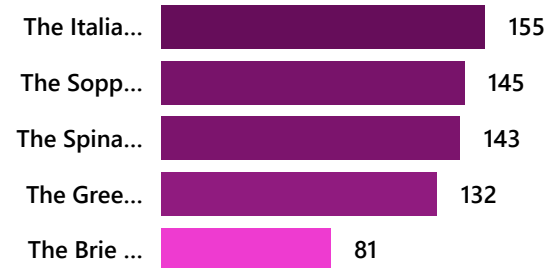
Bottom 5 Pizzas by Revenue



Bottom 5 Pizzas by Quantity



Bottom 5 Pizzas by Total Orders



Pizza Category

All

10/31/2015



12/31/2015



BEST SELLERS

REVENUE

The Thai Chicken Pizza
Contributes to maximum
Revenue

QUANTITY

The Classic Deluxe Pizza
Contributes
to maximum Total Quantities

TOTAL ORDERS

The Classic Deluxe Pizza