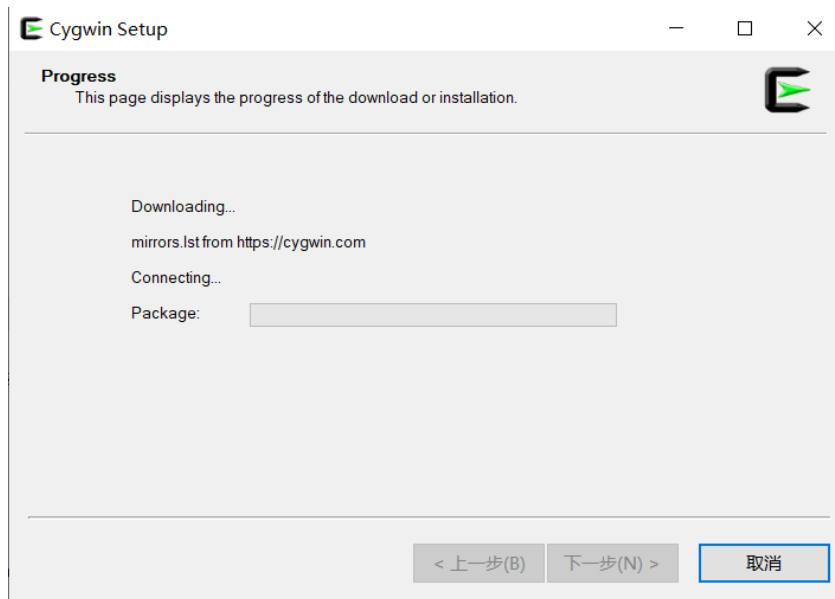
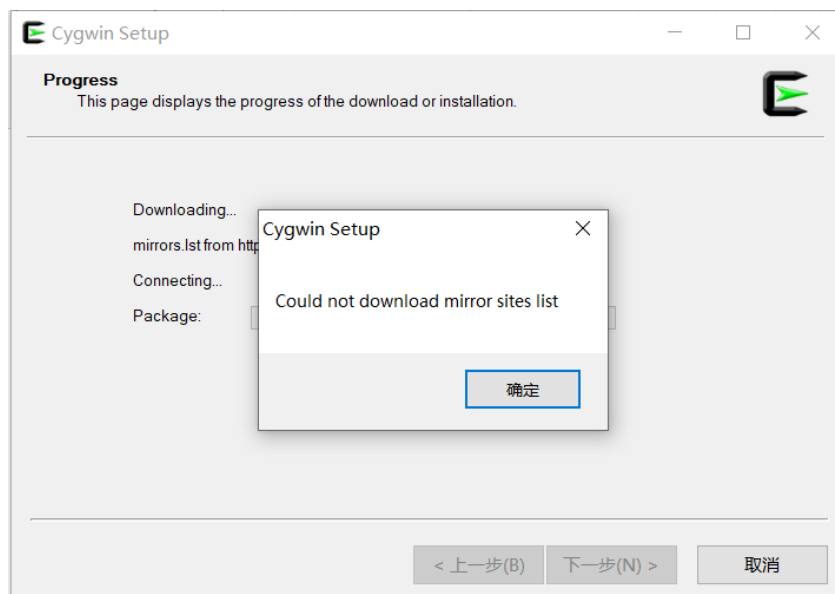


1. 到 <http://www.cygwin.com/> 下载安装文件 setup-x86_64.exe
2. 一路默认安装，到下面步骤



如果弹出下面提示：



点击确定，然后到官网查找镜像

← → ↻ 不安全 | www.cygwin.com

Cygwin

- Install Cygwin
- Update Cygwin
- Search Packages
- Licensing Terms

Cygwin/X

Community

- Reporting Problems
- Mailing Lists
- Newsgroups
- IRC channels
- Gold Stars
- Mirror Sites
- Donations

Documentation

- FAQ
- User's Guide

Cygwin

Get that [Linux](#) feeling - on Windows

This is the home of the Cygwin project

What...

...is it?

Cygwin is:

- a large collection of GNU and Open Source tools which provide functionality similar to [Linux distribution](#) on Windows.

填入镜像地址，点击 Add，然后下一步

Cygwin

Get that [Linux](#) feeling - on Windows

Mirror Sites

The following sites have generated a list of mirrors when selecting a mirror when using the installer.

Note: We automatically poll these sites and the list below reflects all of the mirrors currently available.

There is [more information](#) for users of the installer.

Mirror site list

- Africa:
 - South Africa: [ftp.is.co.za](ftp://ftp.is.co.za)(ftp)
- Asia:
 - China: mirrors.163.com(http), mirrors.neusoft.edu.cn(http), mirrors.ustc.edu.cn(http), mirrors.163.com(https), mirrors.neusoft.edu.cn(https), mirrors.ustc.edu.cn(https)

Cygwin Setup - Choose Download Site(s)

Choose A Download Site

Choose a site from this list, or add your own sites to the list

Available Download Sites:

<http://mirrors.neusoft.edu.cn>

User URL:

< 上一步(B) 下一步(N) > 取消

Cygwin Setup - Select Packages

Select Packages

Select packages to install

View

Full

Search

make

Clear

| Package | Current | New |
|------------------------------|---------|------|
| automake1.6 | | Skip |
| automake1.7 | | Skip |
| automake1.8 | | Skip |
| automake1.9 | | Skip |
| cmake | | Skip |
| cmake-debuginfo | | Skip |
| cmake-doc | | Skip |
| cmake-gui | | Skip |
| emacs-cmake | | Skip |
| extra-cmake-modules | | Skip |
| gcc-tools-epoch1-automake | | Skip |
| gcc-tools-epoch2-automake | | Skip |
| gccmakedep | | Skip |
| imake | | Skip |
| imake-debuginfo | | Skip |
| libWMaker-devel | | Skip |
| libWMaker1 | | Skip |
| libpagemaker-tools | | Skip |
| libpagemaker0.0-debuginfo | | Skip |
| libpagemaker0.0-devel | | Skip |
| libpagemaker0.0-doc | | Skip |
| libpagemaker0.0_0 | | Skip |
| make | 4.3-1 | Keep |
| make-debuginfo | | Skip |
| makedepend | | Skip |
| makedepend-debuginfo | | Skip |
| makepasswd | | Skip |
| makeself | | Skip |
| mingw64-i686-libpagemaker0.0 | | Skip |

添加 make

确认有下面几项

Select packages to install

View

Full

 Search

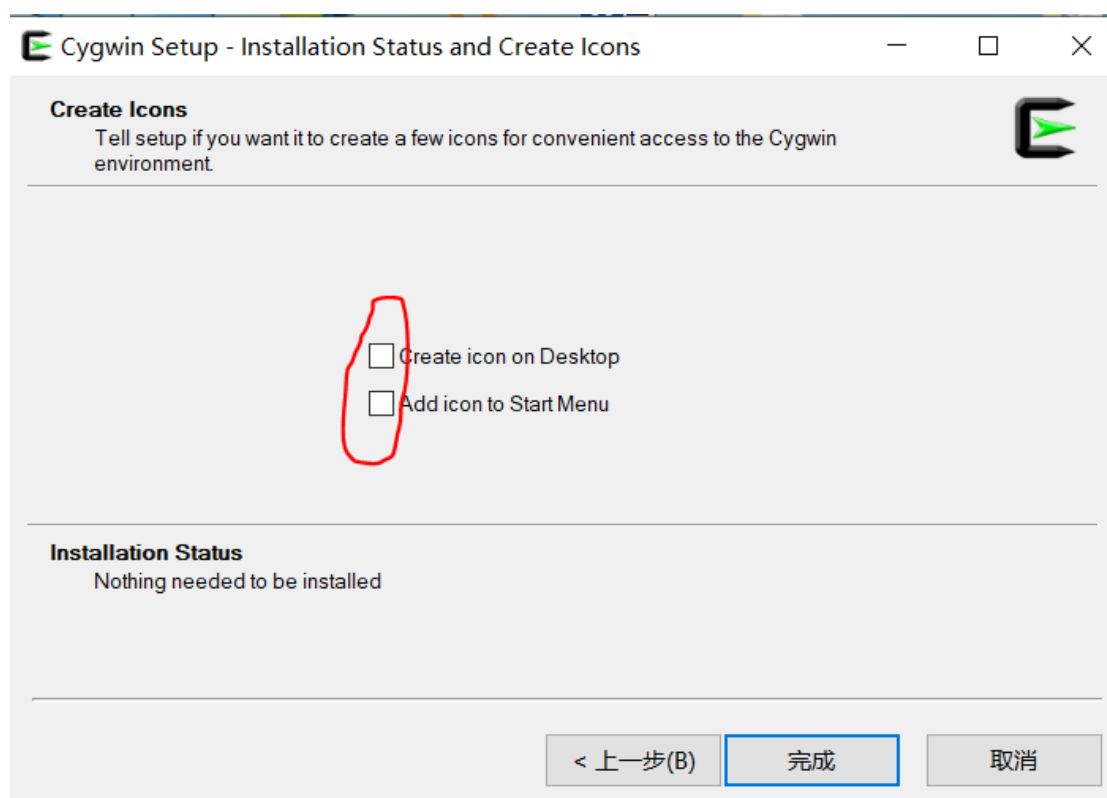
gcc

Clear

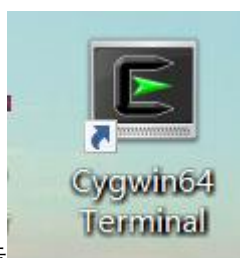
| Package | Current |
|------------------------|---------|
| colorgcc | |
| cygwin32-gcc-core | 6.4.0-1 |
| cygwin32-gcc-debuginfo | |
| cygwin32-gcc-fortran | |
| cygwin32-gcc-g++ | 6.4.0-1 |
| djgpp-gcc-ada | |
| djgpp-gcc-core | |
| djgpp-gcc-debuginfo | |
| djgpp-gcc-fortran | |
| djgpp-gcc-g++ | |
| djgpp-gcc-objc | |
| djgpp-gcc-objc++ | |
| gcc-core | 9.3.0-2 |
| gcc-debuginfo | |
| gcc-fortran | 9.3.0-2 |
| gcc-g++ | 9.3.0-2 |
| gcc-objc | |
| gcc-objc++ | |

一直下一步到完成

勾选 2 项



3. 开始编译



双击，定位到源码目录，make